

Bank Loan Report | Summary



Summary

Overview

Details

State

All

Grade

All

Purpose

All

Total Loan Applications

38.6K

MTD

4.3K

MoM

0.1

Total Funded Amount

\$435.8M

MTD

\$54.0M

MoM

13.0%

Total Amount Recieved

\$473.1M

MTD

\$58.1M

MoM

15.8%

Avg IntrestIntrest Rtae

12.05%

MTD

12.4%

MoM

3.5%

AVG DTI

13.3%

MTD

13.7%

MoM

2.7%

Good Loan Issued



Good Loan Applications

33K

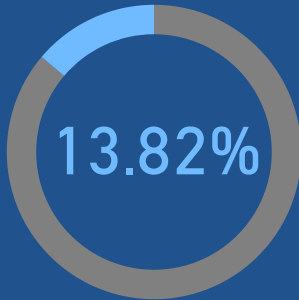
Good Loan Funded Amount

\$370.2M

Good Loan Recieved Aamount

\$435.8M

Bad Loan Issued



Bad Loan Applications

5K

Bad Loan Funded Amount

\$65.5M

Bad Loan Recieved Aamount

\$37.3M

Loan Status

loan_status	Total Loan Applications	Total Funded Amount	Total Amount Recieved	MTD Funded Amount	MTD Total Amount Recieved	Avg Intrest Rate	Avg DTI
Charged Off	5333	\$6,55,32,225	\$3,72,84,763	\$87,32,775	\$53,24,211	13.88%	14.00%
Current	1098	\$1,88,66,500	\$2,41,99,914	\$39,46,625	\$49,34,318	15.10%	14.72%
Fully Paid	32145	\$35,13,58,350	\$41,15,86,256	\$4,13,02,025	\$4,78,15,851	11.64%	13.17%
Grand Total	38576	\$43,57,57,075	\$47,30,70,933	\$5,39,81,425	\$5,80,74,380	12.05%	13.33%

Bank Loan Report | Overview



Summary

Overview

Details

Select Measure

Total Funded Amount

State

All

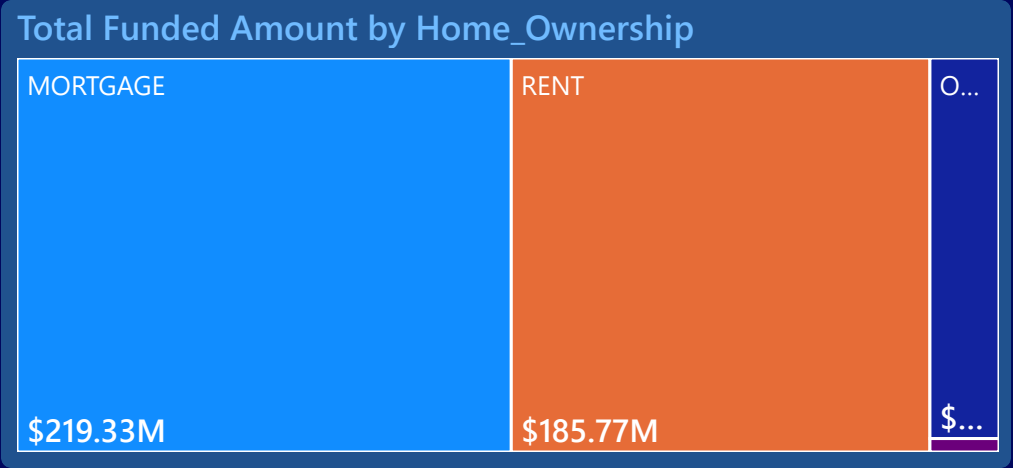
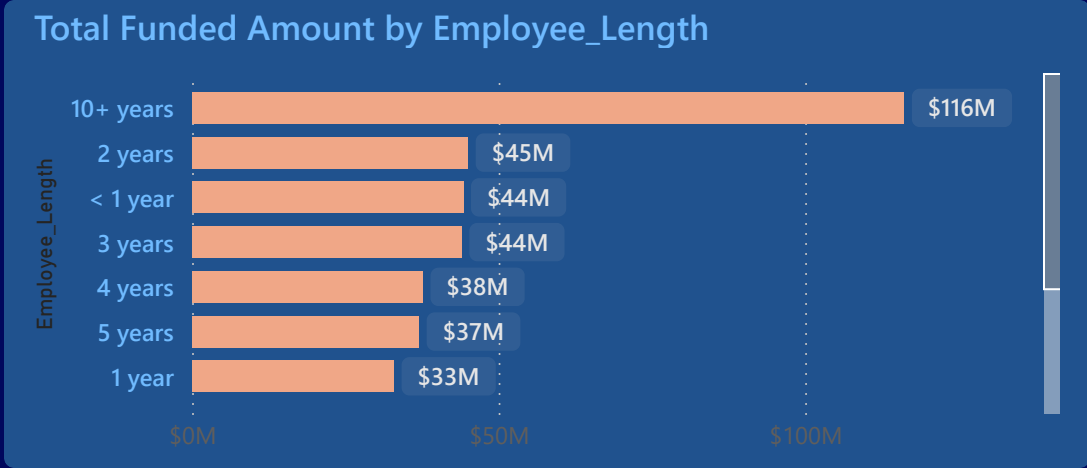
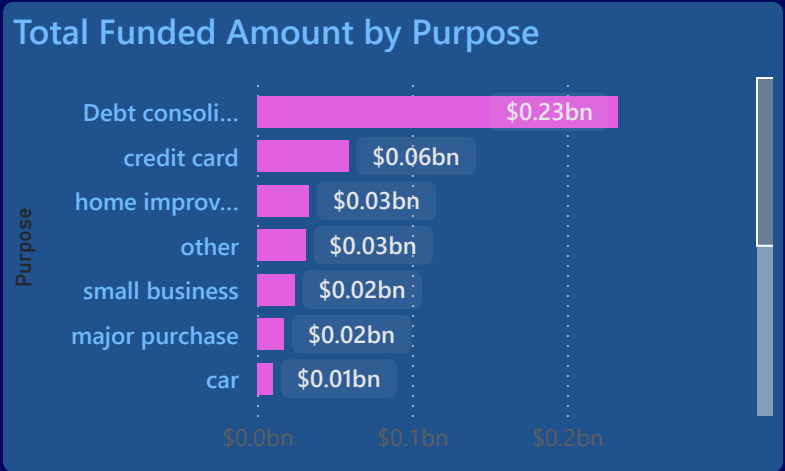
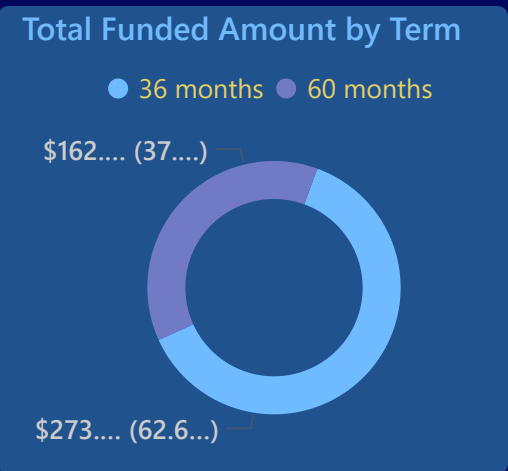
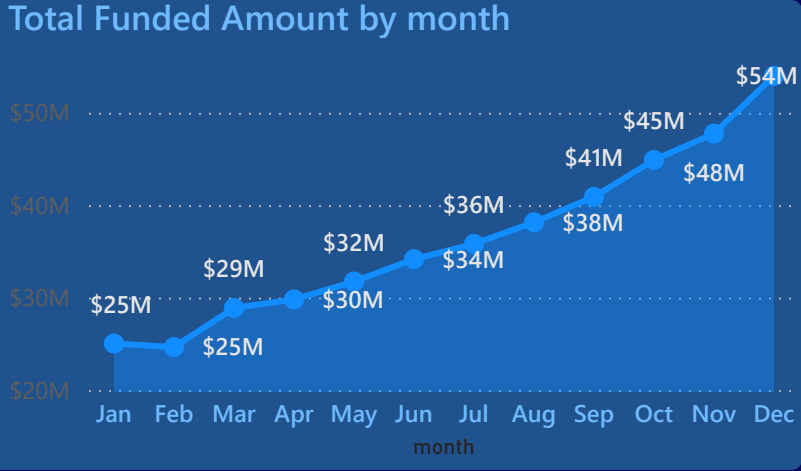
Grade

All

Good vs Bad Loan

All

Total Loan Applications	Total Funded Amount	Total Amount Recieved	Avg IntrestIntrest Rtae	AVG DTI
38.6K	\$435.8M	\$473.1M	12.05%	13.3%
MTD	MTD	MTD	MTD	MTD
4.3K	\$54.0M	\$58.1M	12.4%	13.7%
MoM	MoM	MoM	MoM	MoM
0.1	13.0%	15.8%	3.5%	2.7%



Bank Loan Report | Details



Summary

Overview

Details

State

AL

Grade

All

Good vs Bad Loan

All

Total Loan Applications

432

MTD MoM

0.1K 0.3

MTD

MoM

A dark blue rectangular box with white text. At the top, it says 'Total Funded Amount'. In the center, it displays '\$4.9M' in a large font. Below this, there are two columns. The left column has 'MTD' in yellow text and '\$0.7M' in white text below it. The right column has 'MoM' in pink text and '12.1%' in white text below it.

Total Funded Amount	
\$4.9M	
MTD	MoM
\$0.7M	12.1%

MTD

12.1%

Total Amount Recieved

\$5.5M

MTD	MoM
\$0.8M	21.1%

MTD

MoM

Avg Interest Rate

11.86%

MTD **MoM**

12.1% **3.9%**

MTD

MoM

Category	Avg DTI
MTD	14.1%
MoM	3.3%

MTD

MTD

14.1%

MoM

3.3%

Mortgage Lending Data									
ID	Purpose	Home_Ownership	Grade	Sub_Grade	Issue_date	Funded Amount	Intrest_Rate	Installment	Amount Recieved
674448	Debt consolidation	MORTGAGE	G	G2	11 February 2021	\$35,000	0.20	936.66	\$56,199
819515	Debt consolidation	MORTGAGE	F	F4	11 July 2021	\$33,600	0.21	915.82	\$53,012
1035283	Debt consolidation	MORTGAGE	E	E3	11 December 2021	\$35,000	0.19	916.03	\$48,565
807257	credit card	MORTGAGE	D	D5	11 July 2021	\$35,000	0.17	797.46	\$46,175
749748	Debt consolidation	MORTGAGE	C	C5	11 May 2021	\$35,000	0.15	1,217.24	\$43,820
996680	Debt consolidation	RENT	F	F3	11 November 2021	\$32,000	0.22	877.82	\$43,299
995648	home improvement	MORTGAGE	B	B5	11 November 2021	\$35,000	0.13	790.82	\$42,688
987047	Debt consolidation	MORTGAGE	B	B4	11 November 2021	\$35,000	0.12	786.01	\$42,428
966657	Debt consolidation	MORTGAGE	C	C2	11 October 2021	\$30,750	0.14	719.82	\$42,161
877916	other	MORTGAGE	B	B3	11 September 2021	\$35,000	0.11	1,145.69	\$40,879
724388	small business	MORTGAGE	D	D2	11 April 2021	\$28,000	0.15	664.80	\$39,888
723934	Debt consolidation	RENT	B	B3	11 April 2021	\$35,000	0.10	1,135.45	\$39,119
972994	Debt consolidation	MORTGAGE	E	E1	11 October 2021	\$28,000	0.19	720.81	\$37,963
1007810	Debt consolidation	MORTGAGE	C	C3	11 November 2021	\$27,575	0.15	650.96	\$35,798
1053289	Debt consolidation	MORTGAGE	E	E2	11 December 2021	\$25,975	0.19	674.24	\$35,703
829823	home improvement	MORTGAGE	B	B1	11 August 2021	\$30,000	0.10	967.88	\$34,843
553094	Debt consolidation	MORTGAGE	C	C1	10 August 2021	\$25,000	0.13	571.78	\$34,306
968807	Debt consolidation	MORTGAGE	C	C2	11 October 2021	\$25,000	0.14	585.22	\$34,155