

1

Query 1 | city | country | country/language

Limit to 1000 rows

```
1 • SELECT * FROM world.city;
```

Result Grid | Filter Rows: | Edit: | Export/Import: | Wrap Cell Content: | Fetch rows:

	ID	Name	CountryCode	District	Population
▶	1	Kabul	AFG	Kabul	1780000
	2	Qandahar	AFG	Qandahar	237500
	3	Herat	AFG	Herat	186800
	4	Mazar-e-Sharif	AFG	Balkh	127800
	5	Amsterdam	NLD	Noord-Holland	731200
	6	Rotterdam	NLD	Zuid-Holland	593321
	7	Haag	NLD	Zuid-Holland	440900
	8	Utrecht	NLD	Utrecht	234323
	9	Eindhoven	NLD	Noord-Brabant	201843
	10	Tilburg	NLD	Noord-Brabant	193238
	11	Groningen	NLD	Groningen	172701
	12	Breda	NLD	Noord-Brabant	160398
	13	Apeldoorn	NLD	Gelderland	153491
	14	Nijmegen	NLD	Gelderland	152463
	15	Enschede	NLD	Overijssel	149544
	16	Haarlem	NLD	Noord-Holland	148772
	17	Almere	NLD	Flevoland	142465
	18	Arnhem	NLD	Gelderland	138020
	19	Zaanstad	NLD	Noord-Holland	135621
	20	's-Hertogenb...	NLD	Noord-Brabant	129170
	21	Amersfoort	NLD	Utrecht	126270
	22	Maastricht	NLD	Limburg	122087
	23	Dordrecht	NLD	Zuid-Holland	119811
	24	Leiden	NLD	Zuid-Holland	117196

city 8 x

Apply Revert

Result Grid

Form Editor

Field Types

Query Stats

Execution Plan











2

Query 1






city

country

countrylanguage




Limit to 1000 rows




1 •


SELECT Name, District FROM world.city;


Result Grid



Filter Rows:

Export: 

Wrap Cell Content: 

Fetch rows: 

	Name	District
▶	Kabul	Kabol
	Qandahar	Qandahar
	Herat	Herat
	Mazar-e-Sharif	Balkh
	Amsterdam	Noord-Holland
	Rotterdam	Zuid-Holland
	Haag	Zuid-Holland
	Utrecht	Utrecht
	Eindhoven	Noord-Brabant
	Tilburg	Noord-Brabant
	Groningen	Groningen
	Breda	Noord-Brabant
	Apeldoorn	Gelderland
	Nijmegen	Gelderland
	Enschede	Overijssel
	Haarlem	Noord-Holland
	Almere	Flevoland
	Arnhem	Gelderland
	Zaanstad	Noord-Holland
	's-Hertogenb...	Noord-Brabant
	Amersfoort	Utrecht
	Maastricht	Limburg
	Dordrecht	Zuid-Holland
	Leiden	Zuid-Holland

city 7

Read Only

3

Query 1

city

country

countrylanguage

Limit to 1000 rows

1

•

SELECT Name, CountryCode FROM world.city where CountryCode = 'THA';

Result Grid

Filter Rows:

Export:

Wrap Cell Content:

	Name	CountryCode
▶	Bangkok	THA
	Nonthaburi	THA
	Nakhon Ratchasima	THA
	Chiang Mai	THA
	Udon Thani	THA
	Hat Yai	THA
	Khon Kaen	THA
	Pak Kret	THA
	Nakhon Sawan	THA
	Ubon Ratchathani	THA
	Songkhla	THA
	Nakhon Pathom	THA

Result Grid

Form Editor

Field Types

Query Stats

Execution Plan

city 18

×

Read Only

4

Query 1

citycountrycountrylanguage

Limit to 1000 rows

1 • `SELECT Name, Population FROM world.city where Population > 1000000;`

Result Grid

Filter Rows:

Export:

Wrap Cell Content:

	Name	Population
▶	Kabul	1780000
	Alger	2168000
	Luanda	2022000
	Buenos Aires	2982146
	La Matanza	1266461
	Córdoba	1157507
	Yerevan	1248700
	Sydney	3276207
	Melbourne	2865329
	Brisbane	1291117
	Perth	1096829
	Baku	1787800
	Dhaka	3612850
	Chittagong	1392860
	São Paulo	9968485
	Rio de Janeiro	5598953
	Salvador	2302832
	Belo Horizonte	2139125
	Fortaleza	2097757
	Brasília	1969868
	Curitiba	1584232
	Recife	1378087
	Porto Alegre	1314032
	Manaus	1755049

Result Grid

Form Editor

Field Types

Query Stats

Execution Plan

city 30

Read Only

5

Query 1

citycountrycountrylanguage

Limit to 1000 rows

1 •

SELECT Name, CountryCode, Population FROM world.city where CountryCode = 'BEL' and Population > 2000000;

Result Grid

Filter Rows:

Export:

Wrap Cell Content:

Name	CountryCode	Population
------	-------------	------------

city 29 ×

Read Only

6

Query 1 city country countrylanguage

Limit to 1000 rows

1 • SELECT Name, Continent FROM world.country ;

Result Grid

Filter Rows:

Export:

Wrap Cell Content:

	Name	Continent
▶	Aruba	North America
	Afghanistan	Asia
	Angola	Africa
	Anguilla	North America
	Albania	Europe
	Andorra	Europe
	Netherlands Antilles	North America
	United Arab Emirates	Asia
	Argentina	South America
	Armenia	Asia
	American Samoa	Oceania
	Antarctica	Antarctica
	French Southern ter...	Antarctica
	Antigua and Barbuda	North America
	Australia	Oceania
	Austria	Europe
	Azerbaijan	Asia
	Burundi	Africa
	Belgium	Europe
	Benin	Africa
	Burkina Faso	Africa
	Bangladesh	Asia
	Bulgaria	Europe
	Bahrain	Asia

Result Grid

Form Editor

Field Types

Query Stats


Execution Plan

country 6

Read Only

7




Query 1 city country countrylanguage



 Limit to 1000 rows

1 • `SELECT * FROM world.country where Continent = 'Asia';`

Result Grid

Filter Rows:

Edit:   

Export/Import:  

Wrap Cell Content: ☐

	Code	Name	Continent	Region	SurfaceArea	IndepYear	Population	LifeExpectancy	GNP	GNPOld	LocalNam
▶	AFG	Afghanistan	Asia	Southern and Central Asia	652090.00	1919	22720000	45.9	5976.00	NULL	Afganistan
	ARE	United Arab Emirates	Asia	Middle East	83600.00	1971	2441000	74.1	37966.00	36846.00	Al-Imarat
	ARM	Armenia	Asia	Middle East	29800.00	1991	3520000	66.4	1813.00	1627.00	Hajastan
	AZE	Azerbaijan	Asia	Middle East	86600.00	1991	7734000	62.9	4127.00	4100.00	Azərbaycan
	BGD	Bangladesh	Asia	Southern and Central Asia	143998.00	1971	129155000	60.2	32852.00	31966.00	Bangladesh
	BHR	Bahrain	Asia	Middle East	694.00	1971	617000	73.0	6366.00	6097.00	Al-Bahrayn
	BRN	Brunei	Asia	Southeast Asia	5765.00	1984	328000	73.6	11705.00	12460.00	Brunei Darussalam
	BTN	Bhutan	Asia	Southern and Central Asia	47000.00	1910	2124000	52.4	372.00	383.00	Druk-Yul
	CHN	China	Asia	Eastern Asia	9572900.00	-1523	1277558000	71.4	982268.00	917719.00	Zhongguo
	CYP	Cyprus	Asia	Middle East	9251.00	1960	754700	76.7	9333.00	8246.00	Kýpros/Kıbrıs
	GEO	Georgia	Asia	Middle East	69700.00	1991	4968000	64.5	6064.00	5924.00	Sakartvelo
	HKG	Hong Kong	Asia	Eastern Asia	1075.00	NULL	6782000	79.5	166448.00	173610.00	Xianggang
	IDN	Indonesia	Asia	Southeast Asia	1904569.00	1945	212107000	68.0	84982.00	215002.00	Indonesia
	IND	India	Asia	Southern and Central Asia	3287263.00	1947	1013662000	62.5	447114.00	430572.00	Bharat/India
	IRN	Iran	Asia	Southern and Central Asia	1648195.00	1906	67702000	69.7	195746.00	160151.00	Iran
	IRQ	Iraq	Asia	Middle East	438317.00	1932	23115000	66.5	11500.00	NULL	Al-'Iraq
	ISR	Israel	Asia	Middle East	21056.00	1948	6217000	78.6	97477.00	98577.00	Yisra'el/Israel
	JOR	Jordan	Asia	Middle East	88946.00	1946	5083000	77.4	7526.00	7051.00	Al-Urdunn
	JPN	Japan	Asia	Eastern Asia	377829.00	-660	126714000	80.7	3787042.00	4192638.00	Nihon/Nippon
	KAZ	Kazakistan	Asia	Southern and Central Asia	2724900.00	1991	16223000	63.2	24375.00	23383.00	Qazaqstan
	KGZ	Kyrgyzstan	Asia	Southern and Central Asia	199900.00	1991	4699000	63.4	1626.00	1767.00	Kyrgyzstan
	KHM	Cambodia	Asia	Southeast Asia	181035.00	1953	11168000	56.5	5121.00	5670.00	Kâmpuché
	KOR	South Korea	Asia	Eastern Asia	99434.00	1948	46844000	74.4	320749.00	442544.00	Taehan M

Result Grid

Form Editor

Field Types

Query Stats

Execution Plan

country 8 Apply Revert

8

Query 1

citycountrycountrylanguage

Limit to 1000 rows

1 • SELECT Name, Region, Population FROM world.country where Region = 'Southeast Asia' and Population > 50000000;

Result Grid

Filter Rows:

Export:

Wrap Cell Content:

	Name	Region	Population
▶	Indonesia	Southeast Asia	212107000
	Philippines	Southeast Asia	75967000
	Thailand	Southeast Asia	61399000
	Vietnam	Southeast Asia	79832000

Result Grid

Form Editor

Field Types

Query Stats

Execution Plan

country 10 × Read Only

9

Query 1 city **country** countrylanguage

Limit to 1000 rows

1 • `SELECT Name, LifeExpectancy FROM world.country where LifeExpectancy > 80;`

Result Grid Filter Rows: Export: Wrap Cell Content:

	Name	LifeExpectancy
▶	Andorra	83.5
	Japan	80.7
	Macao	81.6
	Singapore	80.1
	San Marino	81.1

Result Grid

Form Editor

Field Types

Query Stats

Execution Plan

country 11 ×

Read Only

10

Query 1 city country countrylanguage

Limit to 1000 rows

1 • `SELECT Name, IndepYear FROM world.country where IndepYear is null;`

Result Grid Filter Rows: Export: Wrap Cell Content:

	Name	IndepYear
▶	Aruba	NULL
	Anguilla	NULL
	Netherlands Antilles	NULL
	American Samoa	NULL
	Antarctica	NULL
	French Southern territories	NULL
	Bermuda	NULL
	Bouvet Island	NULL
	Cocos (Keeling) Islands	NULL
	Cook Islands	NULL
	Christmas Island	NULL
	Cayman Islands	NULL
	Western Sahara	NULL
	Falkland Islands	NULL
	Faroe Islands	NULL
	Gibraltar	NULL
	Guadeloupe	NULL
	Greenland	NULL
	French Guiana	NULL
	Guam	NULL
	Hong Kong	NULL
	Heard Island and McDonal...	NULL
	British Indian Ocean Territ...	NULL
	Macao	NULL

Result Grid

Form Editor

Field Types

Query Stats

Execution Plan

country 4

Read Only

11

Query 1

city

country

countrylanguage

Limit to 1000 rows

1

•

SELECT Name, GNP, GNPOld FROM world.country where GNP > GNPOld;

Result Grid

Filter Rows:

Export:

Wrap Cell Content:

	Name	GNP	GNPOld
▶	Aruba	828.00	793.00
	Albania	3205.00	2500.00
	United Arab Emirates	37966.00	36846.00
	Argentina	340238.00	323310.00
	Armenia	1813.00	1627.00
	Antigua and Barbuda	612.00	584.00
	Austria	211860.00	206025.00
	Azerbaijan	4127.00	4100.00
	Belgium	249704.00	243948.00
	Benin	2357.00	2141.00
	Burkina Faso	2425.00	2201.00
	Bangladesh	32852.00	31966.00
	Bulgaria	12178.00	10169.00
	Bahrain	6366.00	6097.00
	Bahamas	3527.00	3347.00
	Belize	630.00	616.00
	Bermuda	2328.00	2190.00
	Bolivia	8571.00	7967.00
	Barbados	2223.00	2186.00
	Central African Rep...	1054.00	993.00
	Switzerland	264478.00	256092.00
	China	982268.00	917719.00
	Côte d'Ivoire	11345.00	10285.00
	Cameroon	9174.00	8596.00

country 12

×

Read Only

Result Grid

Form Editor


Field Types

Query Stats








Execution Plan

12

Query 1 city country countrylanguage x

 Limit to 1000 rows

1 • `SELECT CountryCode, Language FROM world.countrylanguage where CountryCode = 'USA';`

Result Grid  Filter Rows: Edit:    Export/Import:   Wrap Cell Content: 

	CountryCode	Language
▶	USA	Chinese
	USA	English
	USA	French
	USA	German
	USA	Italian
	USA	Japanese
	USA	Korean
	USA	Polish
	USA	Portuguese
	USA	Spanish
	USA	Tagalog
	USA	Vietnamese
•	NULL	NULL

Result Grid

Form Editor

Field Types
















Query Stats

Execution Plan




countrylanguage 2 x Apply Revert

13

Query 1 city country countrylanguage x

          Limit to 1000 rows     

1 • `SELECT Language, IsOfficial FROM world.countrylanguage where IsOfficial = 'T';`

Result Grid  Filter Rows: Export:  Wrap Cell Content: 

	Language	IsOfficial
▶	Dutch	T
	Dari	T
	Pashto	T
	English	T
	Albaniana	T
	Catalan	T
	Dutch	T
	Papiamento	T
	Arabic	T
	Spanish	T
	Armenian	T
	English	T
	Samoan	T
	English	T
	English	T
	German	T
	Azerbaijani	T
	French	T
	Kirundi	T
	Dutch	T
	French	T
	German	T
	Bengali	T
	Rumaniana	T

countrylanguage 4 x


Result Grid

Form Editor

Field Types

Query Stats

Execution Plan

 Read Only

14

Query 1

city

country

countrylanguage x

Limit to 1000 rows

1

•

SELECT Language, Percentage FROM world.countrylanguage where Percentage > 50;

Result Grid

Filter Rows:

Export:

Wrap Cell Content:

	Language	Percentage
▶	Papiamento	76.7
	Pashto	52.4
	Albaniana	97.9
	Papiamento	86.2
	Spanish	96.8
	Armenian	93.4
	Samoan	90.6
	Creole English	95.7
	English	81.2
	German	92.0
	Azerbaijani	89.0
	Kirundi	98.1
	Dutch	59.2
	Mossi	50.2
	Bengali	97.7
	Bulgariana	83.2
	Arabic	67.7
	Creole English	89.7
	Serbo-Croatian	99.2
	Belorussian	65.6
	English	50.8
	English	100.0
	Spanish	87.7
	Portuguese	97.5

Result Grid

Form Editor

Field Types

Query Stats

Execution Plan

countrylanguage 6 x

Read Only

15

Query 1 city country countrylanguage x

Limit to 1000 rows

```
1 • SELECT Language, IsOfficial, Percentage FROM world.countrylanguage where IsOfficial = 'F' and Percentage > 30;
```

Result Grid Filter Rows: Export: Wrap Cell Content:

	Language	IsOfficial	Percentage
▶	Papiamentu	F	76.7
	Ovimbundu	F	37.2
	Spanish	F	44.6
	Creole English	F	95.7
	Fon	F	39.8
	Mossi	F	50.2
	Creole English	F	89.7
	Spanish	F	31.6
	Bajan	F	95.1
	Nepali	F	34.8
	Tswana	F	75.5
	Kongo	F	51.5
	Crioulo	F	100.0
	Afar	F	34.8
	Somali	F	43.9
	Creole English	F	100.0
	Tigre	F	31.7
	Oromo	F	31.0
	Hindi	F	43.7
	Trukese	F	41.6
	Fang	F	35.8
	Akan	F	52.4
	Ful	F	38.6
	Creole French	F	95.0

countrylanguage 7 x

Read Only

Result Grid

Form Editor

Field Types

Query Stats

Execution Plan