

# BANK LOAN REPORT | SUMMARY



Total Loan Applications

315

MTD

0.0K

MoM

0.0%

Total Funded Amount

\$2.2M

MTD

\$0.2M

MoM

-6.9%

Total Amount Received

\$2.2M

MTD

\$0.2M

MoM

-5.2%

Avg Interest Rate

11.7%

MTD

11.0%

MoM

-1.2%

Avg DTI

11.3%

MTD

11.7%

MoM

37.5%

Summary

Overview

Details

State

All

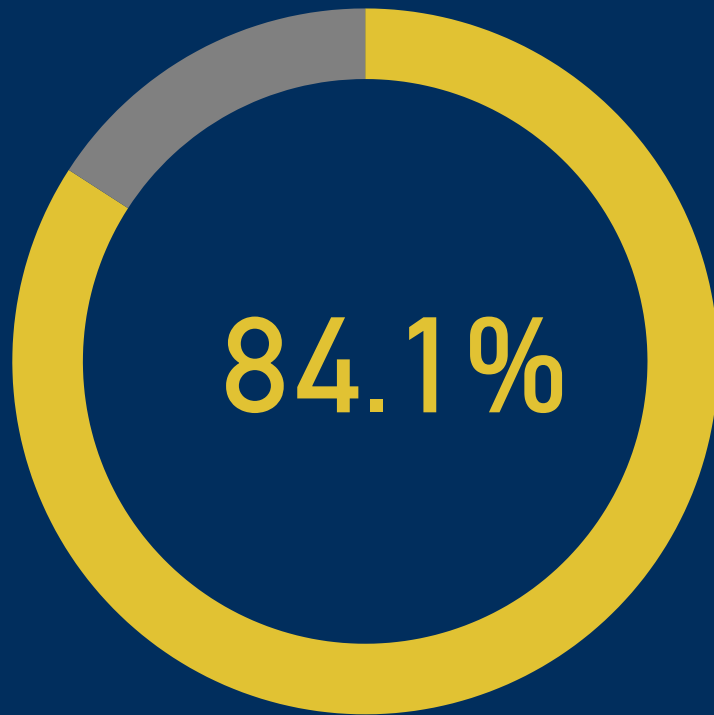
Grade

All

Purpose

educational

GOOD LOAN ISSUED



Good Loan Applications

265.0

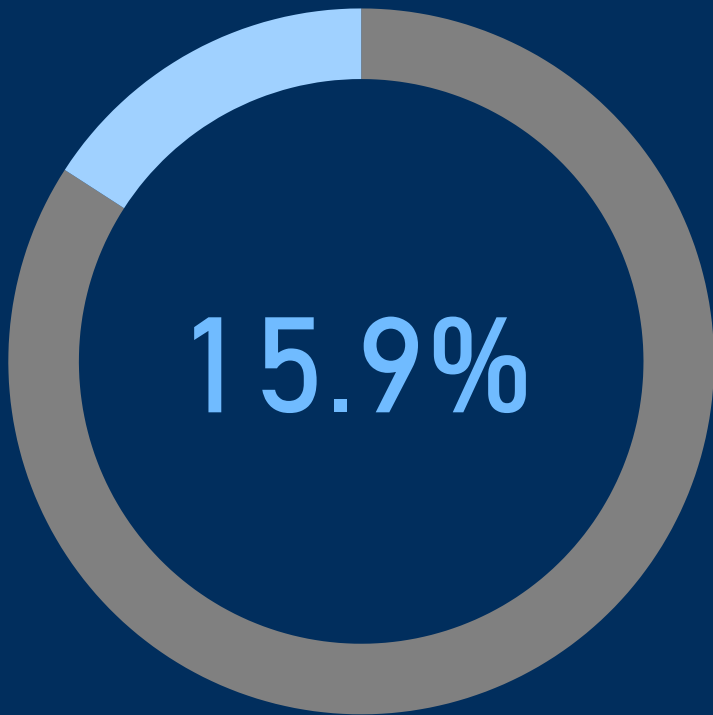
Good Loan Funded Amount

\$1.8M

Good Loan Received Amount

\$2.0M

BAD LOAN ISSUED



Bad Loan Applications

50.0

Bad Loan Funded Amount

\$405.4K

Bad Loan Received Amount

\$234.3K

## LOAN STATUS

Loan Status	Total Loan Application	Total Funded Amount	Total Amount Received	MTD Funded Amount	MTD Total Amount Received	Avg Interest Rate	Avg DTI
Fully Paid	265	\$1,756,300.0	\$2,014,100.0	\$162,250	\$180,349	11.44%	11.31%
Charged Off	50	\$405,350.0	\$234,280.0	\$6,000	\$3,710	12.77%	11.29%
Grand Total	315	\$2,161,650.0	\$2,248,380.0	\$168,250	\$184,059	11.65%	11.31%

# BANK LOAN REPORT | OVERVIEW



Summary

Overview

Details

Select Measure

Total Funded Amount

State

All

Grade

All

Good vs Bad Loan

All

Total Loan Applications

38.6K

MTD

4.3K

MoM

6.9%

Total Funded Amount

\$435.8M

MTD

\$54.0M

MoM

13.0%

Total Amount Received

\$473.1M

MTD

\$58.1M

MoM

15.8%

Avg Interest Rate

12.0%

MTD

12.4%

MoM

3.5%

Avg DTI

13.3%

MTD

13.7%

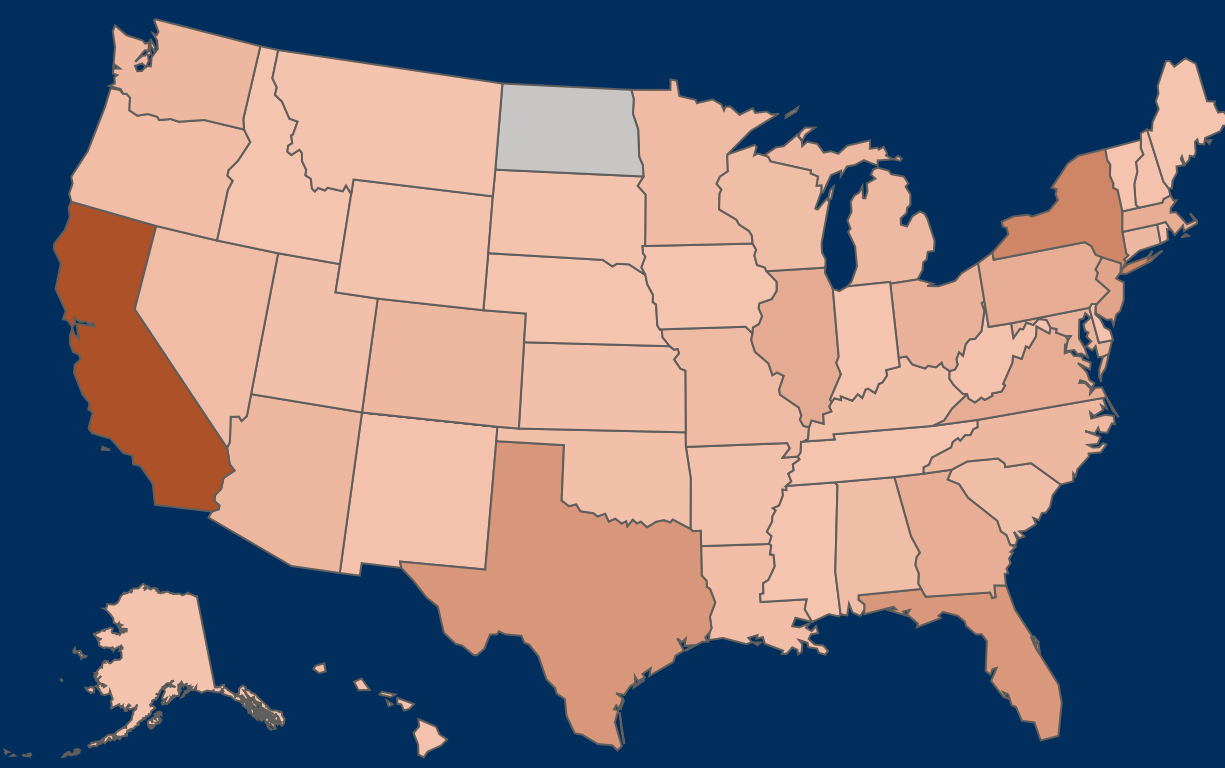
MoM

2.7%

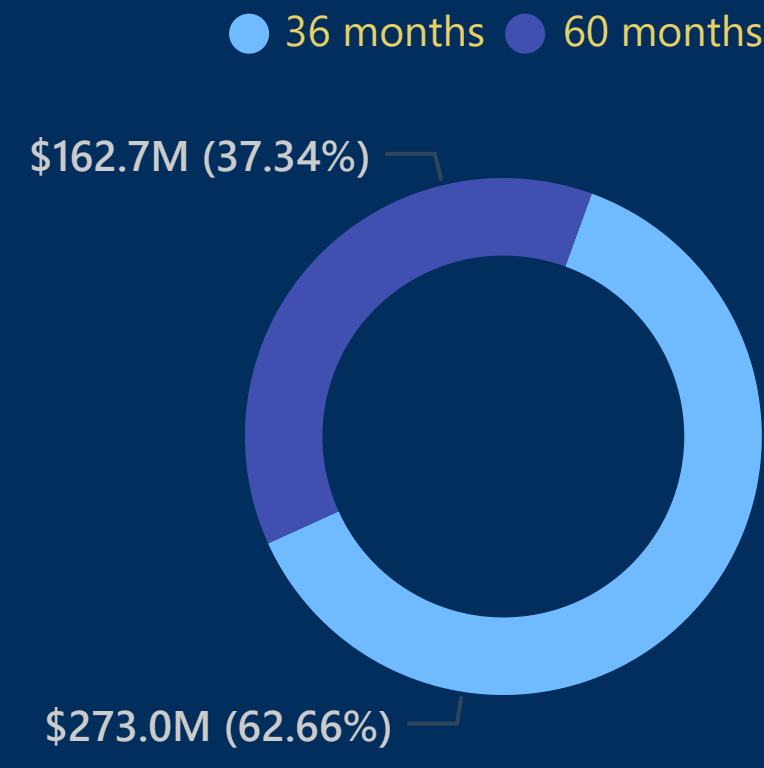
Total Funded Amount by Month



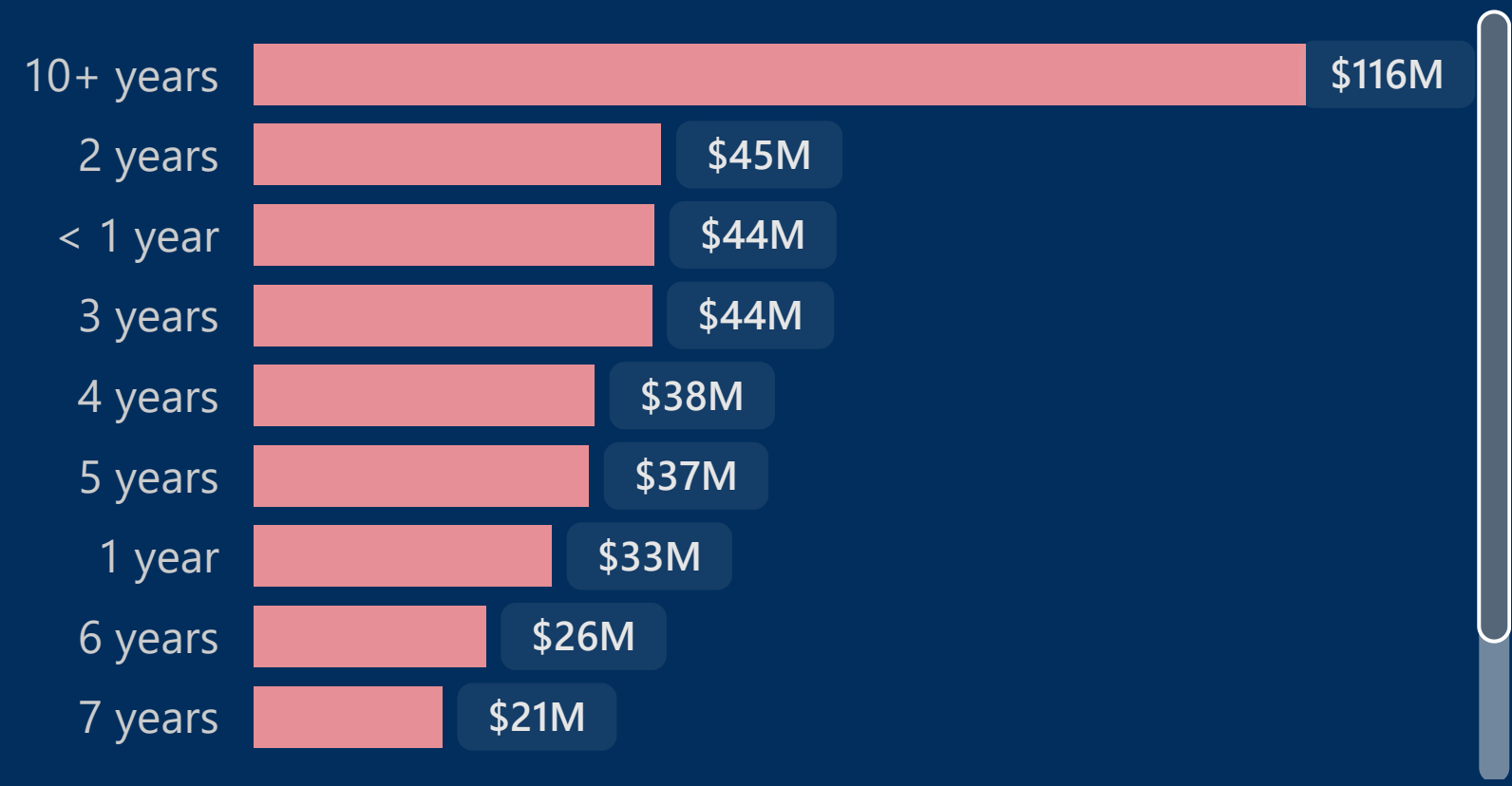
Total Funded Amount by State



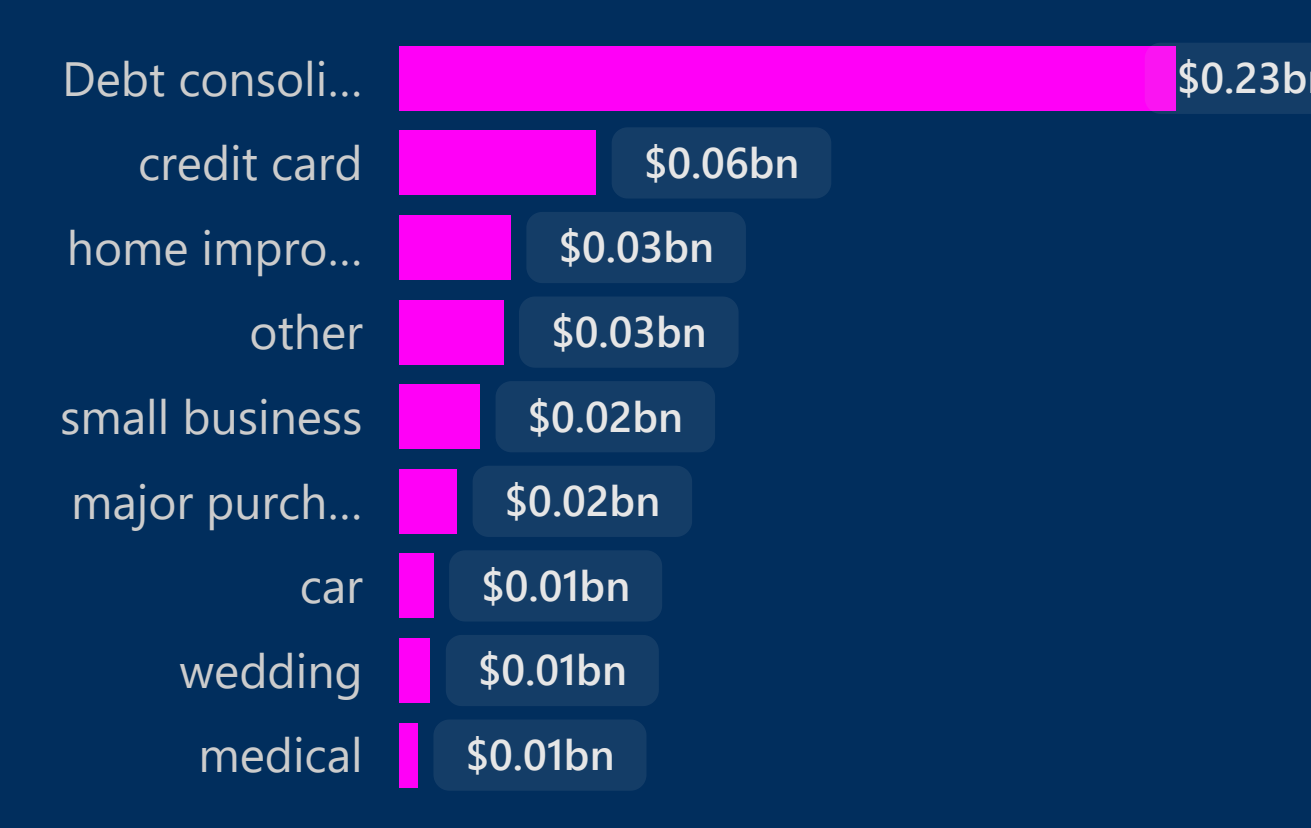
Total Funded Amount by Term



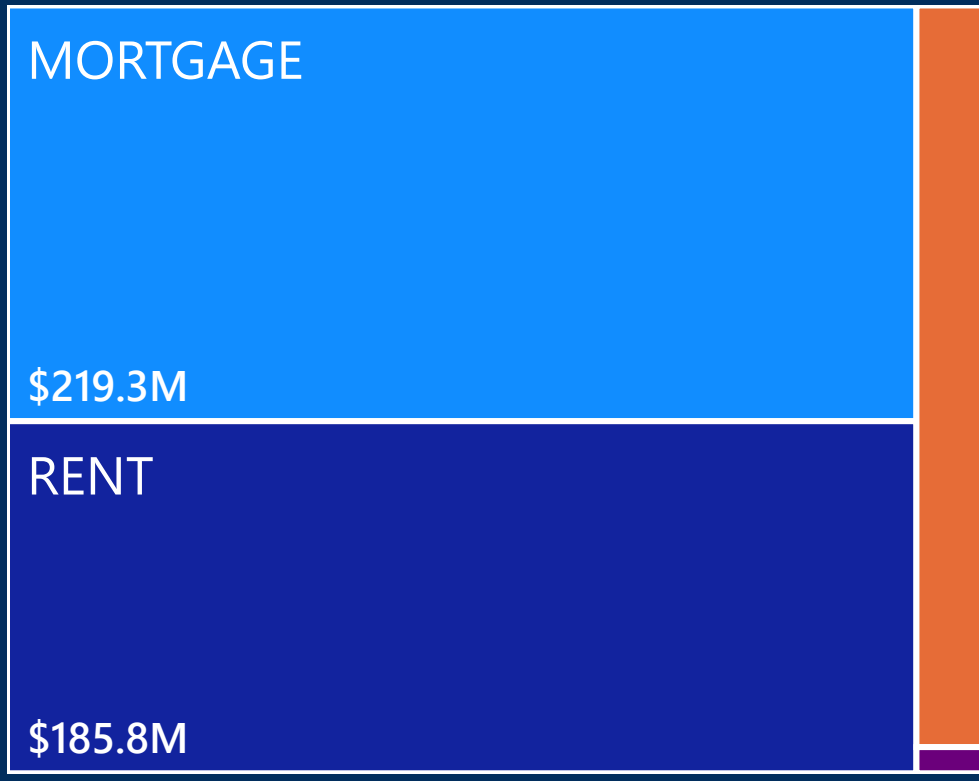
Total Funded Amount by Employee Length



Total Funded Amount by Purpose



Total Funded Amount by Home Ownership



# BANK LOAN REPORT | DETAILS



Total Loan Applications

38.6K

MTD

4.3K

MoM

6.9%

Total Funded Amount

\$435.8M

MTD

\$54.0M

MoM

13.0%

Total Amount Received

\$473.1M

MTD

\$58.1M

MoM

15.8%

Avg Interest Rate

12.0%

MTD

12.4%

MoM

3.5%

Avg DTI

13.3%

MTD

13.7%

MoM

2.7%

Summary

Overview

Details

State

All



Grade

All



Good vs Bad Loan

All



id	Purpose	Home Ownership	Grade	Sub Grade	Issue Date	Funded Amount	Int Rate	Installment	Amount Received
802401	Debt consolidation	RENT	F	F1	Sunday, July 11, 2021	\$35,000.0	0.20	1,305.19	\$23,396.0
737345	Debt consolidation	OWN	G	G1	Sunday, April 11, 2021	\$35,000.0	0.20	1,302.69	\$6,457.0
741236	Debt consolidation	MORTGAGE	E	E5	Tuesday, May 11, 2021	\$35,000.0	0.20	1,295.21	\$39,727.0
810107	Debt consolidation	RENT	E	E4	Sunday, July 11, 2021	\$35,000.0	0.19	1,288.10	\$27,049.0
872736	Debt consolidation	MORTGAGE	E	E4	Saturday, September 11, 2021	\$35,000.0	0.19	1,288.10	\$45,955.0
1038229	Debt consolidation	RENT	E	E2	Saturday, December 11, 2021	\$35,000.0	0.19	1,283.50	\$46,206.0
879702	Debt consolidation	RENT	E	E1	Saturday, September 11, 2021	\$35,000.0	0.19	1,276.60	\$45,958.0
936915	Debt consolidation	RENT	E	E1	Monday, October 11, 2021	\$35,000.0	0.19	1,276.60	\$37,414.0
1025160	Debt consolidation	MORTGAGE	E	E1	Thursday, November 11, 2021	\$35,000.0	0.19	1,276.60	\$45,279.0
755241	credit card	RENT	E	E2	Tuesday, May 11, 2021	\$35,000.0	0.18	1,272.20	\$44,791.0
971188	Debt consolidation	MORTGAGE	D	D5	Monday, October 11, 2021	\$35,000.0	0.18	1,269.73	\$45,710.0
988119	Debt consolidation	MORTGAGE	D	D5	Thursday, November 11, 2021	\$35,000.0	0.18	1,269.73	\$36,545.0
991612	credit card	RENT	D	D5	Monday, October 11, 2021	\$35,000.0	0.18	1,269.73	\$36,864.0