



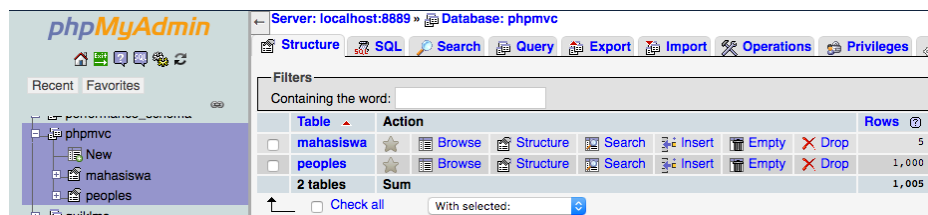
# **CODEIGNITER PAGINATION & SEARCHING**

**REKAYASA WEB  
2019/2020**

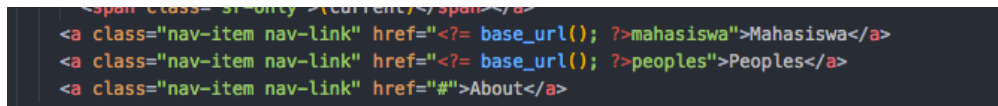
Modul ini merupakan lanjutan dari materi sebelumnya mengenai **CODEIGNITER**, diharapkan sudah memiliki proyek CI-APP dan databasenya.

## Pagination

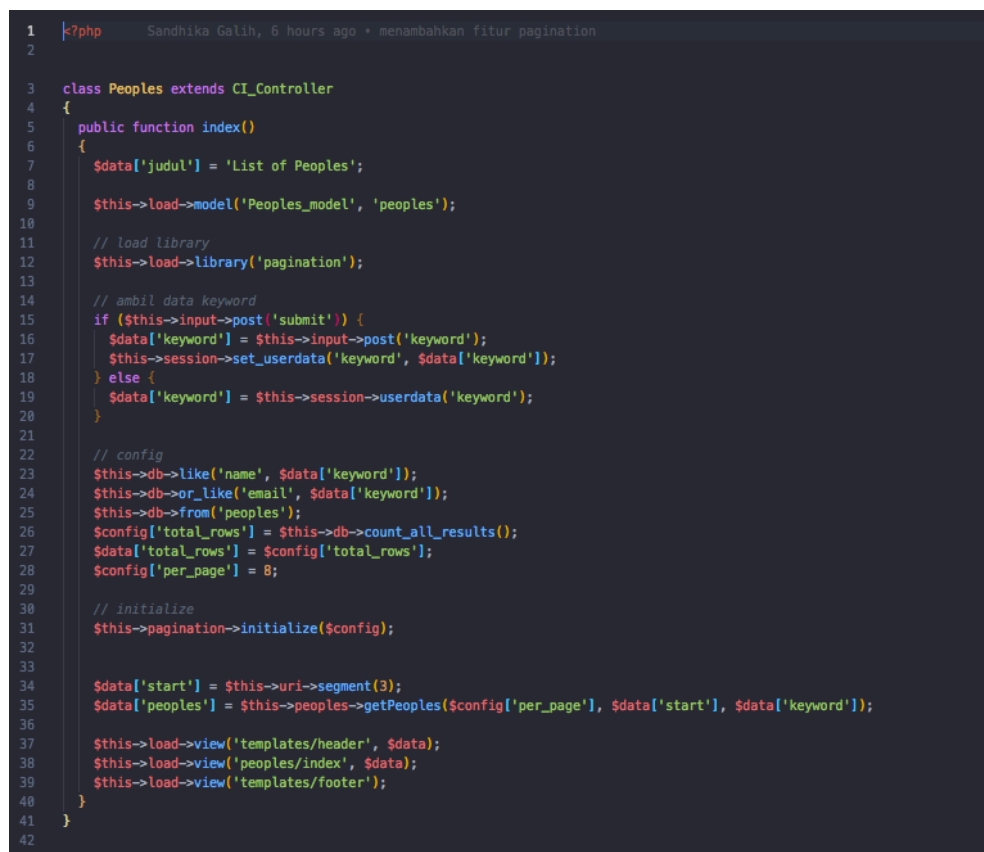
- Download resource di <https://rekweb.if-unpas.org/#download> untuk menambahkan tabel baru yang akan digunakan untuk data di pagination.
- Import database yang sudah terdownload pada database **phpmvc**. jika berhasil akan ada tabel **peoples** pada database phpmvc.



- Masuk ke file **header.php** kemudian tambahkan navigasi untuk **peoples**.



- Buat Controller **People.php** seperti pada gambar.



- Buat Folder **Peoples** pada **View** yang berisi **index.php** .

```

1  Sandhika Galih, 6 hours ago | 1 author (Sandhika Galih)
2  <div class="container">
3      <h3 class="mt-3">List of Peoples</h3>
4
5      <div class="row">
6          <div class="col-md-5">
7              <form action="{<? base_url('peoples'); ?>" method="post">
8                  <div class="input-group mb-3">
9                      <input type="text" class="form-control" placeholder="Search keyword.." name="keyword" autocomplete="off" autofocus>
10                     <div class="input-group-append">
11                         <input class="btn btn-primary" type="submit" name="submit">
12                     </div>
13                 </div>
14             </form>
15         </div>
16     </div>
17
18     <div class="row">
19         <div class="col-md">
20             <h5>Results : <? $total_rows; ?></h5>
21             <table class="table">
22                 <thead>
23                     <tr>
24                         <th>#</th>
25                         <th>Name</th>
26                         <th>Email</th>
27                         <th>Action</th>
28                     </tr>
29                 </thead>
30                 <tbody>
31                     <?php if (empty($peoples)) : ?>
32                         <tr>
33                             <td colspan="4">
34                                 <div class="alert alert-danger" role="alert">
35                                     data not found!
36                                 </div>
37                             </td>
38                         </tr>
39                     <?php endif; ?>
40                     <?php foreach ($peoples as $people) : ?>
41                         <tr>
42                             <th><?= ++$start; ?></th>
43                             <td><?= $people['name']; ?></td>
44                             <td><?= $people['email']; ?></td>
45                             <td>
46                                 <a href="" class="badge badge-warning">detail</a>
47                                 <a href="" class="badge badge-success">edit</a>
48                                 <a href="" class="badge badge-danger">delete</a>
49                             </td>
50                         </tr>
51                     <?php endforeach; ?>
52                 </tbody>
53             </table>
54
55             <?= $this->pagination->create_links(); ?>
56         </div>
57     </div>
58 </div>

```

- Buat **Peoples\_model.php** pada folder models, untuk mengambil data pada database.

```

application > models > Peoples_model.php > ...
Sandhika Galih, 7 hours ago | 1 author (Sandhika Galih)
1 <?php Sandhika Galih, 7 hours ago * menambahkan fitur pagination
2
Sandhika Galih, 7 hours ago | 1 author (Sandhika Galih)
3 class Peoples_model extends CI_Model
4 {
5     public function getAllPeoples()
6     {
7         return $this->db->get('peoples')->result_array();
8     }
9
10    public function getPeoples($limit, $start, $keyword = null)
11    {
12        if ($keyword) {
13            $this->db->like('name', $keyword);
14            $this->db->or_like('email', $keyword);
15        }
16        return $this->db->get('peoples', $limit, $start)->result_array();
17    }
18
19    public function countAllPeoples()
20    {
21        return $this->db->get('peoples')->num_rows();
22    }
23 }
24

```

- Buat file **pagination.php** pada folder **config**, seperti pada gambar. Dimana pada file ini berisi style untuk pagination.

```

application > config > pagination.php
Sandhika Galih, 7 hours ago | 1 author (Sandhika Galih)
1 <?php
2 // config
3 $config['base_url'] = 'http://localhost/ci-app/peoples/index';
4 $config['num_links'] = 5;
5
6 // styling
7 $config['full_tag_open'] = '<nav><ul class="pagination justify-content-center">';
8 $config['full_tag_close'] = '</ul></nav>';
9
10 $config['first_link'] = 'First';
11 $config['first_tag_open'] = '<li class="page-item">';
12 $config['first_tag_close'] = '</li>';
13
14 $config['last_link'] = 'Last';
15 $config['last_tag_open'] = '<li class="page-item">';
16 $config['last_tag_close'] = '</li>';
17
18 $config['next_link'] = '&raquo;';
19 $config['next_tag_open'] = '<li class="page-item">';
20 $config['next_tag_close'] = '</li>';
21
22 $config['prev_link'] = '&laquo;';
23 $config['prev_tag_open'] = '<li class="page-item">';
24 $config['prev_tag_close'] = '</li>';
25
26 $config['cur_tag_open'] = '<li class="page-item active"><a class="page-link" href="#">';
27 $config['cur_tag_close'] = '</a></li>';
28
29 $config['num_tag_open'] = '<li class="page-item">';
30 $config['num_tag_close'] = '</li>';
31
32 $config['attributes'] = array('class' => 'page-link');
33

```

TERIMAKASIH