



| POS. | NAME | | TIME GAP |
|------|-------------|-------------------|----------|
| 1 | Judah | Rand | 00:42:38 |
| 2 | Seb | Ashton | 00:42:38 |
| 3 | Raif | Oz | 00:43:27 |
| 4 | Tom | Kennett | 00:43:44 |
| 5 | Henrik | Persson | 00:44:07 |
| 6 | Matt | De Freitas | 00:44:49 |
| 7 | Real Neal | Beauchamp | 00:44:56 |
| 8 | Chris | Jenkins | 00:44:59 |
| 9 | Tom | Herbert | 00:45:53 |
| 10 | Conor | Walsh | 00:45:58 |
| 11 | Jonny | Bodey | 00:46:13 |
| 12 | Dirty Denis | Whelan | 00:46:14 |
| 13 | Neil | Grunshaw | 00:46:35 |
| 14 | David | Wong | 00:46:54 |

| POS. | NAME | | TIME GAP |
|------|---------|-----------------------|----------|
| 15 | Gordon | Reid | 00:47:18 |
| 16 | Tobi | Rosenkranz | 00:47:20 |
| 17 | Eamon | Mason | 00:47:23 |
| 18 | James | Bowden | 00:47:24 |
| 19 | Alex | Robertson | 00:47:40 |
| 20 | James | Armitage-Hobbs | 00:47:42 |
| 21 | Bill | McClatchie | 00:49:06 |
| 22 | Alex | Tate | 00:49:30 |
| 23 | Richard | Halls | 00:51:40 |
| 24 | Rupert | Gordon-Watkins | 00:52:54 |
| 25 | Marcus | Jones | 00:55:54 |
| 26 | Richard | Turner | 00:55:54 |
| 27 | Olly | Wright | 00:55:54 |

'A' RACE GROUPS: STAGE 3a RESULT

| POS. | NAME | | RESULT |
|------|-------------|-------------------|----------|
| 1 | Judah | Rand | 00:29:51 |
| 2 | Matt | De Freitas | 00:29:57 |
| 3 | Tom | Kennett | 00:29:59 |
| 4 | Neil | Grunshaw | 00:30:07 |
| 5 | Seb | Ashton | 00:30:36 |
| 6 | Henrik | Persson | 00:30:39 |
| 7 | Tom | Herbert | 00:30:52 |
| 8 | Real Neal | Beauchamp | 00:30:55 |
| 9 | Dirty Denis | Whelan | 00:31:06 |
| 10 | Alex | Robertson | 00:31:06 |
| 11 | Raif | Oz | 00:31:12 |
| 12 | Chris | Jenkins | 00:31:20 |
| 13 | Conor | Walsh | 00:31:29 |
| 14 | James | Bowden | 00:31:32 |

| POS. | NAME | | RESULT |
|------|---------|-----------------------|----------|
| 15 | Alex | Tate | 00:31:45 |
| 16 | Tobi | Rosenkranz | 00:31:52 |
| 17 | David | Wong | 00:32:16 |
| 18 | Bill | McClatchie | 00:32:21 |
| 19 | Jonny | Bodey | 00:32:24 |
| 20 | Richard | Halls | 00:32:26 |
| 21 | James | Armitage-Hobbs | 00:32:33 |
| 22 | Gordon | Reid | 00:32:52 |
| 23 | Eamon | Mason | 00:33:19 |
| 24 | Rupert | Gordon-Watkins | 00:35:23 |
| 25 | Marcus | Jones | 00:38:23 |
| 26 | Richard | Turner | 00:38:23 |
| 27 | Olly | Wright | 00:38:23 |

**'A' RACE GROUPS:
STAGE 3b RESULT**

| POS. | NAME | | TIME GAP |
|------|-------------|------------|----------|
| 1 | Matt | De Freitas | 02:22:51 |
| 2 | Henrik | Persson | +0:11 |
| 3 | David | Wong | +1:54 |
| 4 | Chris | Jenkins | +2:02 |
| 5 | James | Bowden | +2:09 |
| 6 | Real Neal | Beauchamp | +2:15 |
| 7 | Neil | Grunshaw | +2:23 |
| =8 | Judah | Rand | +2:33 |
| =8 | Tom | Herbert | +2:33 |
| 10 | Alex | Robertson | +3:19 |
| 11 | Seb | Ashton | +3:20 |
| 12 | Eamon | Mason | +3:33 |
| 13 | Tom | Kennett | +3:48 |
| 14 | Dirty Denis | Whelan | +3:56 |

| POS. | NAME | | TIME GAP |
|------|---------|----------------|----------|
| 15 | Raif | Oz | +4:44 |
| 16 | James | Armitage-Hobbs | +5:02 |
| =17 | Bill | McClatchie | +5:15 |
| =17 | Alex | Tate | +5:15 |
| 19 | Gordon | Reid | +5:19 |
| 20 | Jonny | Bodey | +5:36 |
| 21 | Tobi | Rosenkranz | +7:13 |
| 22 | Richard | Halls | +9:53 |
| 23 | Conor | Walsh | +14:54 |
| 24 | Rupert | Gordon-Watkins | +16:16 |
| 25 | Richard | Turner | +20:30 |
| 26 | Olly | Wright | +20:31 |
| 27 | Marcus | Jones | +25:56 |

'A' RACE GROUPS: GC STANDINGS

| POS. | NAME | | RESULT |
|------|---------|---------------------|----------|
| 1 | Rich | Southcott | 00:47:59 |
| 2 | David | Willis | 00:49:07 |
| 3 | Peter | Lyons | 00:49:54 |
| 4 | Sean | Haywood | 00:50:30 |
| 5 | Alan | Grant | 00:50:52 |
| 6 | Laura | McMullen | 00:51:01 |
| 7 | Mark | Presland | 00:51:34 |
| 8 | Russell | Beard | 00:51:47 |
| 9 | Joe | Barrett | 00:51:49 |
| 10 | Nick | Dumonde | 00:52:03 |
| 11 | Alex | Joss | 00:52:27 |
| 12 | Luke | Benfield | 00:52:57 |
| 13 | James | Turner | 00:53:51 |
| 14 | David | Goddard | 00:53:57 |
| 15 | Paul | Davey | 00:54:00 |
| 16 | Justin | Goold | 00:54:05 |
| 17 | Jeremy | Sharpe | 00:54:12 |
| 18 | Simon | White | 00:54:23 |
| 19 | Alex | Wilson-Jones | 00:54:30 |
| 20 | Gareth | Edwards | 00:55:10 |

| POS. | NAME | | RESULT |
|------|------------|-------------------|----------|
| 21 | Richard | Harrison | 00:55:41 |
| 22 | Martyn | Hopping | 00:56:06 |
| 23 | Rob | Cherry | 00:56:19 |
| 24 | Luke | Fenney | 00:57:07 |
| 25 | David | Griffiths | 00:57:23 |
| 26 | Matt | Wynn | 00:57:43 |
| 27 | Tom | Bagley | 00:59:09 |
| 28 | Chris | Croft | 00:59:18 |
| 29 | Alessandra | Scaduto | 01:01:05 |
| 30 | Harvey | Jackson | 01:02:25 |
| 31 | Phoebe | Macwhinnie | 01:02:53 |
| 32 | Alexandra | Chuchu | 01:03:45 |
| 33 | Patricia | Villar | 01:04:35 |
| 34 | Peter | King | 01:14:33 |
| 35 | Funking | Baxter | 01:26:58 |
| 36 | Olivier | Baillet | 01:29:58 |
| 37 | Adam | Currie | 01:29:58 |
| 38 | Mark | Stancombe | 01:29:58 |
| 39 | Hans | Stiles | 01:29:58 |
| 40 | Jonny | Vaux | 01:29:58 |

'B' RACE GROUPS: STAGE 3a RESULT

| POS. | NAME | | RESULT |
|------|---------|---------------------|----------|
| 1 | Rich | Southcott | 00:31:17 |
| 2 | David | Willis | 00:31:40 |
| 3 | Peter | Lyons | 00:32:51 |
| 4 | Sean | Haywood | 00:32:56 |
| 5 | Luke | Benfield | 00:32:56 |
| 6 | Russell | Beard | 00:33:34 |
| 7 | Adam | Currie | 00:33:58 |
| 8 | David | Goddard | 00:34:01 |
| 9 | Alan | Grant | 00:34:09 |
| 10 | Joe | Barrett | 00:34:31 |
| 11 | David | Griffiths | 00:34:37 |
| 12 | Paul | Davey | 00:34:42 |
| 13 | Mark | Presland | 00:34:43 |
| 14 | Laura | McMullen | 00:34:47 |
| 15 | Alex | Wilson-Jones | 00:35:02 |
| 16 | Alex | Joss | 00:35:15 |
| 17 | Luke | Fenney | 00:35:35 |
| 18 | Jeremy | Sharpe | 00:35:38 |
| 19 | Gareth | Edwards | 00:35:43 |
| 20 | Nick | Dumonde | 00:35:44 |

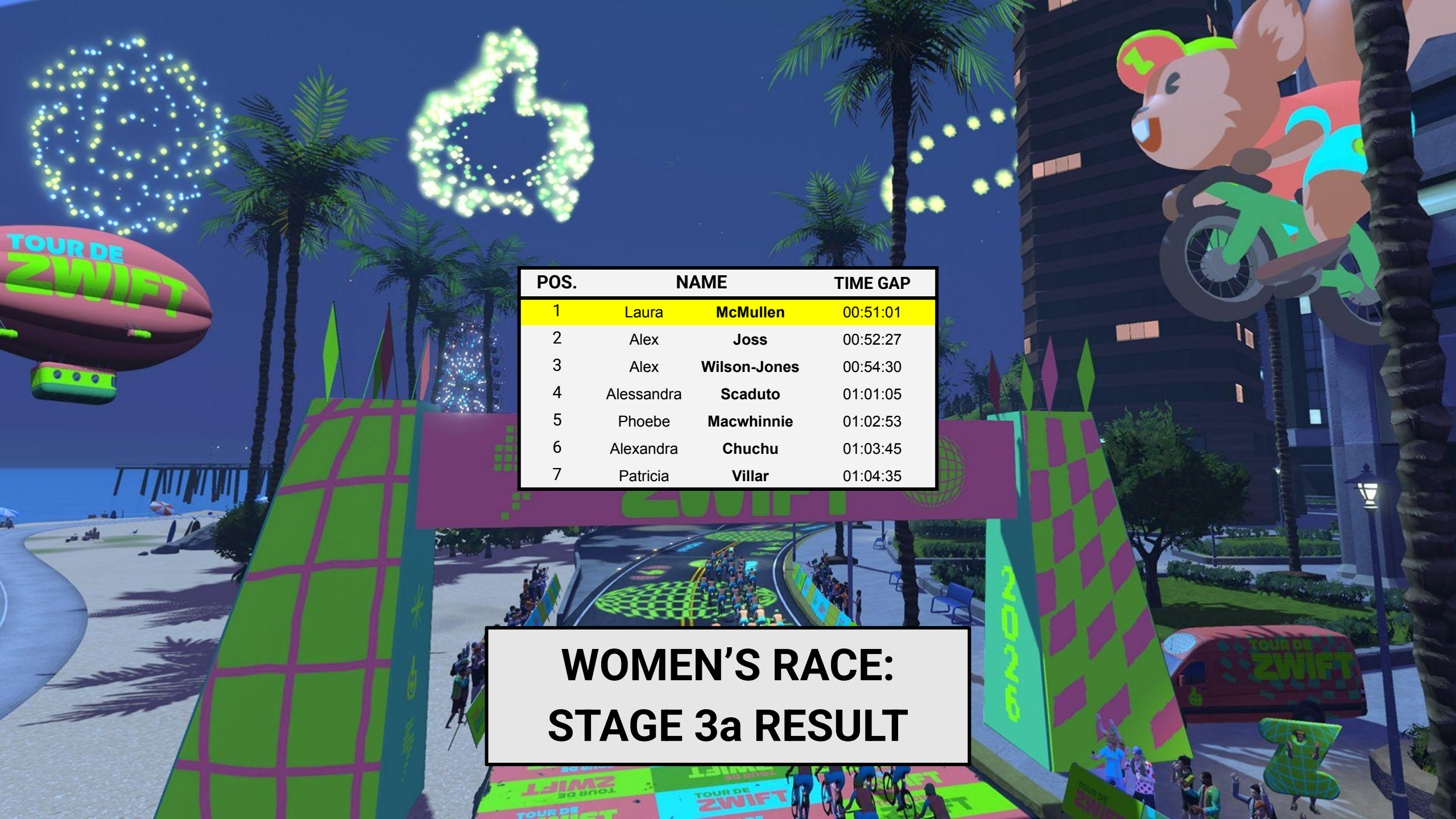
| POS. | NAME | | RESULT |
|------|------------|-------------------|----------|
| 21 | Simon | White | 00:36:25 |
| 22 | Martyn | Hopping | 00:37:06 |
| 23 | James | Turner | 00:37:25 |
| 24 | Justin | Goold | 00:37:29 |
| 25 | Alessandra | Scaduto | 00:37:34 |
| 26 | Harvey | Jackson | 00:37:43 |
| 27 | Chris | Croft | 00:37:59 |
| 28 | Richard | Harrison | 00:38:06 |
| 29 | Tom | Bagley | 00:38:36 |
| 30 | Matt | Wynn | 00:38:44 |
| 31 | Rob | Cherry | 00:38:47 |
| 32 | Phoebe | Macwhinnie | 00:38:53 |
| 33 | Alexandra | Chuchu | 00:39:35 |
| 34 | Patricia | Villar | 00:40:26 |
| 35 | Funking | Baxter | 00:45:33 |
| 36 | Peter | King | 00:47:20 |
| 37 | Olivier | Baillet | 00:50:20 |
| 38 | Mark | Stancombe | 00:50:20 |
| 39 | Hans | Stiles | 00:50:20 |
| 40 | Jonny | Vaux | 00:50:20 |

**'B' RACE GROUPS:
STAGE 3b RESULT**

| POS. | NAME | | RESULT |
|------|---------|---------------------|----------|
| 1 | Rich | Southcott | 02:40:40 |
| 2 | David | Willis | +1:29 |
| 3 | Peter | Lyons | +4:11 |
| 4 | Russell | Beard | +4:51 |
| 5 | Sean | Haywood | +5:07 |
| 6 | Laura | McMullen | +5:57 |
| 7 | James | Turner | +8:12 |
| 8 | Luke | Benfield | +9:06 |
| 9 | Alex | Joss | +10:08 |
| 10 | Alex | Wilson-Jones | +10:12 |
| 11 | Joe | Barrett | +10:36 |
| 12 | Luke | Fenney | +10:47 |
| 13 | Martyn | Hopping | +11:07 |
| 14 | Jeremy | Sharpe | +11:28 |
| 15 | Justin | Goold | +12:05 |
| 16 | David | Griffiths | +12:13 |
| 17 | Simon | White | +12:36 |
| 18 | David | Goddard | +12:59 |
| 19 | Gareth | Edwards | +13:05 |
| 20 | Paul | Davey | +14:09 |

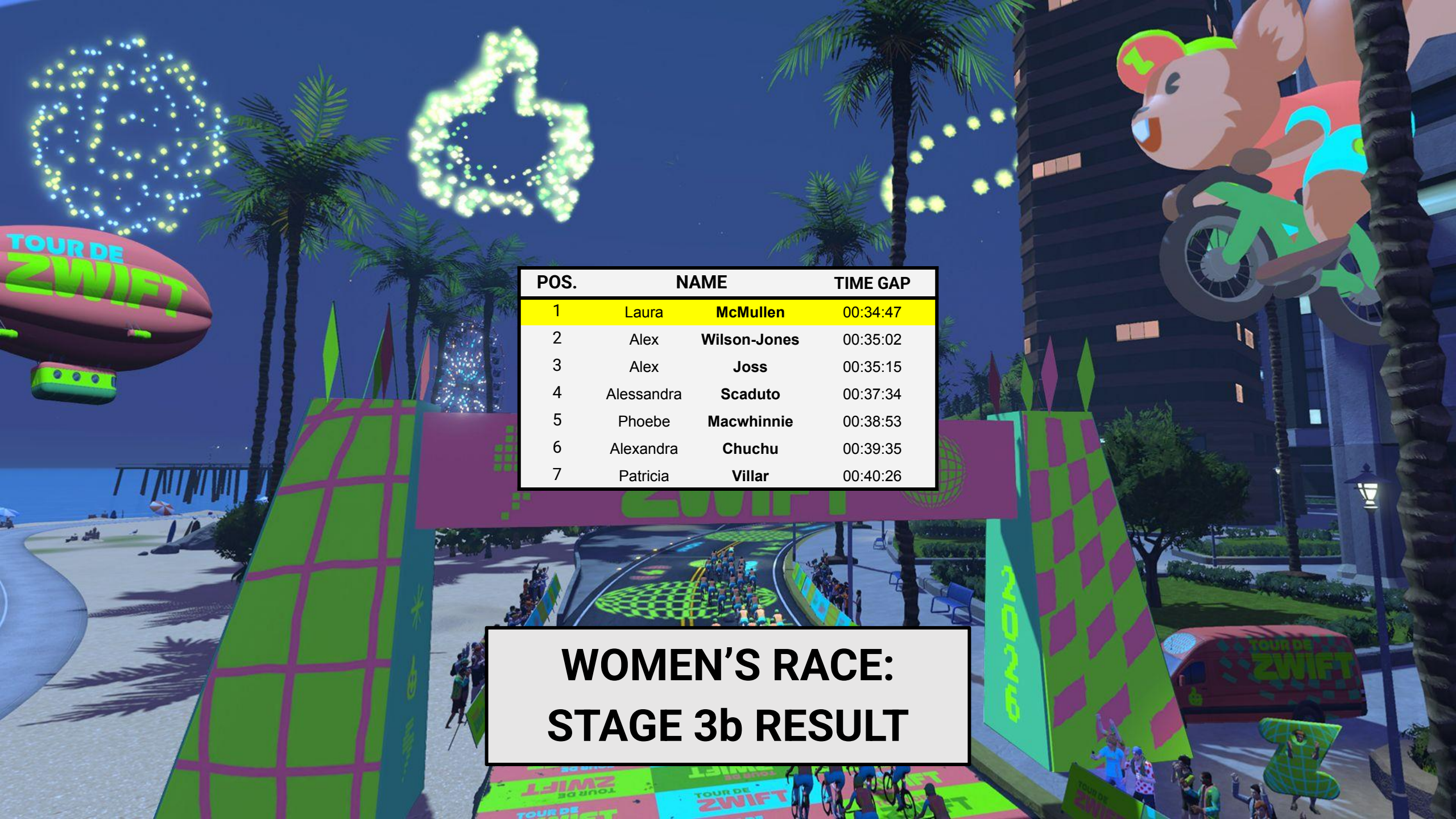
| POS. | NAME | | RESULT |
|------|------------|-------------------|----------|
| 21 | Mark | Presland | +16:38 |
| 22 | Alessandra | Scaduto | +17:28 |
| 23 | Richard | Harrison | +17:47 |
| 24 | Tom | Bagley | +18:30 |
| 25 | Matt | Wynn | +18:56 |
| 26 | Harvey | Jackson | +22:03 |
| 27 | Alexandra | Chuchu | +22:42 |
| 28 | Chris | Croft | +24:12 |
| 29 | Rob | Cherry | +24:36 |
| 30 | Alan | Grant | +25:57 |
| 31 | Phoebe | Macwhinnie | +26:26 |
| 32 | Nick | Dumonde | +27:37 |
| 33 | Patricia | Villar | +29:18 |
| 34 | Peter | King | +49:17 |
| 35 | Adam | Currie | +49:56 |
| 36 | Mark | Stancombe | +1:06:32 |
| 37 | Funking | Baxter | +1:09:51 |
| 38 | Jonny | Vaux | +1:14:48 |
| 39 | Hans | Stiles | +1:17:31 |
| 40 | Olivier | Baillet | +1:33:38 |

'B' RACE GROUPS: GC STANDINGS



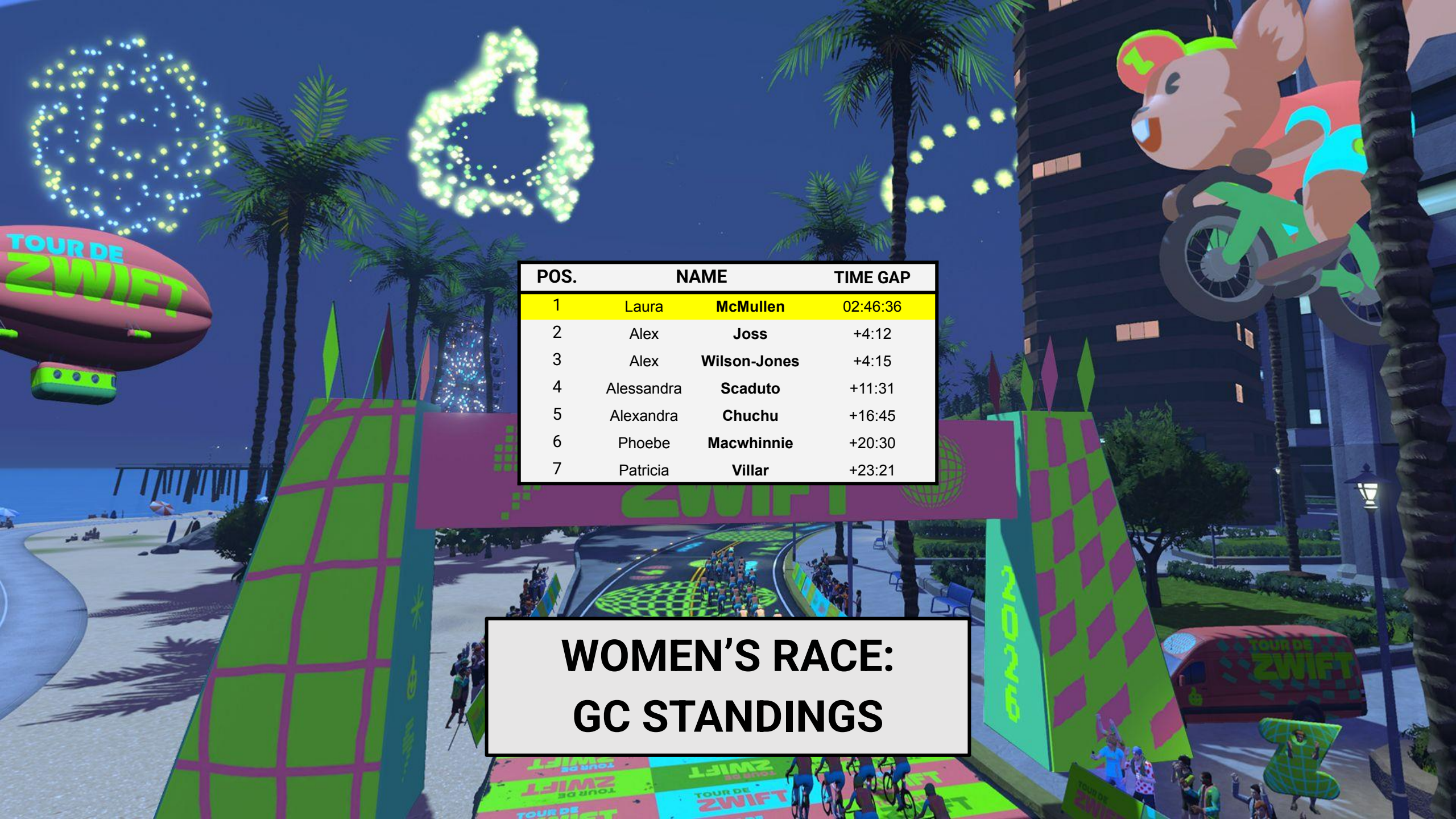
| POS. | NAME | | TIME GAP |
|------|------------|---------------------|----------|
| 1 | Laura | McMullen | 00:51:01 |
| 2 | Alex | Joss | 00:52:27 |
| 3 | Alex | Wilson-Jones | 00:54:30 |
| 4 | Alessandra | Scaduto | 01:01:05 |
| 5 | Phoebe | Macwhinnie | 01:02:53 |
| 6 | Alexandra | Chuchu | 01:03:45 |
| 7 | Patricia | Villar | 01:04:35 |

**WOMEN'S RACE:
STAGE 3a RESULT**



| POS. | NAME | | TIME GAP |
|------|------------|---------------------|----------|
| 1 | Laura | McMullen | 00:34:47 |
| 2 | Alex | Wilson-Jones | 00:35:02 |
| 3 | Alex | Joss | 00:35:15 |
| 4 | Alessandra | Scaduto | 00:37:34 |
| 5 | Phoebe | Macwhinnie | 00:38:53 |
| 6 | Alexandra | Chuchu | 00:39:35 |
| 7 | Patricia | Villar | 00:40:26 |

**WOMEN'S RACE:
STAGE 3b RESULT**



| POS. | NAME | | TIME GAP |
|------|------------|--------------|----------|
| 1 | Laura | McMullen | 02:46:36 |
| 2 | Alex | Joss | +4:12 |
| 3 | Alex | Wilson-Jones | +4:15 |
| 4 | Alessandra | Scaduto | +11:31 |
| 5 | Alexandra | Chuchu | +16:45 |
| 6 | Phoebe | Macwhinnie | +20:30 |
| 7 | Patricia | Villar | +23:21 |

**WOMEN'S RACE:
GC STANDINGS**