

Version	Date
0.1 Draft	31/03/2023
0.2	28/04/2023
0.3	23/06/2023
0.4	30/06/2023
1	30/06/2023

API Shipping Reference Data Version History

Change description	
Initial Creation of API Shipping V4 Reference Data file	
Enhancements updated, removed tabs related to errors, postcode format removed	
Completed Summary and Glossary	
Countries tab replaced by Reference Data tab	
Peer reviewed and approved	

Sur
This document should be read in conjunction with the API Shipping For API calls technical information, use the API Shipping V4 Swagg
Worksheet
Domestic Service
INTL Service
Enhancements
Reference Data
Glossary

Summary of Reference Data TABS

ing V4 Swagger on https://royalmail.proshipping.net/ per
--

Description

Used in Create Shipment call. This worksheet provides details of service codes / formats and available enhancements currently in use for Domestic shipments. This table lists all the service codes that were valid at the time of writing. Note that new service offerings are added regularly and this data can be out of date.

Used in Create Shipment call. This worksheet provides details of service codes / formats and available enhancements currently in use for International shipments. This table lists all the service codes that were valid at the time of writing. Note that new service offerings are added regularly and this data can be out of date.
--

Details of the Service Enhancement values used in the CreateShipment. CarrierSpecifics.ServiceEnhancements element.
--

Reference data for Countries, Currencies and Times Zones
--

An explanation of useful jargon used in API Integration

Service Type	Service Code
BFPO	BF1
BFPO	BF2
BFPO	BF7
BFPO	BF8
BFPO	BF9
Dom	CRL1
Dom	CRL2
Dom	FS1
Dom	FS2
Dom	FS7
Dom	FS8
Dom	PK0
Dom	PK1
Dom	PK2
Dom	PK3
Dom	PK4
Dom	PK9
Dom	PKB
Dom	PKD
Dom	PPF1
Dom	PPF2
Dom	PPJ
Dom	PPS
Dom	PPT
Dom	RM0
Dom	RM1
Dom	RM2
Dom	RM3
Dom	RM4
Dom	RM5
Dom	RM6
Dom	RM7
Dom	RM8
Dom	RM9
Dom	SD1
Dom	SD2
Dom	SD3
Dom	SD4
Dom	SD5
Dom	SD6
Dom	SDA
Dom	SDB
Dom	SDC
Dom	SDE
Dom	SDF
Dom	SDG
Dom	SDH

Dom	SDJ
Dom	SDK
Dom	SDM
Dom	SDN
Dom	SDQ
Dom	STL1
Dom	STL2
Dom	TPA
Dom	TPB
Dom	TPC
Dom	TPD
Dom	TPL
Dom	TPM
Dom	TPN
Dom	TPS
Dom	TRL
Dom	TRM
Dom	TRN
Dom	TRS
Dom	TSN
Dom	TSS
Imp	DEA
Imp	DEB
Imp	DEC
Imp	DED
Imp	DEE
Imp	DEG
Imp	DEI
Imp	DEJ
Imp	DEK
Imp	DEM
Imp	ITA
Imp	ITB
Imp	ITC
Imp	ITD
Imp	ITE
Imp	ITF
Imp	ITL
Imp	ITM
Imp	ITN
Imp	ITR
Imp	ITS

Service description	
	Letter
HM Forces Mail	Y
HM Forces Signed For	Y
HM Forces Special Delivery	Y
HM Forces Special Delivery (£1000)	Y
HM Forces Special Delivery (£2500)	Y
ROYAL MAIL 24	
ROYAL MAIL 48	
Royal Mail 24 (SORT 8) (LL) FLAT RATE	
Royal Mail 48 (SORT 8) (LL) FLAT RATE	
Royal Mail 24 (Presorted) (LL)	
Royal Mail 48 (Presorted) (LL)	
ROYAL MAIL 48 (LL) FLAT RATE	
ROYAL MAIL 24 (SORT8) (P) FLAT RATE	
ROYAL MAIL 48 (SORT8) (P) FLAT RATE	
ROYAL MAIL 24 (SORT8) (LL\ P) DAILY RATE	
ROYAL MAIL 48 (SORT8) (LL\ P) DAILY RATE	
ROYAL MAIL 24 (LL) FLAT RATE	
Royal Mail 24 (Presorted) P Annual Flat Rate	
RM48 (PRESORTED)(P) ANNUAL FLAT RATE	
ROYAL MAIL 24 (P) FLAT RATE	
ROYAL MAIL 48 (P) FLAT RATE	
Parcelpost Flat Rate (Annual)	
Royal Mail 24 (LL) Annual Flat Rate	
RM48 (LL) Annual Flat Rate	
ROYAL MAIL 48 (SORT8) (P) ANNUAL FLAT RATE	
ROYAL MAIL 24 (LL) DAILY RATE	
ROYAL MAIL 24 (P) DAILY RATE	
ROYAL MAIL 48 (LL) DAILY RATE	
ROYAL MAIL 48 (P) DAILY RATE	
ROYAL MAIL 24 (P) FLAT RATE	
ROYAL MAIL 48 (P) FLAT RATE	
ROYAL MAIL 24 (SORT8) (LL) ANNUAL FLAT RATE	
ROYAL MAIL 24 (SORT8) (P) ANNUAL FLAT RATE	
ROYAL MAIL 48 (SORT8) (LL) ANNUAL FLAT RATE	
SD GUARANTEED BY 1PM (750)	Y
SD GUARANTEED BY 1PM (1000)	Y
SD GUARANTEED BY 1PM (2500)	Y
SD GUARANTEED BY 9AM (750)	Y
SD GUARANTEED BY 9AM (1000)	Y
SD GUARANTEED BY 9AM (2500)	Y
SD GUARANTEED BY 1PM (ID) (£750)	Y
SD GUARANTEED BY 1PM (ID) (£1000)	Y
SD GUARANTEED BY 1PM (ID) (£2500)	Y
SD GUARANTEED BY 9AM (ID) (£750)	Y
SD GUARANTEED BY 9AM (ID) (£1000)	Y
SD GUARANTEED BY 9AM (ID) (£2500)	Y
SD GUARANTEED BY 1PM (AGE) (£750)	Y

SD GUARANTEED BY 1PM (IAGE) (£1000)	Y
SD GUARANTEED BY 1PM (AGE) (£2500)	Y
SD GUARANTEED BY 9AM (AGE) (£750)	Y
SD GUARANTEED BY 9AM (AGE) (£1000)	Y
SD GUARANTEED BY 9AM (AGE) (£2500)	Y
1ST CLASS ACCOUNT MAIL	Y
2ND CLASS ACCOUNT MAIL	Y
Royal Mail Tracked 24 (HV) - With Signature (AGE)	Y
Royal Mail Tracked 48 (HV) - With Signature (AGE)	Y
Royal Mail Tracked 24 - With Signature (AGE)	Y
Royal Mail Tracked 48 - With Signature (AGE)	Y
ROYAL MAIL TRACKED 48 (HV)	Y
ROYAL MAIL TRACKED 24 (HV)	Y
ROYAL MAIL TRACKED 24	Y
ROYAL MAIL TRACKED 48	Y
ROYAL MAIL TRACKED 48 (LBT) (HV)	Y
ROYAL MAIL TRACKED 24 (LBT) (HV)	Y
ROYAL MAIL TRACKED 24 (LBT)	Y
ROYAL MAIL TRACKED 48 (LBT)	Y
TRACKED RETURNS 24	Y
TRACKED RETURNS 48	Y
DE Import Std 24 Parcel	
DE Import Std 48 Parcel	
DE Import Std 24 LLTR	
DE Import Std 48 LLTR	
DE Import to EU Tracked & Signed LLTR	
DE Import to EU Max Sort LLTR	
DE Import to EU Tracked Parcel	
DE Import to EU Tracked & Signed Parcel	
DE Import to EU Tracked LLTR	
DE Import to EU Max Sort Parcel	
Import DE Tracked Returns 24	
Import DE Tracked Returns 48	
Import DE Tracked 24 (LBT) (HV)	Y
Import DE Tracked 48 (LBT) (HV)	Y
Import DE Tracked 48 (LBT)	Y
Import DE Tracked 24 (LBT)	Y
Import DE Tracked 48 Parcels (TPL)	Y
Import DE Tracked 24 Parcels (TPM)	Y
Import DE Tracked 24	Y
DE Import to EU Signed Parcel	
Import DE Tracked 48	Y


Package Type			Enhancement	
LargeLetter	Parcel	PrintedPappers	Tracking Notification	Local Collect
Y	Y			
Y	Y			
Y	Y			
Y	Y			
Y	Y			
Y	Y			
Y	Y			
Y				
Y				
Y				
Y				
Y				
	Y			
	Y			
Y	Y			
Y	Y			
Y				
	Y			
	Y			
	Y			
	Y			
	Y			
Y				
Y				
	Y			
Y				
	Y			
Y				
	Y			
	Y			
	Y			
Y				
	Y			
Y				
Y	Y		Yes	Yes
Y	Y		Yes	Yes
Y	Y		Yes	Yes
Y	Y		Yes	Yes
Y	Y		Yes	Yes
Y	Y		Yes	Yes
Y	Y		Yes	Yes
Y	Y		Yes	Yes
Y	Y		Yes	Yes
Y	Y		Yes	Yes
Y	Y		Yes	Yes
Y	Y		Yes	Yes
Y	Y		Yes	Yes
Y	Y		Yes	Yes


Y	Y		Yes	Yes
Y	Y		Yes	Yes
Y	Y		Yes	Yes
Y	Y		Yes	Yes
Y	Y		Yes	Yes
Y	Y			
Y	Y			
Y	Y		Yes	Yes
Y	Y		Yes	Yes
Y	Y		Yes	Yes
Y	Y		Yes	Yes
Y	Y		Yes	Yes
Y	Y		Yes	Yes
Y	Y		Yes	Yes
Y	Y		Yes	Yes
Y	Y		Yes	Yes
Y	Y		Yes	Yes
Y	Y			
Y	Y			
	Y			
	Y			
Y				
Y				
Y				
Y				
	Y			
	Y			
Y				
	Y			
Y	Y		Yes	Yes
Y	Y		Yes	Yes
Y	Y		Yes	Yes
Y	Y		Yes	Yes
Y	Y		Yes	Yes
Y	Y		Yes	Yes
Y	Y		Yes	Yes
	Y			
Y	Y		Yes	Yes

[illegible]

	Yes		
	Yes		
Yes	Yes		
Yes	Yes		
Yes	Yes		
Yes	Yes		
	Yes		
	Yes		
Yes	Yes		
Yes	Yes		
	Yes		
	Yes		
	Yes		
	Yes		
	Yes		
	Yes		
Yes	Yes		
Yes	Yes		
Yes	Yes		
Yes	Yes		
Yes	Yes		
Yes	Yes		

[illegible]





Service Type	Service Code
Int	BE1
Int	BE2
Int	BE3
Int	BG1
Int	BG2
Int	BG3
Int	BP1
Int	BP2
Int	BP3
Int	DE1
Int	DE3
Int	DE4
Int	DE6
Int	DG1
Int	DG3
Int	DG4
Int	DG6
Int	DP1
Int	DP3
Int	DP4
Int	DP6
Int	IE1
Int	IE3
Int	IG1
Int	IG3
Int	IG4
Int	IG6
Int	IP1
Int	IP3
Int	IP4
Int	IP6
Int	MB1
Int	MB2
Int	MB3
Int	MP0
Int	MP1
Int	MP4
Int	MP5
Int	MP6
Int	MP7
Int	MP8
Int	MP9
Int	MPB
Int	MPF
Int	MPG
Int	MPH
Int	MPI
Int	MPJ

Int	MPK
Int	MPL
Int	MPM
Int	MPN
Int	MPO
Int	MPP
Int	MPQ
Int	MPR
Int	MPT
Int	MPU
Int	MPV
Int	MPW
Int	MPX
Int	MPY
Int	MTA
Int	MTB
Int	MTC
Int	MTD
Int	MTE
Int	MTF
Int	MTG
Int	MTH
Int	MTI
Int	MTJ
Int	MTK
Int	MTL
Int	MTM
Int	MTN
Int	MTO
Int	MTP
Int	MTQ
Int	MTS
Int	MUA
Int	MUB
Int	MUC
Int	MUD
Int	MUE
Int	MUF
Int	MUG
Int	MUH
Int	MUI
Int	MUJ
Int	MUK
Int	MUL
Int	MUM
Int	MUN
Int	MUO
Int	MUP
Int	MUQ
Int	MUR

Int	MUS
Int	MUT
Int	MUU
Int	MUV
Int	MUW
Int	MUX
Int	MUY
Int	OLA
Int	OLS
Int	OSA
Int	OSB
Int	OTA
Int	OTB
Int	OTC
Int	OTD
Int	OTE
Int	OTF
Int	OZ1
Int	OZ3
Int	OZ4
Int	OZ6
Int	PS0
Int	PS7
Int	PS8
Int	PS9
Int	PSA
Int	PSB
Int	PSC
Int	WE1
Int	WE3
Int	WG1
Int	WG3
Int	WG4
Int	WG6
Int	WP1
Int	WP3
Int	WP4
Int	WP6
Int	WW1
Int	WW3
Int	WW4
Int	WW6
Int	TC1
Int	TC2

Service description	
	Letter
INTL BUS PARCELS MAX SORT RESIDUE PRI	
INTL BUS PARCELS MAX SORT RESIDUE STD	
INTL BUS PARCELS MAX SRT RESIDUE ECONOMY	
INTL BUS MAIL LRG LTR MAX SORT RES PRI	
INTL BUS MAIL LRG LTR MAX SORT RES STD	
INTL BUS MAIL L LTR MAX SORT RES ECONOMY	
INTL BUS MAIL LETTERS MAX SORT RES PRI	Y
INTL BUS MAIL LETTERS MAX SORT RES STD	Y
INTL BUS MAIL LTR MAX SORT RES ECONOMY	Y
INTL BUS PARCELS ZERO SORT HI VOL PRI	
INTL BUS PARCELS ZERO SRT HI VOL ECONOMY	
INTL BUS PARCELS ZERO SRT LO VOL PRI	
INTL BUS PARCELS ZERO SRT LO VOL ECONOMY	
INTL BUS MAIL L LTR CTRY SRT HI VOL PRI	
INTL BUS MAIL L LTR CTRY SRT HI VOL ECON	
INTL BUS MAIL L LTR CTRY SRT LO VOL PRI	
INTL BUS MAIL L LTR CTRY SRT LO VOL ECON	
INTL BUS MAIL LTR CTRY SORT HI VOL PRI	Y
INTL BUS MAIL LTR CTRY SORT HI VOL PRI	Y
INTL BUS MAIL LTR CTRY SORT LO VOL PRI	Y
INTL BUS MAIL LTR CTRY SORT LO VOL ECON	Y
INTL BUS PARCELS ZONE SORT PRIORITY	
INTL BUS PARCELS ZONE SORT ECONOMY	
INTL BUS MAIL LRG LTR ZONE SORT PRI	
INTL BUS MAIL LRG LTR ZONE SORT ECONOMY	
INTL BUS MAIL LRG LTR ZONE SRT PRI MCH	
INTL BUS MAIL L LTR ZONE SRT ECONOMY MCH	
INTL BUS MAIL LTR ZONE SORT PRI	Y
INTL BUS MAIL LTR ZONE SORT ECONOMY	Y
INTL BUS MAIL LETTERS ZONE SORT PRI MCH	Y
INTL BUS MAIL LTR ZONE SRT ECONOMY MCH	Y
INTL BUS PARCELS PRINT DIRECT PRIORITY -MIN BAG WEIGHT	Y
INTL BUS PARCELS PRINT DIRECT STANDARD -MIN BAG WEIGHT	Y
INTL BUS PARCELS PRINT DIRECT ECONOMY -MIN BAG WEIGHT	Y
INTL BUS PARCELS SIGNED EXTRA COMP CTRY	
INTL BUS PARCELS TRACKED ZONE SORT	
INTL BUS PARCEL TRACKED XTR CMP ZONE SRT	
INTL BUS PARCELS SIGNED ZONE SORT	
INTL BUS PARCEL SIGNED XTR CMP ZONE SORT	
INTL BUS PARCELS TRACKED COUNTRY PRICED	
INTL BUS PARCELS TRACKED EXTRA COMP CTRY	
INTL BUS PARCELS SIGNED COUNTRY PRICED	
INTL BUS PARCEL TRACK BOX CTRY XTRA COMP	Y
INTL BUS PARCEL TRACKED HIGH VOL	
INTL BUS PARCEL TRACK & SIGN HIGH VOL	
INTL BUS PARCEL SIGNED HIGH VOL	
INTL BUS PARCEL TRACK HIGH VOL XTR COMP	
INTL BUS PARCEL T&S HIGH VOL XTR COMP	

INTL BUS PARCEL SIGNED HIGH VOL XTR COMP	
INTL BUS MAIL TRACKED HIGH VOL	
INTL BUS MAIL TRACK&SIGN HIGH VOL	
INTL BUS MAIL SIGNED HIGH VOL	
INTL BUS MAIL TRACK HIGH VOL XTR COMP	
INTL BUS MAIL T&S HIGH VOL XTR COMP	
INTL BUS MAIL SIGNED HIGH VOL XTR COMP	
INTL BUS PARCELS TRACKED BOXABLE CTRY	Y
INTL BUS PARCELS TRACKED BOX HI VOL CTRY	Y
INTL BUS PRCL TRACK BOX HI CTRY XTR CMP	Y
INTL BUS PARCEL ZERO SRT BOX LO VOL PRI	Y
INTL BUS PARCELS ZERO SRT BOX LO VOL ECO	Y
INTL BUS PARCEL ZERO SRT BOX HI VOL PRI	Y
INTL BUS PARCELS ZERO SRT BOX HI VOL ECO	Y
INTL BUS PARCELS TRACKED & SIGNED ZONE SRT	
INTL BUS PRCL TRCKD SGND XTR CMP ZNE SRT	
INTL BUS MAIL TRACKED & SIGNED ZONE SORT	
INT BUS MAIL TRCKD & SGND ZN SRT XTR CMP	
INTL BUS PARCELS TRACKED & SIGNED CTRY	
INTL BUS PARCEL TRACK&SIGN XTR CMP CTRY	
INTL BUS MAIL TRACKED & SIGNED COUNTRY	
INTL BUS MAIL TRACK & SIGN XTR COMP CTRY	
INTL BUS MAIL TRACKED ZONE SORT	
INTL BUS MAIL TRACKED ZONE SORT XTR CMP	
INTL BUS MAIL TRACKED COUNTRY PRICED	
INTL BUS MAIL TRACKED EXTRA COMP CTRY	
INTL BUS MAIL SIGNED ZONE SORT	Y
INTL BUS MAIL SIGNED ZONE SORT XTRA COMP	Y
INTL BUS MAIL SIGNED COUNTRY PRICED	
INTL BUS MAIL SIGNED EXTRA COMP COUNTRY	
INTL BUS PARCELS ZONE SORT PLUS PRIORITY	
INTL BUS PARCELS ZONE SRT PLUS ECONOMY	
INTL BUS PARCELS BOXABLE ZERO SORT PRI	Y
INTL BUS PARCELS BOXABLE ZERO SORT ECON	Y
INTL BUS PARCELS BOXABLE ZONE SORT PRI	Y
INTL BUS PARCELS BOXABLE ZONE SORT ECON	Y
INTL BUS PRCL TRCKD BOX ZERO SRT XTR CMP	Y
INTL BUS PARCELS TRACKED BOX ZERO SORT	Y
INTL BUS PARCELS TRACKED BOX ZONE SORT	Y
INTL BUS PRCL TRCKD BOX ZONE SRT XTR CMP	Y
INTL BUS PARCELS TRACKED ZERO SORT	
INTL BUS PARCEL TRACKED ZERO SRT XTR CMP	
INTL BUS PARCEL TRACKD & SIGNED ZERO SRT	
INT BUS PRCL TRCKD & SGND ZRO SRT XT CMP	
INTL BUS PARCELS SIGNED ZERO SORT	
INTL BUS PARCEL SIGNED ZERO SORT XTR CMP	
INTL BUS MAIL TRACKED ZERO SORT	Y
INTL BUS MAIL TRACKED ZERO SORT XTRA CMP	Y
INTL BUS MAIL TRACKED & SIGNED ZERO SORT	Y
INT BUS MAIL TRCKD & SGND ZRO SRT XT CMP	Y


INTL BUS MAIL SIGNED ZERO SORT	Y
INTL BUS MAIL SIGNED ZERO SORT XTRA COMP	Y
INTL BUS PRCLS BOXABLE MAX SORT PRIORITY	Y
INTL BUS PRCLS BOXABLE MAX SORT STANDARD	Y
INTL BUS PRCLS BOXABLE MAX SORT ECONOMY	Y
INTL BUS PRCLS TRCKD SIGND HEAVY CTRY	
INTL BUS PRCL TRCKD SIGN HVY CTRY XT CMP	
INTERNATIONAL STANDARD ON ACCOUNT	Y
INTERNATIONAL ECONOMY ON ACCOUNT	Y
INTERNATIONAL SIGNED ON ACCOUNT	Y
INTL SIGNED ON ACCOUNT EXTRA COMP	Y
INTERNATIONAL TRACKED ON ACCOUNT	Y
INTL TRACKED ON ACCOUNT EXTRA COMP	Y
INTERNATIONAL TRACKED & SIGNED ON ACCT	Y
INTL TRACKED & SIGNED ON ACCT EXTRA COMP	Y
INTL TRACKED ON ACCOUNT COUNTRY	Y
INTL TRACKED ON ACCOUNT XTRA COMP CNTRY	Y
INTL BUS MAIL MIXED ZONE SORT PRIORITY	Y
INTL BUS MAIL MIXED ZONE SORT ECONOMY	Y
INTL BUS MAIL MIXED ZONE SORT PRI MCH	Y
INTL BUS MAIL MIXED ZONE SRT ECONOMY MCH	Y
INTL BUS PARCELS MAX SORT ECONOMY	
INTL BUS MAIL LRG LTR MAX SORT PRIORITY	
INTL BUS MAIL LRG LTR MAX SORT ECONOMY	
INTL BUS PARCELS MAX SORT PRIORITY	
INTL BUS MAIL LETTERS MAX SORT STANDARD	Y
INTL BUS MAIL LRG LTR MAX SORT STANDARD	
INTL BUS PARCELS MAX SORT STANDARD	
INTL BUS PARCELS ZERO SORT PRIORITY	Y
INTL BUS PARCELS ZERO SORT ECONOMY	Y
INTL BUS MAIL LRG LTR ZERO SRT PRIORITY	Y
INTL BUS MAIL LRG LTR ZERO SORT ECONOMY	Y
INTL BUS MAIL LRG LTR ZERO SRT PRI MCH	Y
INTL BUS MAIL L LTR ZERO SRT ECONOMY MCH	Y
INTL BUS MAIL LETTERS ZERO SORT PRIORITY	Y
INTL BUS MAIL LETTERS ZERO SORT ECONOMY	Y
INTL BUS MAIL LETTERS ZERO SORT PRI MCH	Y
INTL BUS MAIL LTTR ZERO SRT ECONOMY MCH	Y
INTL BUS MAIL MIXED ZERO SORT PRIORITY	Y
INTL BUS MAIL MIXED ZERO SORT ECONOMY	Y
INTL BUS MAIL MIXED ZERO SORT PRI MCH	Y
INTL BUS MAIL MIXD ZERO SRT ECONOMY MCH	Y
QM/10 Option 2 over 500g	
QM/10 Option 2 Mixed Mail	Y


Service Format			Enhancement	
LargeLetter	Parcel	PrintedPappers	Tracking Notification	Local Collect
	Y			
	Y			
	Y			
Y				
Y				
Y				
	Y			
	Y			
	Y			
	Y			
Y				
Y				
Y				
Y				
	Y			
	Y			
Y				
Y				
Y				
Y				
Y	Y	Y		
Y	Y	Y		
Y	Y	Y		
	Y			
	Y		Yes (Email Only)	
	Y		Yes (Email Only)	
	Y			
	Y			
	Y		Yes (Email Only)	
	Y		Yes (Email Only)	
	Y			
Y	Y	Y	Yes (Email Only)	
	Y		Yes (Email Only)	
	Y		Yes (Email Only)	
	Y			
	Y		Yes (Email Only)	
	Y		Yes (Email Only)	

	Y			
Y			Yes (Email Only)	
Y			Yes (Email Only)	
Y				
Y			Yes (Email Only)	
Y			Yes (Email Only)	
Y				
Y	Y	Y	Yes (Email Only)	
Y	Y	Y	Yes (Email Only)	
Y	Y	Y	Yes (Email Only)	
Y	Y	Y		
Y	Y	Y		
Y	Y	Y		
Y	Y	Y		
	Y		Yes (Email Only)	
	Y		Yes (Email Only)	
Y			Yes (Email Only)	
Y			Yes (Email Only)	
	Y		Yes (Email Only)	
	Y		Yes (Email Only)	
Y			Yes (Email Only)	
Y			Yes (Email Only)	
Y			Yes (Email Only)	
Y			Yes (Email Only)	
Y			Yes (Email Only)	
Y				
Y				
Y				
Y				
	Y			
	Y			
Y	Y	Y		
Y	Y	Y		
Y	Y	Y		
Y	Y	Y		
Y	Y	Y	Yes (Email Only)	
Y	Y	Y	Yes (Email Only)	
Y	Y	Y	Yes (Email Only)	
Y	Y	Y	Yes (Email Only)	
	Y		Yes (Email Only)	
	Y		Yes (Email Only)	
	Y		Yes (Email Only)	
	Y		Yes (Email Only)	
	Y			
	Y			
Y			Yes (Email Only)	
Y			Yes (Email Only)	
Y			Yes (Email Only)	
Y			Yes (Email Only)	

Y				
Y				
Y	Y	Y		
Y	Y	Y		
Y	Y	Y		
	Y		Yes (Email Only)	
	Y		Yes (Email Only)	
Y	Y	Y		
Y	Y	Y		
Y	Y	Y		
Y	Y	Y		
Y	Y	Y	Yes (Email Only)	
Y	Y	Y	Yes (Email Only)	
Y	Y	Y	Yes (Email Only)	
Y	Y	Y	Yes (Email Only)	
Y	Y	Y	Yes (Email Only)	
Y	Y	Y	Yes (Email Only)	
Y	Y	Y		
Y	Y	Y		
Y	Y	Y		
Y	Y	Y		
		Y		
Y				
Y				
	Y			
Y				
	Y			
Y	Y	Y		
Y	Y	Y		
Y	Y	Y		
Y	Y	Y		
Y	Y	Y		
Y	Y	Y		
Y	Y	Y		
Y	Y	Y		
Y	Y	Y		
Y	Y	Y		
	Y			
Y	Y	Y		

[illegible]

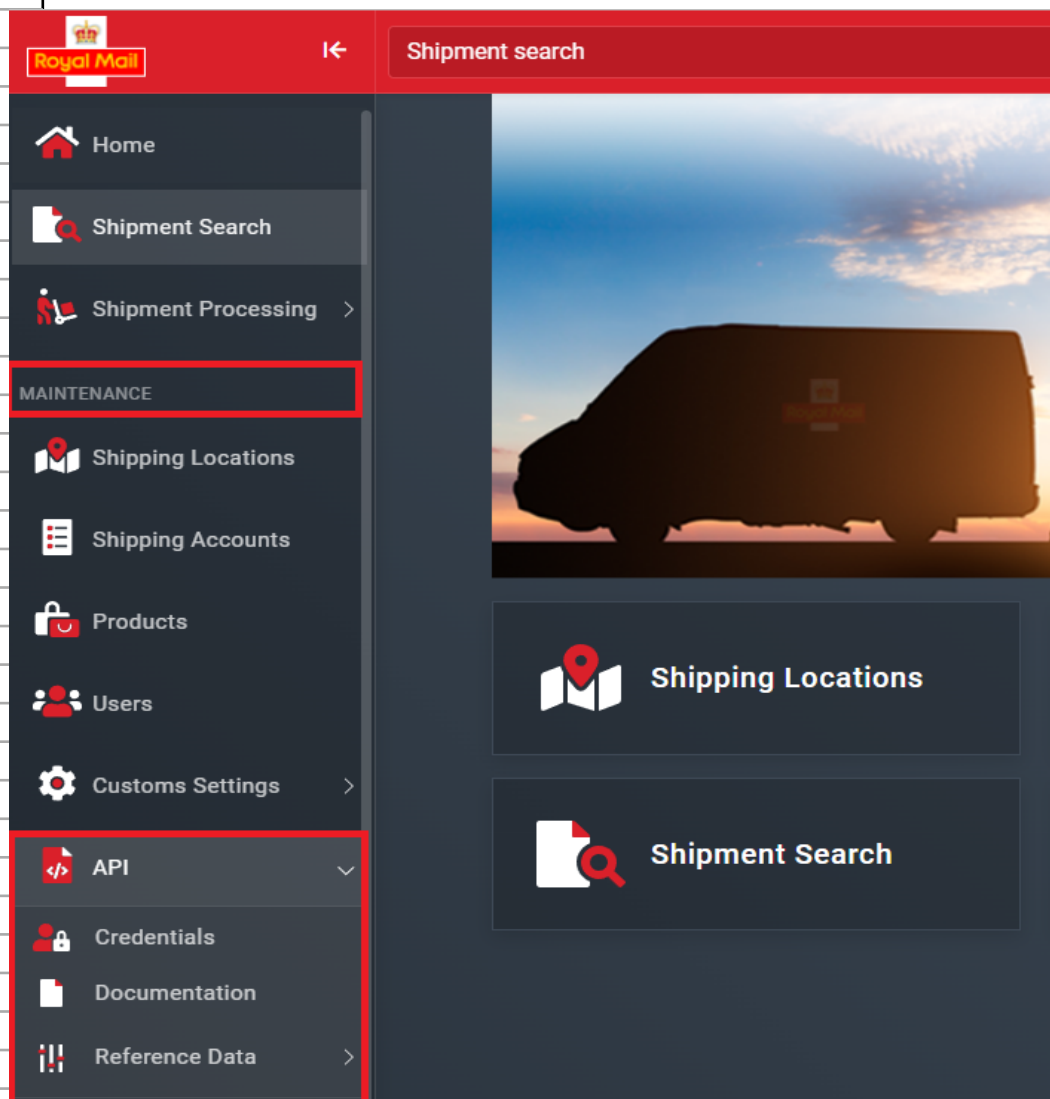




Enhancements	Code
Signature	Signed
Local Collect	LocalCollect
Tracking Notification	SMS
	Email
Safeplace	Safeplace
Customs Email	CustomsEmail
Customs Phone	CustomsPhone
Please Note: Local Collect and Safe	

Comments
Signature available for relevant services
Local Collect Enhancement, Available for Domestic Special Delivery and Domestic Tracked services only. Returns an error if requested and the service does not allow it.
Tracking Notifications Enhancement Available for Domestic Special Delivery and Domestic Tracked services only.Returns an error if requested and the service does not allow it.
Tracking Notifications Enhancement Available for Domestic Special Delivery and Domestic Tracked services only.Returns an error if requested and the service does not allow it. it is now available as an option on some International Services. Please Check Service Matrix Tab for list of Services enabled with this enhancement.
SafeplaceLocation paramater required - Max 30 characters. The safeplace location the shipment will be delivered to.
Recipient Email for E-Customs
Recipient Phone for E-Customs
Place Enhancements wherever applicable should not be selected together in the API Request

The reference data
Data
Countries
Currencies
Time Zones



[illegible]

API
API Call
Authentication
Authorization
CleanSweep
Client Id
Client Secret
Proshipping Portal
REST API
ServiceCode
ServiceFormat
ServiceLevel
ShipperDepartment

GLOSSARY

A set of functions and procedures allowing the creation of applications that access the features or data of an operating system, application, or other service.

An API call, or API request, is a message sent to a server asking an API to provide a service or information.

Authentication means confirming your own identity

Authorization means granting access to the system

The cleansweep is an automatic manifesting process which picks up any Printed shipments with a shipment date of the particular Clean Sweep Date. The clean sweep was introduced for revenue protection only and should not replace your everyday manifesting process.

This should be created on the Proshipping Portal. It is an essential security parameter to use the API

This should be created on the Proshipping Portal. It is an essential security parameter to use the API

It is the portal to manage all the Shipment related activities e.g. Viewing shipments, Manifesting. URL: <https://royalmail.proshipping.net/>

Representational State Transfer (REST) is a style of defining required constraints for creation of Web Services

These are the codes required while making a /shipments Request. Each code is associated with the Services that Royal Mail Offers to its customers. e.g. Special Delivery Guaranteed by 1pm (£750) - SD1, Royal Mail Tracked 48 - TPS, International Business Mail Tracked - MPL etc.

Service Format is used to declare the type of item present in shipment request. It can be Letter, Large Letter, Parcel or Printed Paper.

Service Level is associated with Service Codes, Each Service Code has atleast 1 service level associated with it. Customers have multiple Service Levels for a specific type of service which can then be used for creating labels for different type of item. For Example, CRL1 with Service Level 1 can be used for Letters between weight 0-100g and CRL1 with Service Level 2 can be used for letter between weight 101-250g

Shipper Department Code. For Royal Mail shipments, this code must be a valid 10-digit OBA department code.

[illegible]