

USER BEHAVIOR ANALYSIS

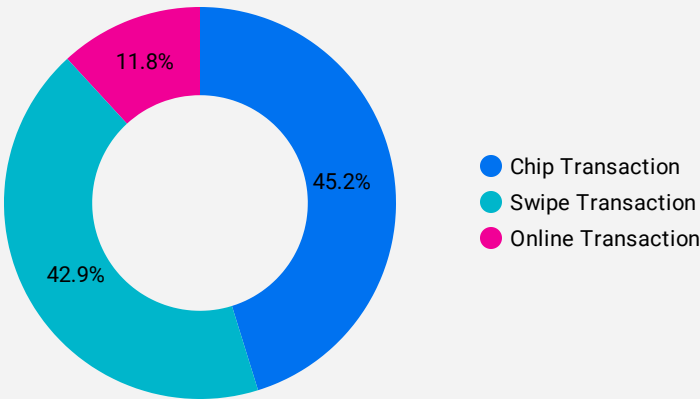
Select date range ▾

Rata-Rata Transaksi
\$15,584,024.57

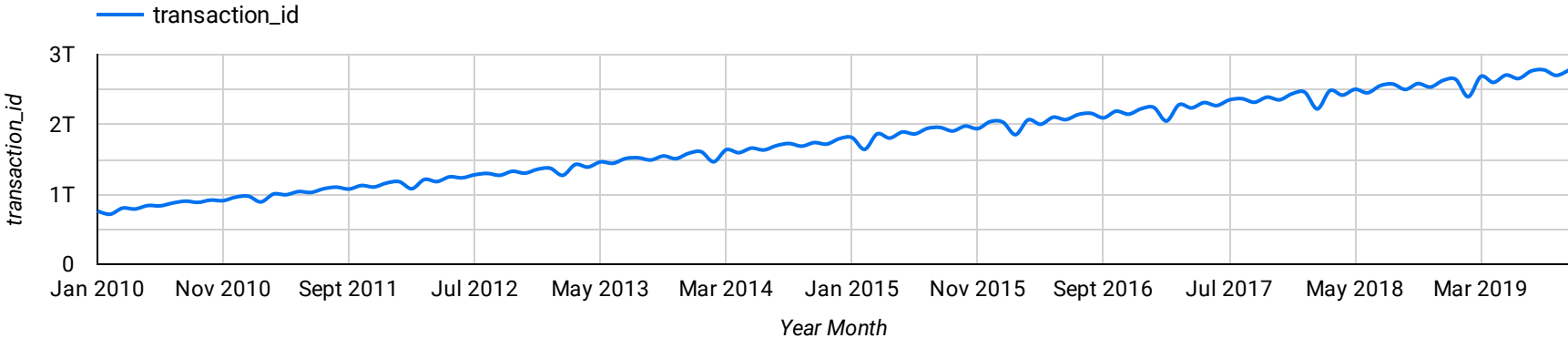
Total Debit
772.0B

Rata-Rata Usia
54.0

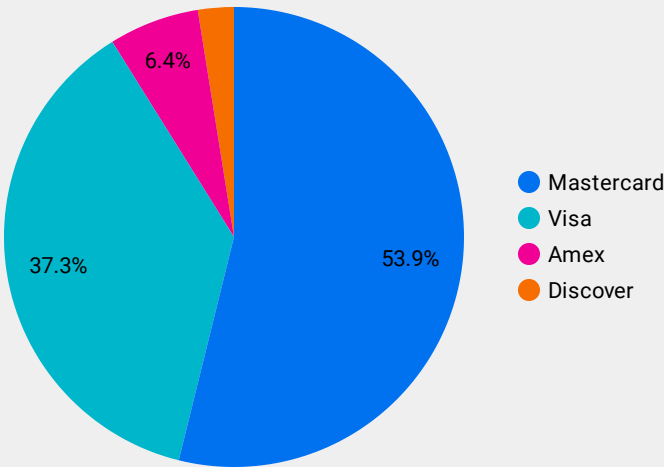
Proporsi Transaksi Chip



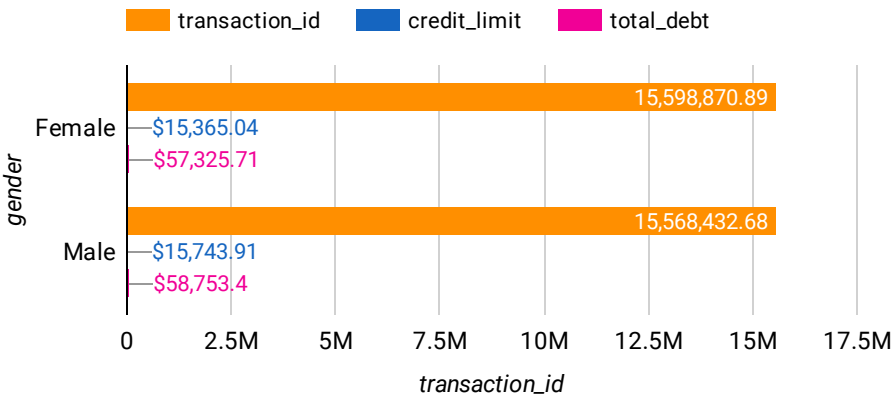
Total Transaksi Sepanjang Tahun



Proporsi Brand Card berdasarkan Transaksi



Perbandingan Credit Score, dan Credit Limit berdasarkan Gender

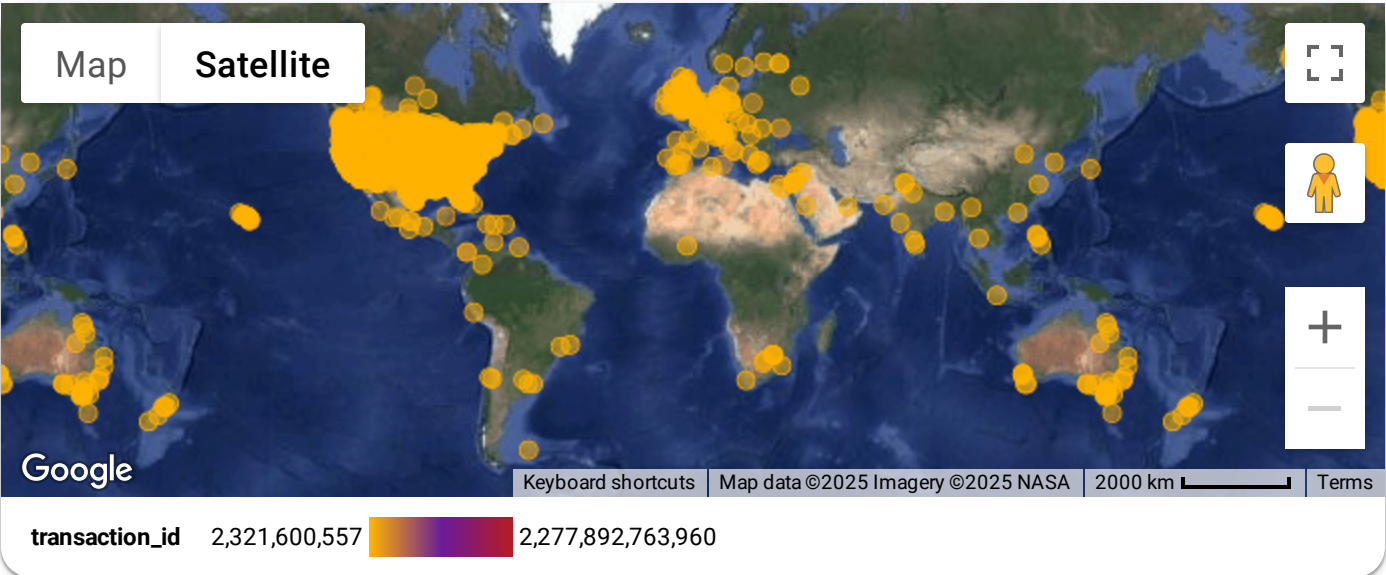


Jumlah Transaksi per User

	client_id	Transactions	amount ▾
1.	96	38,617	3,558,461.05
2.	1888	40,105	3,140,434.28
3.	1098	48,479	3,037,892.26
4.	1168	30,520	2,642,306.75
5.	909	43,381	2,469,976.96
6.	1776	41,350	2,407,078.75
	Grand total	13,305,915	706,873,606.96

1 - 10 / 1219 < >

Total Transaksi per Merchant City



Perbandingan Total Debt (Utang) dan Yearly Income berdasarkan Wilayah Negara

