



SALES DASHBOARD

2019



CITY

All



34492.04K

REVENUE



209.08K

SALES QTY



58.83%

PROFIT MARGIN

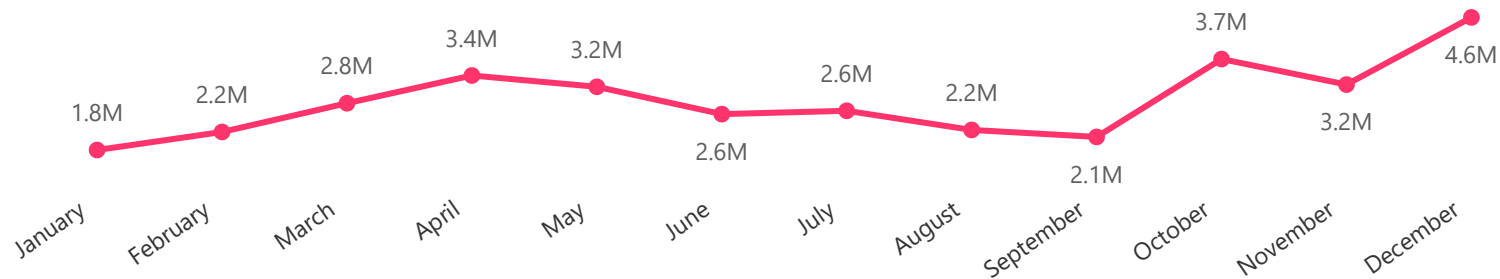
Product

All

MONTH

- ☐ January
- ☐ February
- ☐ March
- ☐ April
- ☐ May

Sales by Month



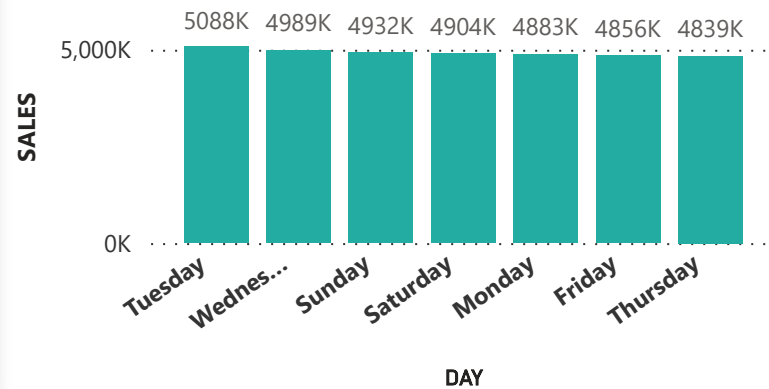
Top 5 Cities by Sales



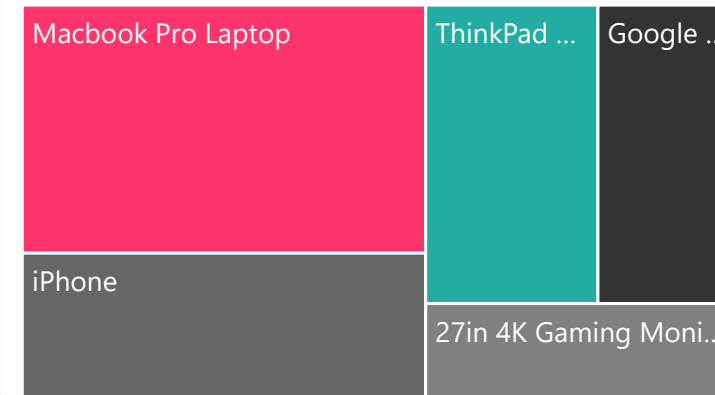
DAY

- ☐ Friday
- ☐ Monday
- ☐ Saturday
- ☐ Sunday
- ☐ Thursday
- ☐ Tuesday

Weekly Sales Distribution by Weekday



Top 5 Products by Sales Count



Top 5 Best Selling Products

