

**PENGEMBANGAN APLIKASI WEB**  
**TUGAS PROJECT AKHIR**



**Disusun Oleh:**

Nama: ACHMAD RIDHO FA'IZ

NIM: 230411100197

Kelas: PAW-C

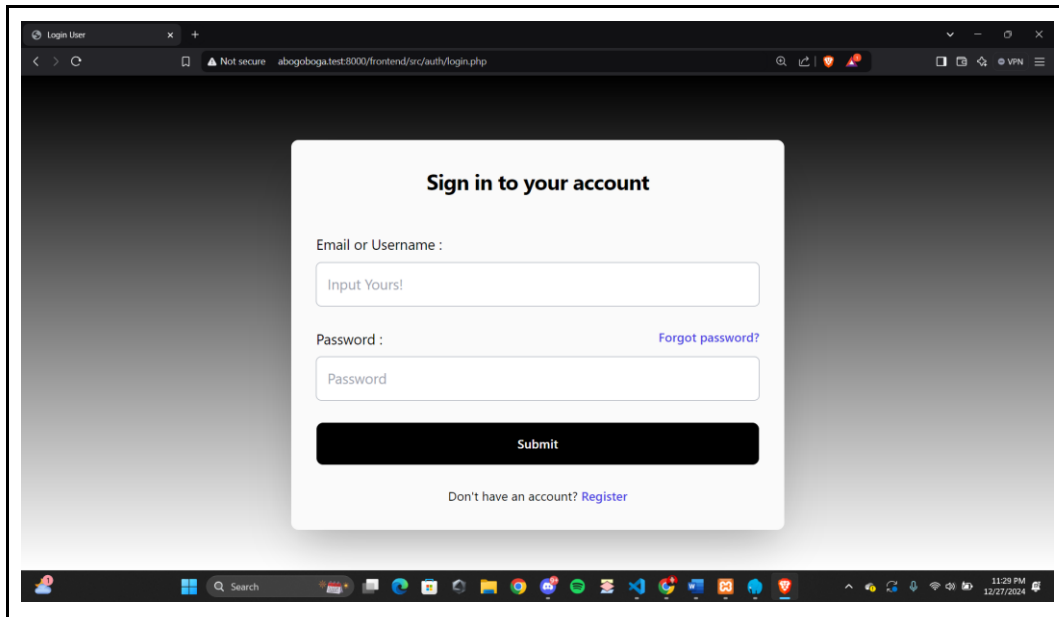
**Dosen Pengampu:**

Nama: Devie Rosa Anamisa. S.kom., M.kom.

NIP: 198411042008122003

**PRODI TEKNIK INFORMATIKA**  
**JURUSAN TEKNIK INFORMATIKA**  
**FAKULTAS TEKNIK**  
**UNIVERSITAS TRUNOJOYO MADURA**  
**2024**

## 1. Login ADMIN or USER (Client)



The screenshot shows a web browser window with the title "Login User". The address bar displays "abogoboga.test:8000/frontend/src/auth/login.php". The main content area features a white card with the heading "Sign in to your account". Below the heading, there are two input fields: "Email or Username :" and "Password :". The "Email or Username" field has a placeholder "Input Yours!". The "Password" field has a placeholder "Password" and a "Forgot password?" link to its right. Below the input fields is a black "Submit" button. At the bottom of the card, there is a link "Don't have an account? Register". The browser's taskbar at the bottom shows various application icons and the system clock indicating 11:29 PM on 12/27/2024.

Sign in to your account

Email or Username :  
Input Yours!

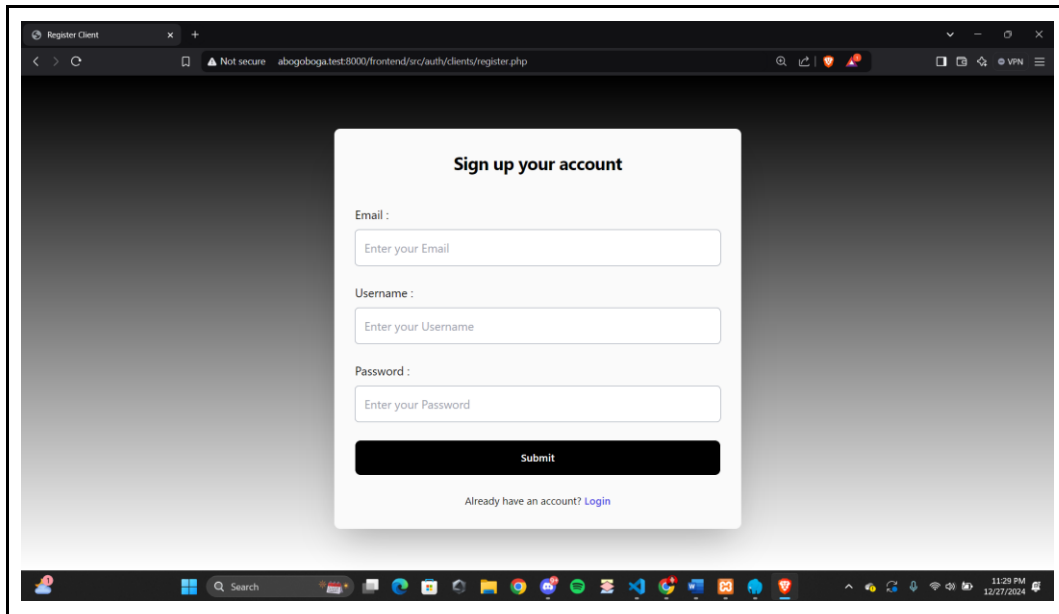
Password :  
Password

Forgot password?

Submit

Don't have an account? [Register](#)

## 2. USER (Client) Register



The screenshot shows a web browser window with the title "Register Client". The address bar displays "abogoboga.test:8000/frontend/src/auth/clients/register.php". The main content area features a white card with the heading "Sign up your account". Below the heading, there are three input fields: "Email :", "Username :", and "Password :". The "Email" field has a placeholder "Enter your Email". The "Username" field has a placeholder "Enter your Username". The "Password" field has a placeholder "Enter your Password". Below the input fields is a black "Submit" button. At the bottom of the card, there is a link "Already have an account? Login". The browser's taskbar at the bottom shows various application icons and the system clock indicating 11:29 PM on 12/27/2024.

Sign up your account

Email :  
Enter your Email

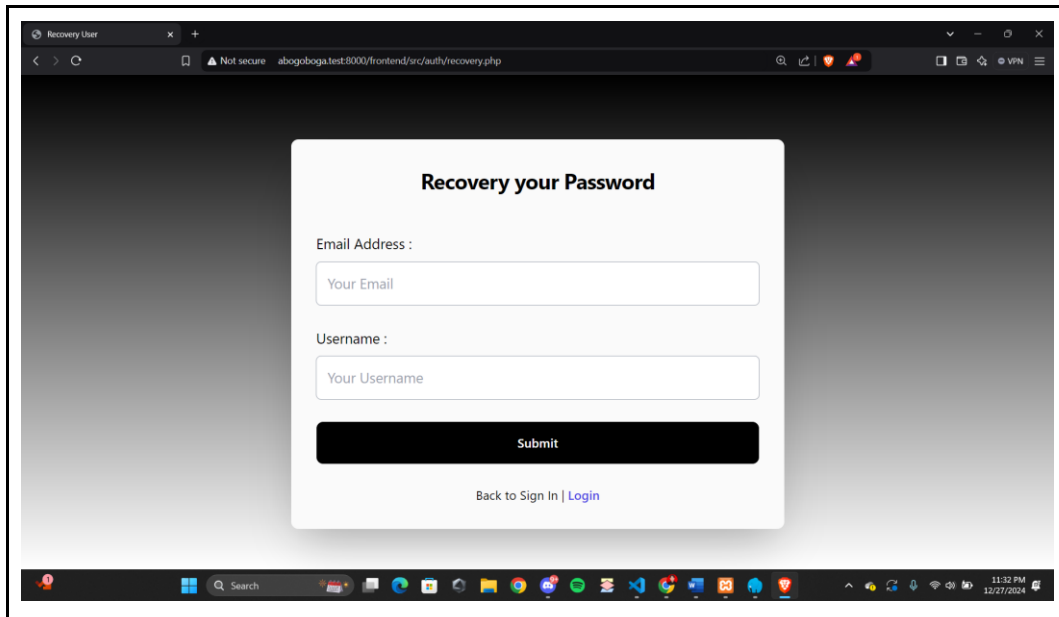
Username :  
Enter your Username

Password :  
Enter your Password

Submit

Already have an account? [Login](#)

### 3. Recovery ADMIN or Client Password



The screenshot shows a web browser window with the title 'Recovery User'. The address bar displays 'Not secure' and the URL 'abogoboga.test:8000/frontend/src/auth/recovery.php'. The main content area features a white card with the heading 'Recovery your Password'. Below the heading are two input fields: 'Email Address :' with a placeholder 'Your Email' and 'Username :' with a placeholder 'Your Username'. A black 'Submit' button is positioned below these fields. At the bottom of the card, there is a link 'Back to Sign In | Login'. The Windows taskbar at the bottom shows the time as 11:32 PM on 12/27/2024.

Recovery your Password

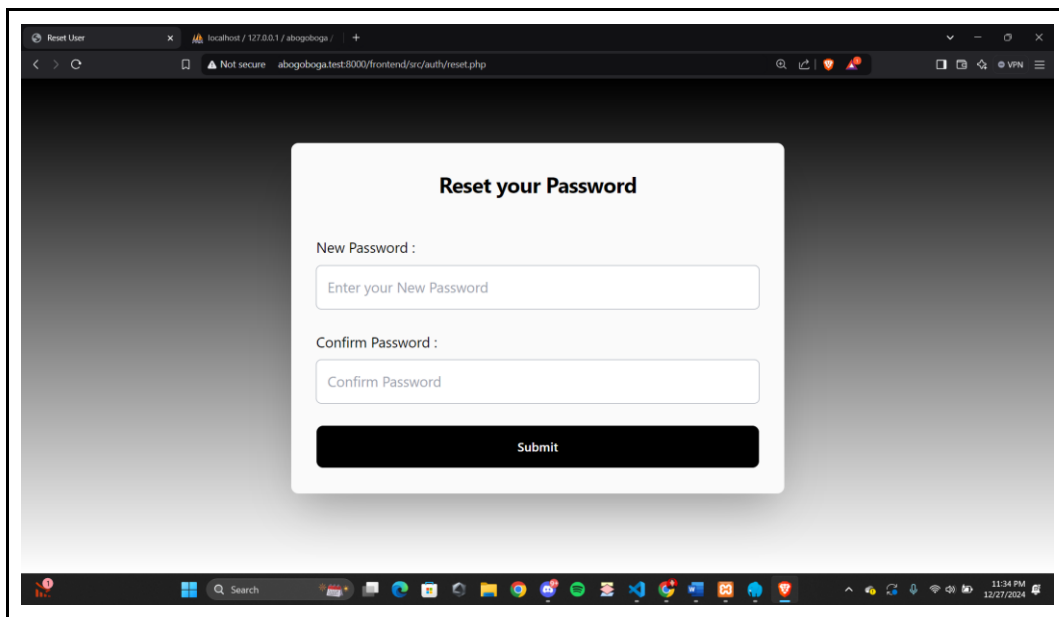
Email Address :

Username :

**Submit**

[Back to Sign In](#) | [Login](#)

### 4. Reset ADMIN or Client Password



The screenshot shows a web browser window with the title 'Reset User'. The address bar displays 'Not secure' and the URL 'abogoboga.test:8000/frontend/src/auth/reset.php'. The main content area features a white card with the heading 'Reset your Password'. Below the heading are two input fields: 'New Password :' with a placeholder 'Enter your New Password' and 'Confirm Password :' with a placeholder 'Confirm Password'. A black 'Submit' button is positioned below these fields. The Windows taskbar at the bottom shows the time as 11:34 PM on 12/27/2024.

Reset your Password

New Password :

Confirm Password :

**Submit**

## 5. ADMIN DASHBOARD

The Admin Dashboard for ABOGOBOGA displays the following summary cards:

- ABOGOBOGA Client**: 23 Total
- ABOGOBOGA Subscriber**: 5 Total
- Incoming Payments**: IDR 335.000
- Artists in Application**: 0 Total
- Albums in Application**: 0 Total
- Songs in Application**: 0 Total

The sidebar includes a user profile for Ridho (ADMIN), a main navigation menu (Home, User, Crud, Feedback, Subscribe, Premium), and additional settings (Setting, Logout).

## 6. CRUD ADMIN

The Admin Dashboard displays a table with user data:

No	Email	Username	Register in	Role	Activity	Action
1	230411100197@student.trunojoyo.ac.id	Ridho	2024-12-21	Admin	Online	<a href="#">Details</a> <a href="#">Edit</a> <a href="#">Deleted</a>
2	23041100172@student.trunojoyo.ac.id	Dicky	2024-12-21	Admin	Offline	<a href="#">Details</a> <a href="#">Edit</a> <a href="#">Deleted</a>
3	23041100176@student.trunojoyo.ac.id	Zulfri	2024-12-21	Admin	Offline	<a href="#">Details</a> <a href="#">Edit</a> <a href="#">Deleted</a>
4	23041100025@student.trunojoyo.ac.id	Roni	2024-12-21	Admin	Offline	<a href="#">Details</a> <a href="#">Edit</a> <a href="#">Deleted</a>

The sidebar includes a user profile for Ridho (ADMIN), a main navigation menu (Home, User, Crud, Feedback, Subscribe, Premium), and additional settings (Setting, Logout).

## 7. CRUD CLIENT

The screenshot shows the 'Client Dashboard' for 'ABOGOBOGA'. The interface includes a sidebar with navigation links (Home, User, Crud, Feedback, Subscribe, Premium) and additional settings (Setting, Logout). The main content area displays a table of clients with the following data:

No	Email	Username	Created At	Role	Activity	Action
1	imamGG99@gmail.com	ImamGG	2024-12-21	Client	Offline	<a href="#">Details</a> <a href="#">Delete</a>
2	mufid31@gmail.com	Mufid-031	2024-12-21	Client	Online	<a href="#">Details</a> <a href="#">Delete</a>
3	maulana17@gmail.com	Maul	2024-12-21	Client	Online	<a href="#">Details</a> <a href="#">Delete</a>
4	ubayd19@gmail.com	Ubayd	2024-12-21	Client	Offline	<a href="#">Details</a> <a href="#">Delete</a>
5	fahri71@gmail.com	Fahri	2024-12-21	Client	Offline	<a href="#">Details</a> <a href="#">Delete</a>

Below the table, there are pagination controls showing '1' (selected), '2', '3', '4', '5', and a 'Next' button.

## 8. CRUD FEEDBACK

The screenshot shows the 'Feedback Dashboard' for 'ABOGOBOGA'. The interface is similar to the client dashboard, with a sidebar and a main content area displaying a table of feedback entries. The table has the following data:

No	Email	Username	Criticism	Admin Reply	The Admin	Action
1	imamGG99@gmail.com	ImamGG	saran pakai react bang	siap salah!	Ridho	<a href="#">Reply</a> <a href="#">Edit</a> <a href="#">Delete</a>
2	mufid31@gmail.com	Mufid-031	pindah nestjs aja bang	langsung jadi backend sejati	Roni	<a href="#">Reply</a> <a href="#">Edit</a> <a href="#">Delete</a>
3	maulana17@gmail.com	Maul	info gacoan			<a href="#">Reply</a> <a href="#">Edit</a> <a href="#">Delete</a>
4	ubayd19@gmail.com	Ubayd	mending C++			<a href="#">Reply</a> <a href="#">Edit</a> <a href="#">Delete</a>
5	Hengki66@gmail.com	Hengki	flutter aja udah			<a href="#">Reply</a> <a href="#">Edit</a> <a href="#">Delete</a>

Below the table, there is a pagination control showing '1' (selected).

## 9. CRUD SUBSCRIBE

The screenshot shows the ABOGOBOGA Dashboard with the SUBSCRIBE page selected. The table lists subscribers with their details and premium status.

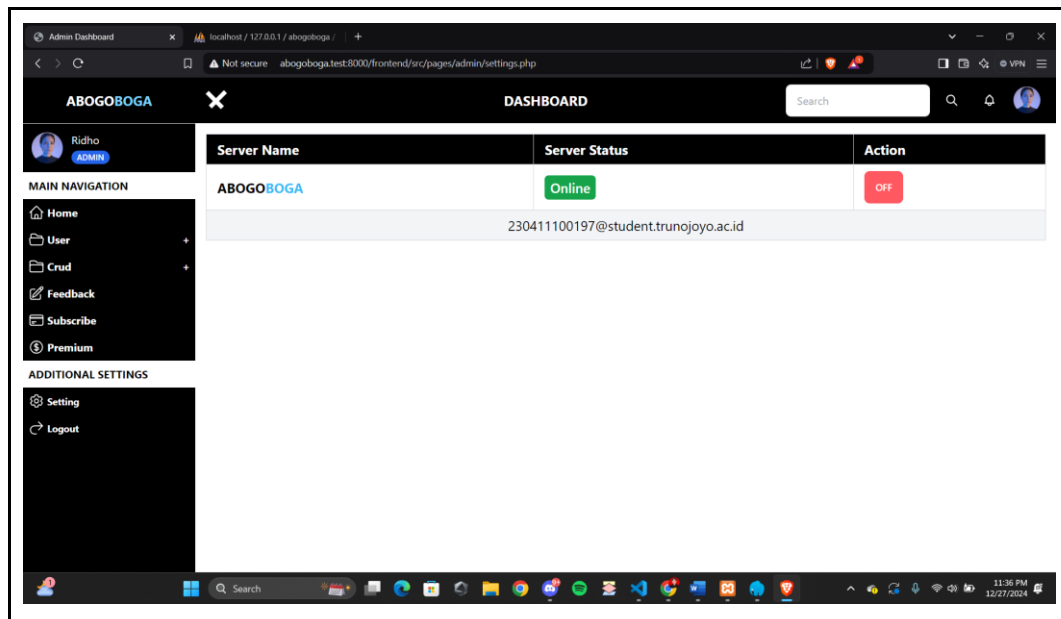
No	Subscriber	Premium Type	Start Date	End Date	Premium	Action
1	Hanif	MASTER	2024-12-21	2025-01-20	Active	<a href="#">Details</a> <a href="#">Delete</a>
2	Rohman	EXPERT	2024-12-21	2024-12-28	Active	<a href="#">Details</a> <a href="#">Delete</a>
3	Haikal	BASIC	2024-12-21	2024-12-22	Active	<a href="#">Details</a> <a href="#">Delete</a>
4	Hengki	MASTER	2024-12-21	2025-01-20	Active	<a href="#">Details</a> <a href="#">Delete</a>
5	Maul	MASTER	2024-12-22	2025-01-21	Active	<a href="#">Details</a> <a href="#">Delete</a>

## 10. CRUD PAYMENT

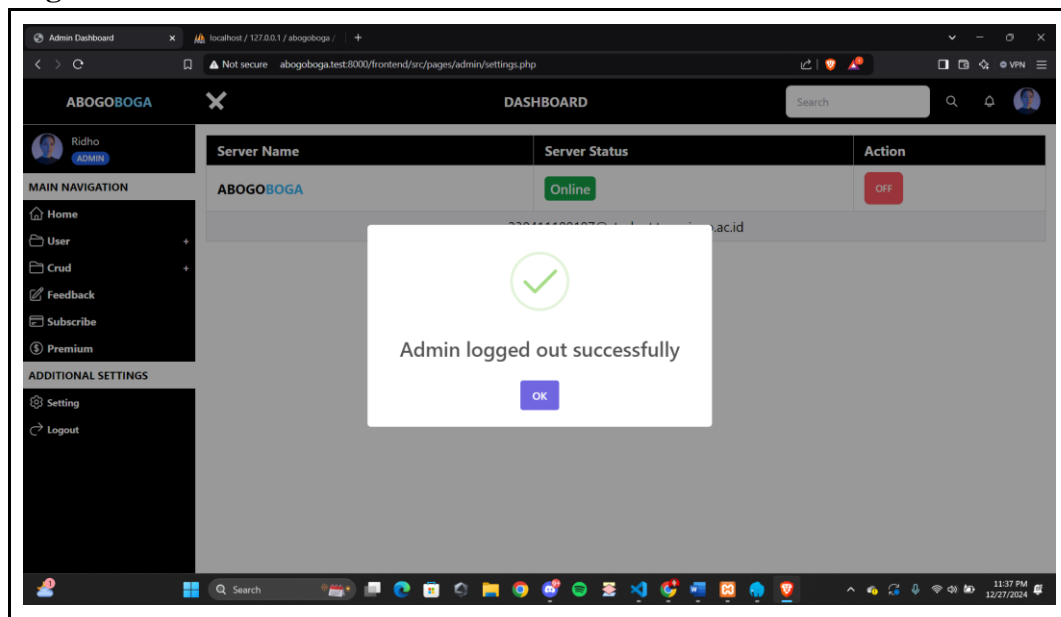
The screenshot shows the ABOGOBOGA Dashboard with the PAYMENT page selected. The table lists payments with their details and status.

No	Client Email	Nominal	Status	Pay Date	Action
1	hanifbrian12@gmail.com	Rp 100.000	SUCCESS	2024-12-21	<a href="#">Details</a> <a href="#">Delete</a>
2	rohman40@gmail.com	Rp 30.000	SUCCESS	2024-12-21	<a href="#">Details</a> <a href="#">Delete</a>
3	Haikal11@gmail.com	Rp 5.000	SUCCESS	2024-12-21	<a href="#">Details</a> <a href="#">Delete</a>
4	Hengki66@gmail.com	Rp 100.000	SUCCESS	2024-12-21	<a href="#">Details</a> <a href="#">Delete</a>
5	maulana17@gmail.com	Rp 100.000	SUCCESS	2024-12-22	<a href="#">Details</a> <a href="#">Delete</a>

## 11. Server Maintenance



## 12. Logout Features



### 13. Edit Profile

The screenshot shows a web browser window with the URL `localhost / 127.0.0.1 / abogoboga /` and the page path `abogoboga.test:8000/frontend/src/pages/client/settings/profile.php`. The page title is "Edit Profile". The header includes the "ABOGOBOGA" logo and a user profile icon with the text "Premium Feedback Settings". The main content area has the heading "Edit Profile" and the following fields:

- Email:**
- Username:**
- Password:**
- More Settings:** [More Settings](#)
- Save:**

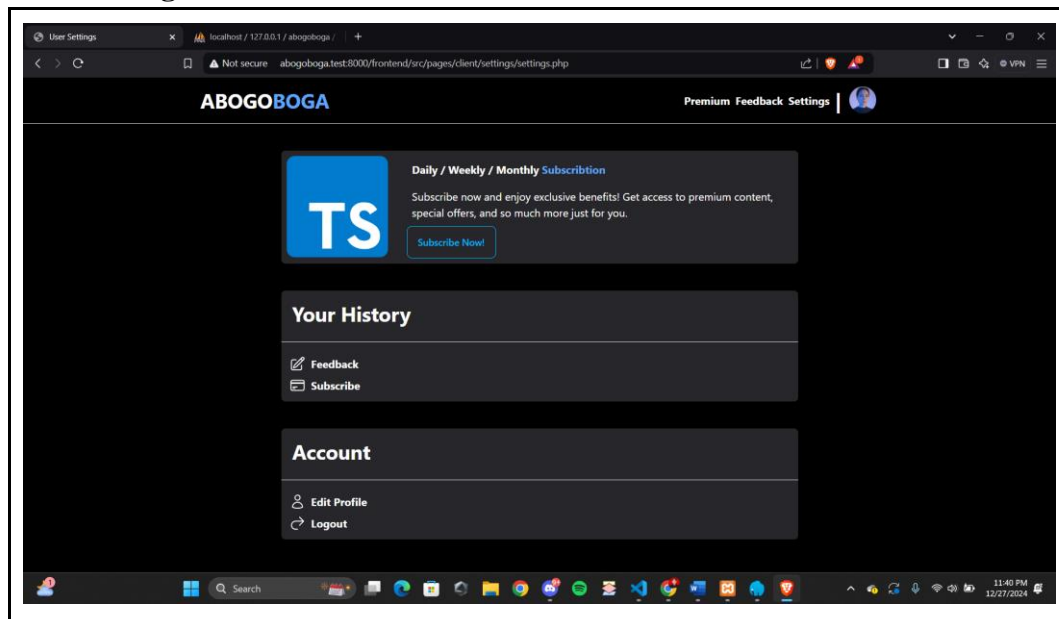
### 14. Edit Details (Profile USER)

The screenshot shows a web browser window with the URL `localhost / 127.0.0.1 / abogoboga /` and the page path `abogoboga.test:8000/frontend/src/pages/client/settings/details.php`. The page title is "Edit Details". The header includes the "ABOGOBOGA" logo and a user profile icon with the text "Premium Feedback Settings". The main content area has the heading "Edit Details" and the following fields:

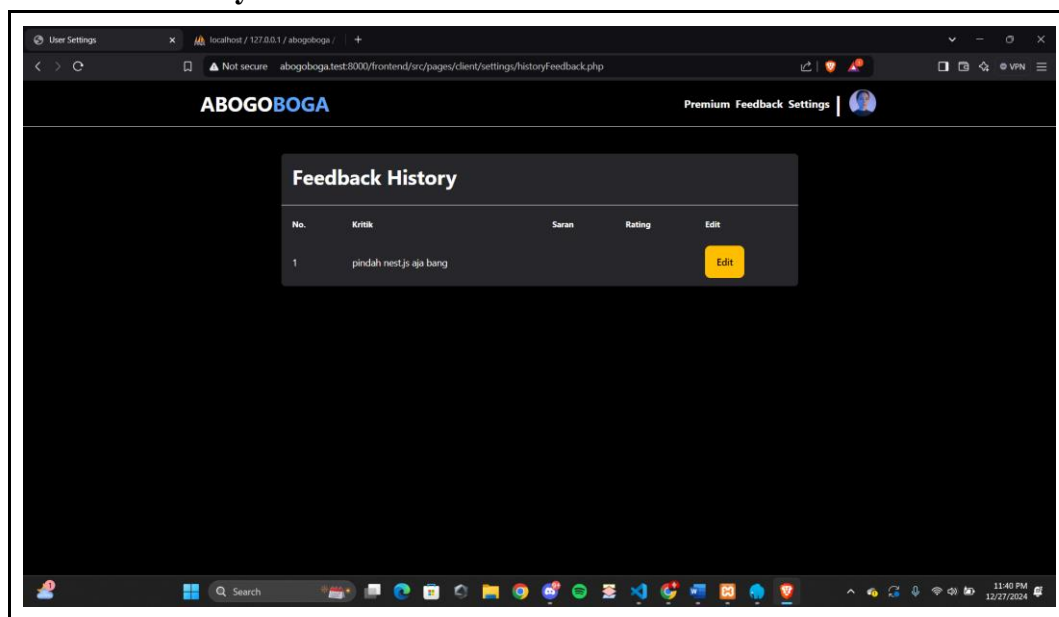
- Gender:** ☒ MAN ☐ WOMAN
- Birth Date:**
- Phone Number:**
- Profile Picture:**  No file chosen
- Save:**



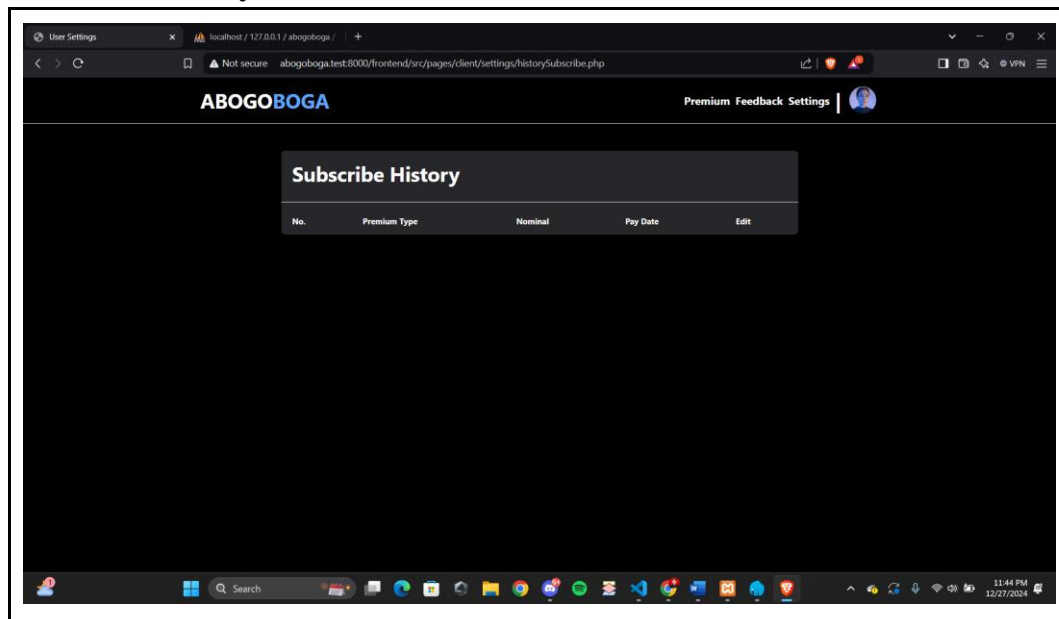
## 15. User Settings



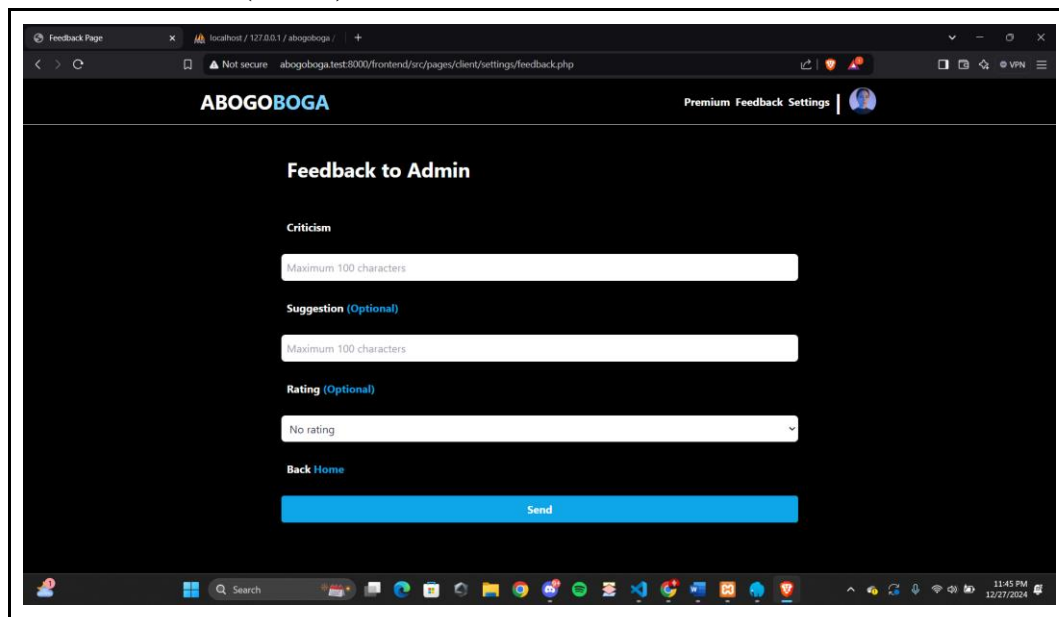
## 16. Feedback History



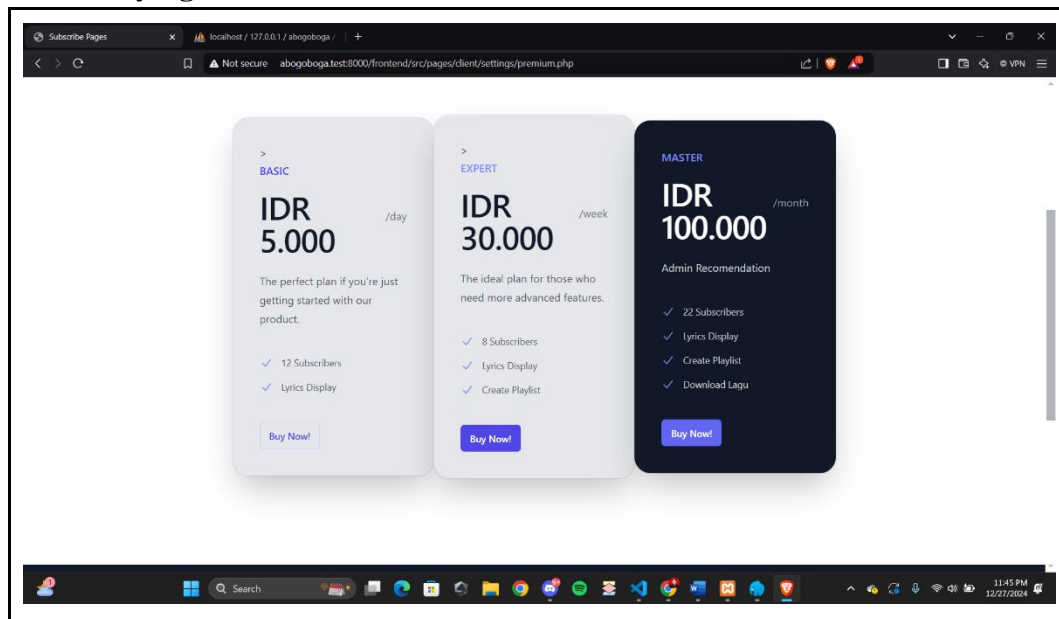
## 17. Subscribe History



## 18. Feedback USER (Client) to ADMIN



## 19. Client buying Premium Card



## 20. Client contact customer service

