

Gender

☐ Female

☐ Male

Product Category

☐ Beauty

☐ Clothing

☐ Electronics

Date

01/01/2023

01/01/2024

Age

☐ 18

☐ 19

☐ 20

☐ 21

Retail Sales Report

456K

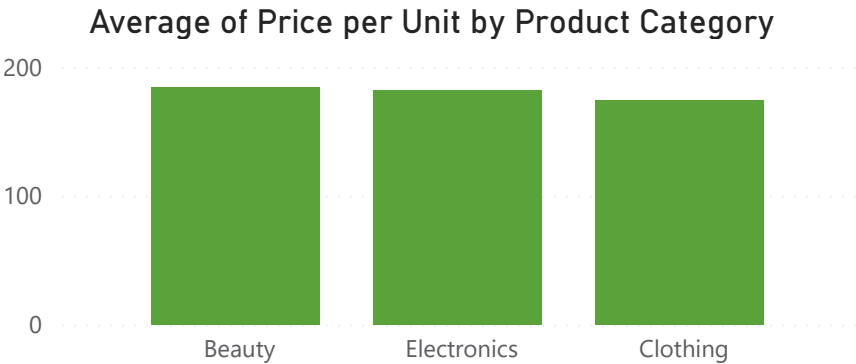
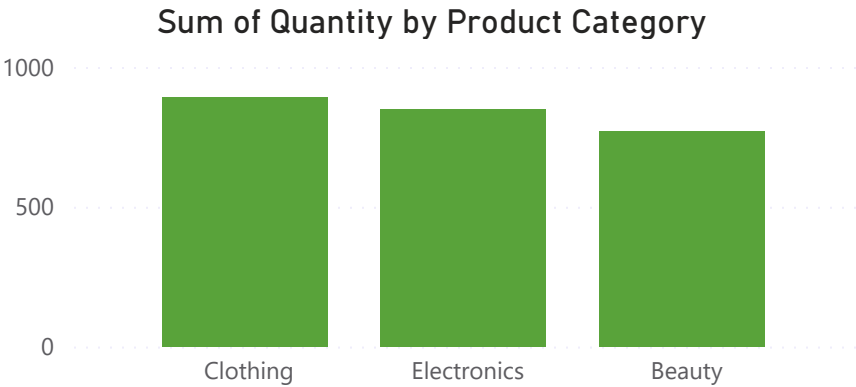
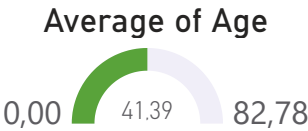
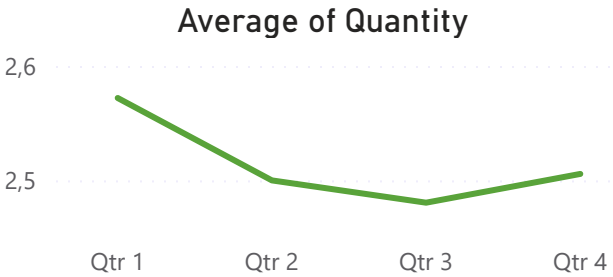
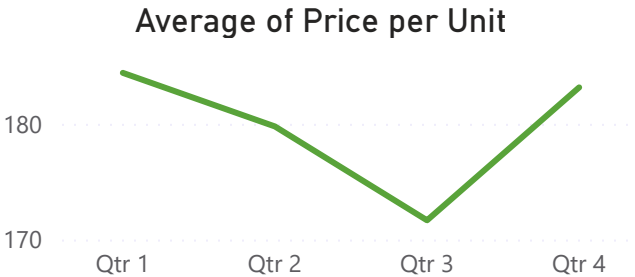
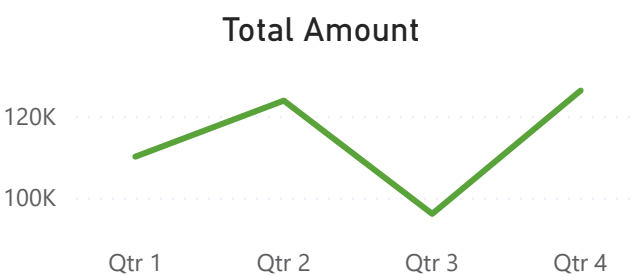
179,89

2,51

Total Amount

Average of Price per Unit

Average of Quantity



Customer ID	Year	Quarter	Month	Day	Gender	Sum of Price per Unit	Product Category
CUST015	2023	Qtr 1	January	16	Female	500	Electronics
CUST065	2023	Qtr 4	December	5	Male	500	Electronics
CUST072	2023	Qtr 2	May	23	Female	500	Electronics
CUST074	2023	Qtr 4	November	22	Female	500	Beauty
CUST089	2023	Qtr 4	October	1	Female	500	Electronics
Total						179890	