

	<b>Gap Adult</b>		<b>Cover Page</b>	
	<b>Master Style:</b>	<b>440719; SHORTS</b>	<b>Line Plan:</b>	Gap Womens Fit Bottoms SU18
	<b>Product Description:</b>	SOFT LT WT BRUSH JERSEY SHORT - Copy1	<b>Product Team:</b>	Gap Body Sport
	<b>Product Status:</b>	Adopted	<b>Product Type:</b>	Active Bottom
	<b>BOM #:</b>	000398181	<b>Tech Designer:</b>	Li, Eleanor
	<b>Sourcing Office:</b>		<b>Merch Number(s):</b>	( , );
	<b>Vendor:</b>	SAE-A TRADING CO., LTD (1002249)	<b>Vendor Collaboration:</b>	
	<b>Factory:</b>			

Tech Pack Summary

Tech Pack Comment

Sections Included

Section Name	Section Description	Status	Modified Date
How to Measure	Regular;	Final	Jan 12, 2018 2:54 PM PST
Measurement Chart	Regular;	Final	Jan 12, 2018 2:54 PM PST
QA All Sizes	Regular;	Final	Jan 12, 2018 2:54 PM PST
Jumps	Regular;	Final	Jan 12, 2018 2:54 PM PST
Sample Measurements Full	Regular;	Final	Jan 12, 2018 2:54 PM PST
Sketches			Aug 18, 2017 11:07 AM PDT

Native Files Included

Type	Description	File Name	File Size	Modified Date
Document	1st fit cmmts compressed	440719 Fit1.doc	323.0 kB	Jan 16, 2018 8:47 AM PST

	<b>Gap Adult</b>				<b>Measurement Chart - Regular;</b>			
	<b>Master Style:</b> 440719; SHORTS <b>Product Description:</b> SOFT LT WT BRUSH JERSEY SHORT - Copy1 <b>Product Status:</b> Adopted <b>BOM #:</b> 000398181		<b>Line Plan:</b> Gap Womens Fit Bottoms SU18 <b>Product Team:</b> Gap Body Sport <b>Product Type:</b> Active Bottom <b>Tech Designer:</b> Li, Eleanor		<b>Flow:</b> MAY <b>Area:</b> GS <b>Theme:</b> STUDIO <b>Designer:</b> Bang, Liz			
	<b>Sourcing Office:</b> <b>Vendor:</b> SAE-A TRADING CO., LTD (1002249) <b>Factory:</b>		<b>Merch Number(s):</b> ( , );		<b>Vendor Collaboration:</b>			
	<b>Grade Rule:</b> Gap Womens Knit Bottoms Alpha Base Size S 2017 XXXS-XXL Knit Machine; XXXS - XXL; Base (S)		<b>Block:</b>		<b>MC Last Mod:</b> Jan 12, 2018 2:54 PM PST <b>MC Status:</b> Final			
	<b>Comments:</b> Same style as 377718 Soft Brush Jersey Short				<b>UOM:</b> Inches			

POM	Description	Add'l Comments	Variation	QC	Tol(-)	Tol(+)	XXS	XS	S	M	L	XL	XXL			
1186	Straight Waistband		Relaxed	Y	1/2	1/2	13 5/8	14 1/2	15 1/2	16 1/2	18	20	22			
1187	Waist Extended			Y	1/2	1/2	16 5/8	17 1/2	18 1/2	19 1/2	21	23	25			
1185	Waistband Height				1/8	1/8	2	2	2	2	2	2	2			
1356	Front Rise to Top Edge			Y	1/4	1/4	9 1/4	9 3/4	10 1/4	10 3/4	11 1/4	12	12 3/4			
1357	Back Rise to Top Edge			Y	1/4	1/4	13 3/4	14 1/4	14 3/4	15 1/2	16 5/8	17 7/8	19 3/8			
1210	Hip Position from Top Edge		Low Hip		0	0	5 1/4	5 1/2	5 3/4	6	6 1/4	6 5/8	7			
1215	Low Hip 3-Point Measurement				1/2	1/2	17 1/2	18 1/2	19 1/2	20 1/2	22	23 3/4	25 3/4			
1258	Bottom Opening Straight		Inseam <5	Y	1/4	1/4	10 3/4	11 1/2	12 1/4	13	14 1/8	15 3/8	16 5/8			
1384	Inseam		Short	Y	1/2	1/2	3 1/2	3 1/2	3 1/2	3 1/2	3 1/2	3 1/2	3 1/2			
1590	Pocket Opening Horizontal Along Waist		Slant		1/8	1/8	1 1/2	1 1/2	1 1/2	1 1/2	1 5/8	1 3/4	1 3/4			
1591	Pocket Opening Vertical Along Sideseam		Slant		1/8	1/8	5	5	5	5	5 1/4	5 1/2	5 1/2			
1565	Pocket Height at Center		Front		1/8	1/8	6 3/4	6 3/4	7	7	7 1/4	7 1/2	7 3/4			
1567	Pocket Width at Top		Front		1/8	1/8	3 1/2	3 3/4	4	4	4 1/4	4 1/2	4 1/2			
1438	Drawcord Length	Total			1	1	50 1/4	52	54	56	59	63	67			
1450	Distance between Eyelets/Grommets/ Buttonholes				1/4	1/4	1 1/2	1 1/2	1 1/2	1 1/2	1 1/2	1 1/2	1 1/2			
1538	Vent/slit Length				1/4	1/4	1 1/2	1 1/2	1 1/2	1 1/2	1 1/2	1 1/2	1 1/2			

	<b>Gap Adult</b>				<b>QA All Sizes - Regular;</b>			
	<b>Master Style:</b>	<b>440719; SHORTS</b>	<b>Line Plan:</b>	Gap Womens Fit Bottoms SU18	<b>Flow:</b>	MAY		
	<b>Product Description:</b>	SOFT LT WT BRUSH JERSEY SHORT - Copy1	<b>Product Team:</b>	Gap Body Sport	<b>Area:</b>	GS		
	<b>Product Status:</b>	Adopted	<b>Product Type:</b>	Active Bottom	<b>Theme:</b>	STUDIO		
	<b>BOM #:</b>	000398181	<b>Tech Designer:</b>	Li, Eleanor	<b>Designer:</b>	Bang, Liz		
<b>Sourcing Office:</b>				<b>Merch Number(s):</b> ( , );		<b>Vendor Collaboration:</b>		
<b>Vendor:</b>	SAE-A TRADING CO., LTD (1002249)							
<b>Factory:</b>								
<b>Grade Rule:</b>	Gap Womens Knit Bottoms Alpha Base Size S 2017 XXXS-XXL Knit Machine; XXXS - XXL; Base (S)		<b>Block:</b>			<b>MC Last Mod:</b>	Jan 12, 2018 2:54 PM PST	
<b>Comments:</b>	Same style as 377718 Soft Brush Jersey Short				<b>MC Status:</b>	Final		
					<b>UOM:</b>	Inches		

Set A															
POM	Description	Add'l Comments	Variation	QC	Tol(-)	Tol(+)	XXS		XS		S		M		L
1186	Straight Waistband		Relaxed	Y	1/2	1/2	13 5/8		14 1/2		15 1/2		16 1/2		18
1187	Waist Extended			Y	1/2	1/2	16 5/8		17 1/2		18 1/2		19 1/2		21
1185	Waistband Height				1/8	1/8	2		2		2		2		2
1356	Front Rise to Top Edge			Y	1/4	1/4	9 1/4		9 3/4		10 1/4		10 3/4		11 1/4
1357	Back Rise to Top Edge			Y	1/4	1/4	13 3/4		14 1/4		14 3/4		15 1/2		16 5/8
1210	Hip Position from Top Edge		Low Hip		0	0	5 1/4		5 1/2		5 3/4		6		6 1/4
1215	Low Hip 3-Point Measurement				1/2	1/2	17 1/2		18 1/2		19 1/2		20 1/2		22
1258	Bottom Opening Straight		Inseam <5	Y	1/4	1/4	10 3/4		11 1/2		12 1/4		13		14 1/8
1384	Inseam		Short	Y	1/2	1/2	3 1/2		3 1/2		3 1/2		3 1/2		3 1/2
1590	Pocket Opening Horizontal Along Waist		Slant		1/8	1/8	1 1/2		1 1/2		1 1/2		1 1/2		1 5/8
1591	Pocket Opening Vertical Along Sideseam		Slant		1/8	1/8	5		5		5		5		5 1/4
1565	Pocket Height at Center		Front		1/8	1/8	6 3/4		6 3/4		7		7		7 1/4
1567	Pocket Width at Top		Front		1/8	1/8	3 1/2		3 3/4		4		4		4 1/4
1438	Drawcord Length	Total			1	1	50 1/4		52		54		56		59
1450	Distance between Eyelets/Grommets/ Buttonholes				1/4	1/4	1 1/2		1 1/2		1 1/2		1 1/2		1 1/2
1538	Vent/slit Length				1/4	1/4	1 1/2		1 1/2		1 1/2		1 1/2		1 1/2



**Gap Adult**

**Master Style:** 440719; SHORTS  
**Product Description:** SOFT LT WT BRUSH JERSEY SHORT - Copy1  
**Product Status:** Adopted  
**BOM #:** 000398181

**Line Plan:** Gap Womens Fit Bottoms SU18  
**Product Team:** Gap Body Sport  
**Product Type:** Active Bottom  
**Tech Designer:** Li, Eleanor

**Flow:** MAY  
**Area:** GS  
**Theme:** STUDIO  
**Designer:** Bang, Liz

**Sourcing Office:**  
**Vendor:** SAE-A TRADING CO., LTD (1002249)  
**Factory:**

**Merch Number(s):** ( , );  
**Vendor Collaboration:**

**Grade Rule:** Gap Womens Knit Bottoms Alpha Base  
 Size S 2017 XXXS-XXL  
 Knit Machine; XXXS - XXL; Base (S)  
**Block:**  
**MC Last Mod:** Jan 12, 2018 2:54 PM PST  
**MC Status:** Final  
**UOM:** Inches

**Comments:** Same style as 377718 Soft Brush Jersey Short

Set B												
POM	Description	Add'l Comments	Variation	QC	Tol(-)	Tol(+)	XL		XXL			
1186	Straight Waistband		Relaxed	Y	1/2	1/2	20		22			
1187	Waist Extended			Y	1/2	1/2	23		25			
1185	Waistband Height				1/8	1/8	2		2			
1356	Front Rise to Top Edge			Y	1/4	1/4	12		12 3/4			
1357	Back Rise to Top Edge			Y	1/4	1/4	17 7/8		19 3/8			
1210	Hip Position from Top Edge		Low Hip		0	0	6 5/8		7			
1215	Low Hip 3-Point Measurement				1/2	1/2	23 3/4		25 3/4			
1258	Bottom Opening Straight		Inseam <5	Y	1/4	1/4	15 3/8		16 5/8			
1384	Inseam		Short	Y	1/2	1/2	3 1/2		3 1/2			
1590	Pocket Opening Horizontal Along Waist		Slant		1/8	1/8	1 3/4		1 3/4			
1591	Pocket Opening Vertical Along Sideseam		Slant		1/8	1/8	5 1/2		5 1/2			
1565	Pocket Height at Center		Front		1/8	1/8	7 1/2		7 3/4			
1567	Pocket Width at Top		Front		1/8	1/8	4 1/2		4 1/2			
1438	Drawcord Length	Total			1	1	63		67			
1450	Distance between Eyelets/Grommets/ Buttonholes				1/4	1/4	1 1/2		1 1/2			
1538	Vent/slit Length				1/4	1/4	1 1/2		1 1/2			




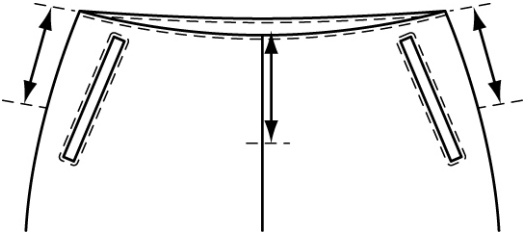
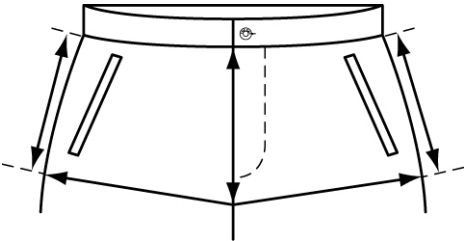
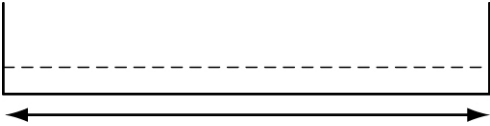
	Gap Adult				Jumps - Regular;								
	<b>Master Style:</b>		440719; SHORTS		<b>Line Plan:</b>		Gap Womens Fit Bottoms SU18		<b>Flow:</b>		MAY		
	<b>Product Description:</b>		SOFT LT WT BRUSH JERSEY SHORT - Copy1		<b>Product Team:</b>		Gap Body Sport		<b>Area:</b>		GS		
	<b>Product Status:</b>		Adopted		<b>Product Type:</b>		Active Bottom		<b>Theme:</b>		STUDIO		
	<b>BOM #:</b>		000398181		<b>Tech Designer:</b>		Li, Eleanor		<b>Designer:</b>		Bang, Liz		
	<b>Sourcing Office:</b>				<b>Merch Number(s):</b> ( , );				<b>Vendor Collaboration:</b>				
	<b>Vendor:</b>		SAE-A TRADING CO., LTD (1002249)										
	<b>Factory:</b>												
<b>Grade Rule:</b>		Gap Womens Knit Bottoms Alpha Base Size S 2017 XXXS-XXL Knit Machine; XXXS - XXL; Base (S)				<b>Block:</b>				<b>MC Last Mod:</b>		Jan 12, 2018 2:54 PM PST	
										<b>MC Status:</b>		Final	
<b>Comments:</b>		Same style as 377718 Soft Brush Jersey Short								<b>UOM:</b>		Inches	

POM	Description	Add'l Comments	Variation	QC	Tol(-)	Tol(+)	XXXS	XXS	XS	S	M	L	XL	XXL		
1186	Straight Waistband		Relaxed	Y	1/2	1/2	-3/4	-7/8	-1	15 1/2	1	1 1/2	2	2		
1187	Waist Extended			Y	1/2	1/2	-3/4	-7/8	-1	18 1/2	1	1 1/2	2	2		
1185	Waistband Height				1/8	1/8	0	0	0	2	0	0	0	0		
1356	Front Rise to Top Edge			Y	1/4	1/4	-1/2	-1/2	-1/2	10 1/4	1/2	1/2	3/4	3/4		
1357	Back Rise to Top Edge			Y	1/4	1/4	-1/2	-1/2	-1/2	14 3/4	3/4	1 1/8	1 1/4	1 1/2		
1210	Hip Position from Top Edge		Low Hip		0	0	-1/4	-1/4	-1/4	5 3/4	1/4	1/4	3/8	3/8		
1215	Low Hip 3-Point Measurement				1/2	1/2	-1	-1	-1	19 1/2	1	1 1/2	1 3/4	2		
1258	Bottom Opening Straight		Inseam <5	Y	1/4	1/4	-3/4	-3/4	-3/4	12 1/4	3/4	1 1/8	1 1/4	1 1/4		
1384	Inseam		Short	Y	1/2	1/2	0	0	0	3 1/2	0	0	0	0		
1590	Pocket Opening Horizontal Along Waist		Slant		1/8	1/8	0	0	0	1 1/2	0	1/8	1/8	0		
1591	Pocket Opening Vertical Along Sideseam		Slant		1/8	1/8	0	0	0	5	0	1/4	1/4	0		
1565	Pocket Height at Center		Front		1/8	1/8	0	0	-1/4	7	0	1/4	1/4	1/4		
1567	Pocket Width at Top		Front		1/8	1/8	0	-1/4	-1/4	4	0	1/4	1/4	0		
1438	Drawcord Length	Total			1	1	-1 1/2	-1 3/4	-2	54	2	3	4	4		
1450	Distance between Eyelets/Grommets/ Buttonholes				1/4	1/4	0	0	0	1 1/2	0	0	0	0		
1538	Vent/slit Length				1/4	1/4	0	0	0	1 1/2	0	0	0	0		

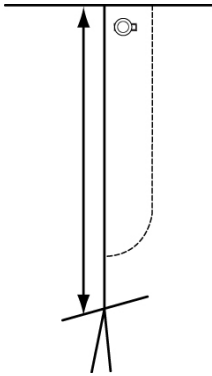
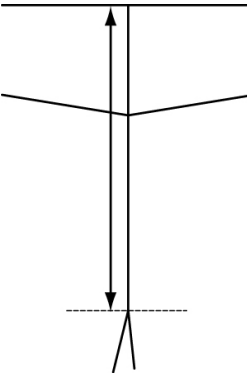
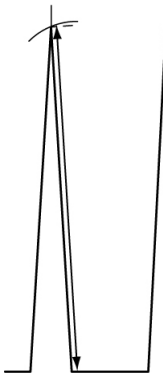
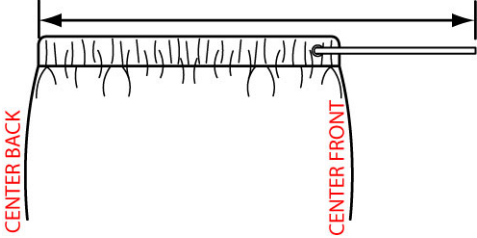

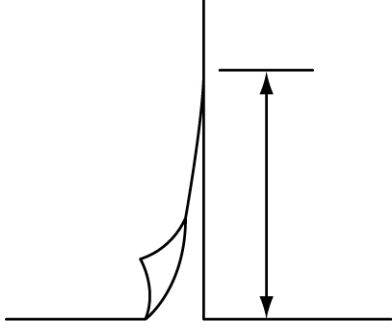
	Gap Adult		Sample Measurements Full - Regular;				
	<b>Master Style:</b>	440719; SHORTS	<b>Line Plan:</b>	Gap Womens Fit Bottoms SU18	<b>Flow:</b>	MAY	
	<b>Product Description:</b>	SOFT LT WT BRUSH JERSEY SHORT - Copy1	<b>Product Team:</b>	Gap Body Sport	<b>Area:</b>	GS	
	<b>Product Status:</b>	Adopted	<b>Product Type:</b>	Active Bottom	<b>Theme:</b>	STUDIO	
	<b>BOM #:</b>	000398181	<b>Tech Designer:</b>	Li, Eleanor	<b>Designer:</b>	Bang, Liz	
	<b>Sourcing Office:</b>		<b>Merch Number(s):</b> ( , );		<b>Vendor Collaboration:</b>		
	<b>Vendor:</b>	SAE-A TRADING CO., LTD (1002249)					
<b>Factory:</b>							
<b>Grade Rule:</b>	Gap Womens Knit Bottoms Alpha Base Size S 2017 XXXS-XXL Knit Machine; XXXS - XXL; Base (S)	<b>Block:</b>				<b>MC Last Mod:</b>	Jan 12, 2018 2:54 PM PST
						<b>MC Status:</b>	Final
<b>Comments:</b>	Same style as 377718 Soft Brush Jersey Short					<b>UOM:</b>	Inches

							SAE-A TRADING CO., LTD - 1.0 - 1st fit( sz S )				
POM	Description	Add'l Comments	Variation	QC	Tol(-)	Tol(+)	Spec	Supplier	HQ	Diff	Revise To
1186	Straight Waistband		Relaxed	Y	1/2	1/2	15 1/2		15 1/4	-1/4	
1187	Waist Extended			Y	1/2	1/2	18 1/2		18 1/2	0	
1185	Waistband Height				1/8	1/8	2		2	0	
1356	Front Rise to Top Edge			Y	1/4	1/4	10 1/4		10 1/4	0	
1357	Back Rise to Top Edge			Y	1/4	1/4	14 3/4		14 3/4	0	
1210	Hip Position from Top Edge		Low Hip		0	0	5 3/4		5 3/4	0	
1215	Low Hip 3-Point Measurement				1/2	1/2	19 1/2		19 1/4	-1/4	
1258	Bottom Opening Straight		Inseam <5	Y	1/4	1/4	12 1/4		12	-1/4	
1384	Inseam		Short	Y	1/2	1/2	3 1/2		3 1/2	0	
1590	Pocket Opening Horizontal Along Waist		Slant		1/8	1/8	1 1/2		1 1/2	0	
1591	Pocket Opening Vertical Along Sideseam		Slant		1/8	1/8	5		5	0	
1565	Pocket Height at Center		Front		1/8	1/8	7		7	0	
1567	Pocket Width at Top		Front		1/8	1/8	4		4	0	
1438	Drawcord Length	Total			1	1	56		56	0	54
1450	Distance between Eyelets/Grommets/ Buttonholes				1/4	1/4	1 1/2		1 1/2	0	
1538	Vent/slit Length				1/4	1/4	1 1/2		1 1/2	0	

	<b>Gap Adult</b>		<b>How to Measure - Regular;</b>	
	<b>Master Style:</b> 440719; SHORTS <b>Product Description:</b> SOFT LT WT BRUSH JERSEY SHORT - Copy1 <b>Product Status:</b> Adopted <b>BOM #:</b> 000398181		<b>Line Plan:</b> Gap Womens Fit Bottoms SU18 <b>Product Team:</b> Gap Body Sport <b>Product Type:</b> Active Bottom <b>Tech Designer:</b> Li, Eleanor	
	<b>Sourcing Office:</b> <b>Vendor:</b> SAE-A TRADING CO., LTD (1002249) <b>Factory:</b>		<b>Merch Number(s):</b> ( , );	
	<b>Grade Rule:</b> Gap Womens Knit Bottoms Alpha Base Size S 2017 XXXS-XXL Knit Machine; XXXS - XXL; Base (S)		<b>Block:</b> (r)	
	<b>Comments:</b> Same style as 377718 Soft Brush Jersey Short		<b>MC Last Mod:</b> Jan 12, 2018 2:54 PM PST <b>MC Status:</b> Final <b>UOM:</b> Inches	

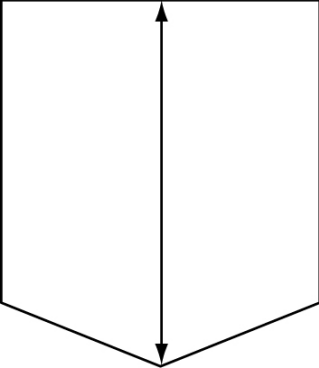
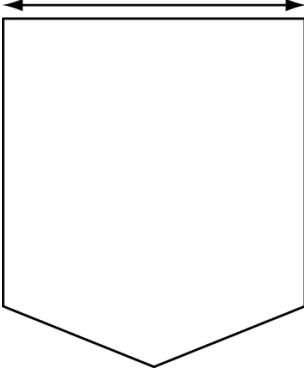


<b>1185; Waistband Height</b>    Measure from top edge to bottom edge/seam of waistband.	<b>1186; Straight Waistband</b>    Line up front and back top edges of waistband to form a straight line. Measure through the center of band from edge to edge.	<b>1187; Waist Extended</b>    Line up front and back top edges of band. Stretch to maximum and measure through the center of band from edge to edge.
<b>1210; Hip Position from Top Edge</b>    Measure down specified distance from top edge of waist at side along folded edge, and at center front where applicable.	<b>1215; Low Hip 3-Point Measurement</b>    With waist falling in its natural position, lay the garment flat across the hip. At specified hip position, measure from side edge to center front to side edge, with pleats open. Top edge of tape should be placed at the low hip position.	<b>1258; Bottom Opening Straight</b>    Measure straight at bottom of garment edge to edge with vents closed. On uneven hems measure straight at shortest hem.

	<b>Gap Adult</b>		<b>How to Measure - Regular;</b>	
	<b>Master Style:</b> 440719; SHORTS <b>Product Description:</b> SOFT LT WT BRUSH JERSEY SHORT - Copy1 <b>Product Status:</b> Adopted <b>BOM #:</b> 000398181		<b>Line Plan:</b> Gap Womens Fit Bottoms SU18 <b>Product Team:</b> Gap Body Sport <b>Product Type:</b> Active Bottom <b>Tech Designer:</b> Li, Eleanor	
	<b>Sourcing Office:</b> <b>Vendor:</b> SAE-A TRADING CO., LTD (1002249) <b>Factory:</b>		<b>Merch Number(s):</b> ( , );	
	<b>Grade Rule:</b> Gap Womens Knit Bottoms Alpha Base Size S 2017 XXXS-XXL Knit Machine; XXXS - XXL; Base (S)		<b>Block:</b> (r)	
	<b>Comments:</b> Same style as 377718 Soft Brush Jersey Short		<b>Flow:</b> MAY <b>Area:</b> GS <b>Theme:</b> STUDIO <b>Designer:</b> Bang, Liz <b>Vendor Collaboration:</b> <b>MC Last Mod:</b> Jan 12, 2018 2:54 PM PST <b>MC Status:</b> Final <b>UOM:</b> Inches	

<b>1356; Front Rise to Top Edge</b>  <p>Measure from top edge of waist along front rise to inseam join. This measurement includes the waistband. (Refer to HTM guidelines for garments with fell stitching)</p>	<b>1357; Back Rise to Top Edge</b>  <p>Measure from top edge of waist along back rise to inseam join. This measurement includes the waistband. (Refer to HTM guidelines for garments with fell stitching)</p>	<b>1384; Inseam</b>  <p>Measure from rise seam to bottom of leg opening following shape of the inseam. (Refer to HTM guidelines for garments with fell stitching at the rise).</p>
<b>1438; Drawcord Length</b>  <p>Measure drawcord extended from center back to end of drawcord tips. For kids 2 piece drawcord: Measure from sideseam to end.</p>	<b>1450; Distance between Eyelets/Grommets/Buttonholes</b>  <p>Measure the distance specified on the GSS from the center of eyelet/grommet/buttonhole to the center of eyelet/grommet/buttonhole.</p>	<b>1538; Vent/slit Length</b>  <p>Measure from bottom edge of garment to top of vent/slit opening.</p>



	Gap Adult				How to Measure - Regular;	
	<b>Master Style:</b>	440719; SHORTS	<b>Line Plan:</b>	Gap Womens Fit Bottoms SU18	<b>Flow:</b>	MAY
	<b>Product Description:</b>	SOFT LT WT BRUSH JERSEY SHORT - Copy1	<b>Product Team:</b>	Gap Body Sport	<b>Area:</b>	GS
	<b>Product Status:</b>	Adopted	<b>Product Type:</b>	Active Bottom	<b>Theme:</b>	STUDIO
	<b>BOM #:</b>	000398181	<b>Tech Designer:</b>	Li, Eleanor	<b>Designer:</b>	Bang, Liz
	<b>Sourcing Office:</b>		<b>Merch Number(s):</b>	( , );	<b>Vendor Collaboration:</b>	
	<b>Vendor:</b>	SAE-A TRADING CO., LTD (1002249)				
<b>Factory:</b>						
<b>Grade Rule:</b>	Gap Womens Knit Bottoms Alpha Base Size S 2017 XXXS-XXL Knit Machine; XXXS - XXL; Base (S)	<b>Block:</b>	(r)	<b>MC Last Mod:</b>	Jan 12, 2018 2:54 PM PST	
<b>Comments:</b>	Same style as 377718 Soft Brush Jersey Short			<b>MC Status:</b>	Final	
				<b>UOM:</b>	Inches	

<b>1565; Pocket Height at Center</b>  <p>Measure from top edge to bottom edge at center.</p>	<b>1567; Pocket Width at Top</b>  <p>Measure from edge to edge at top.</p>	<b>1590; Pocket Opening Horizontal Along Waist</b>  <p>Measure along waist seam from sideseam to pocket opening edge. Where there is elastic, measure with elastic stretched to maximum.</p>
<b>1591; Pocket Opening Vertical Along Sideseam</b>  <p>Measure along sideseam from waist seam to pocket opening edge. Where there is no waistband, measure from top edge of waist.</p>		

## Gap Adult

## Sketches - Front

Master Style: 440719; SHORTS

Product Description: SOFT LT WT BRUSH JERSEY SHORT

-Copy1

Product Status: Adopted

Line Plan: Gap Womens Fit Bottoms SU18

Product Team: Gap Body Sport

Product Type: Active Bottom

Flow: MAY

Area: GS

Theme: STUDIO

Sourcing Office:

Merch Number(s): (, );

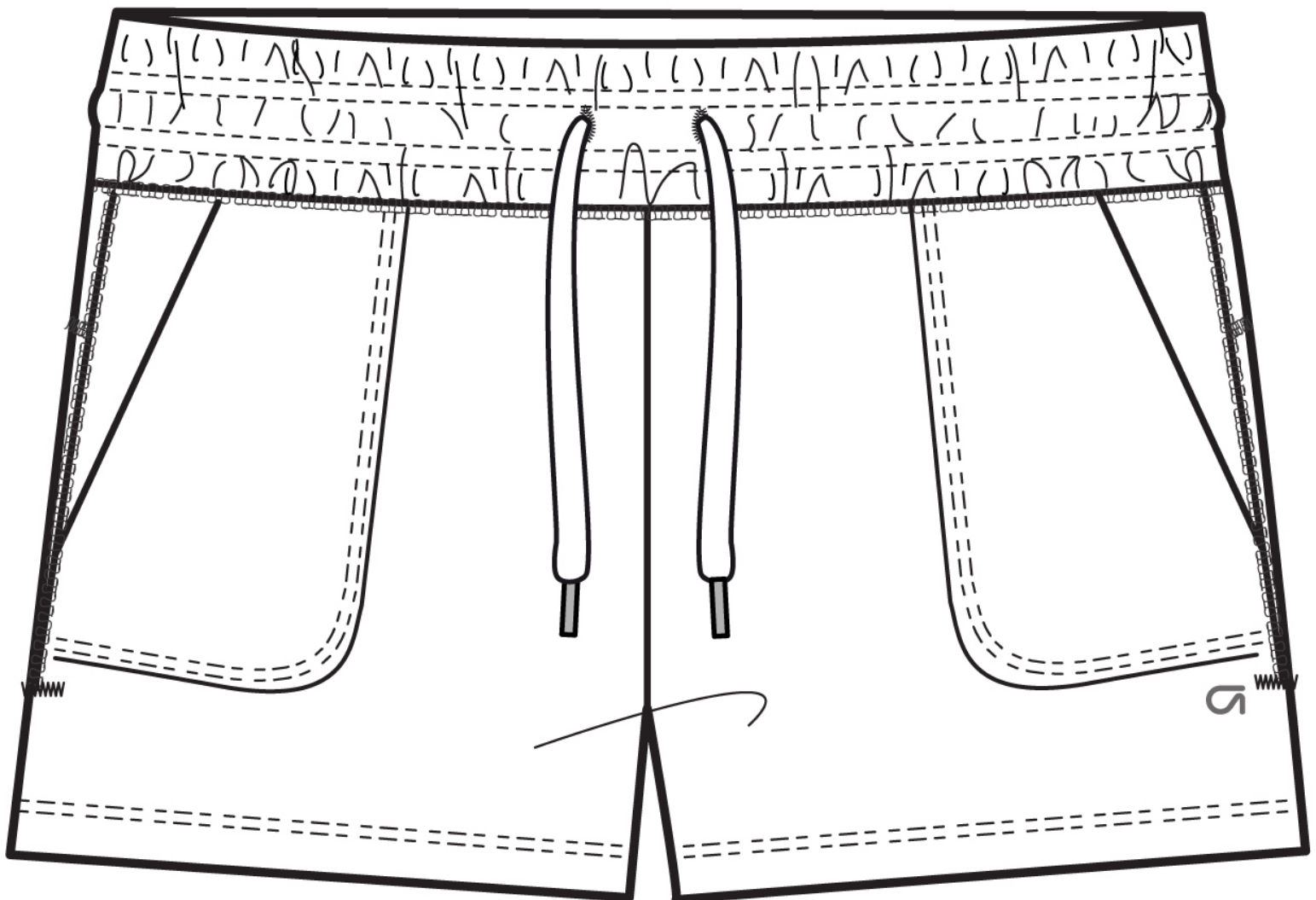
Vendor Collaboration:

Vendor: SAE-A TRADING CO., LTD (1002249)

Factory:

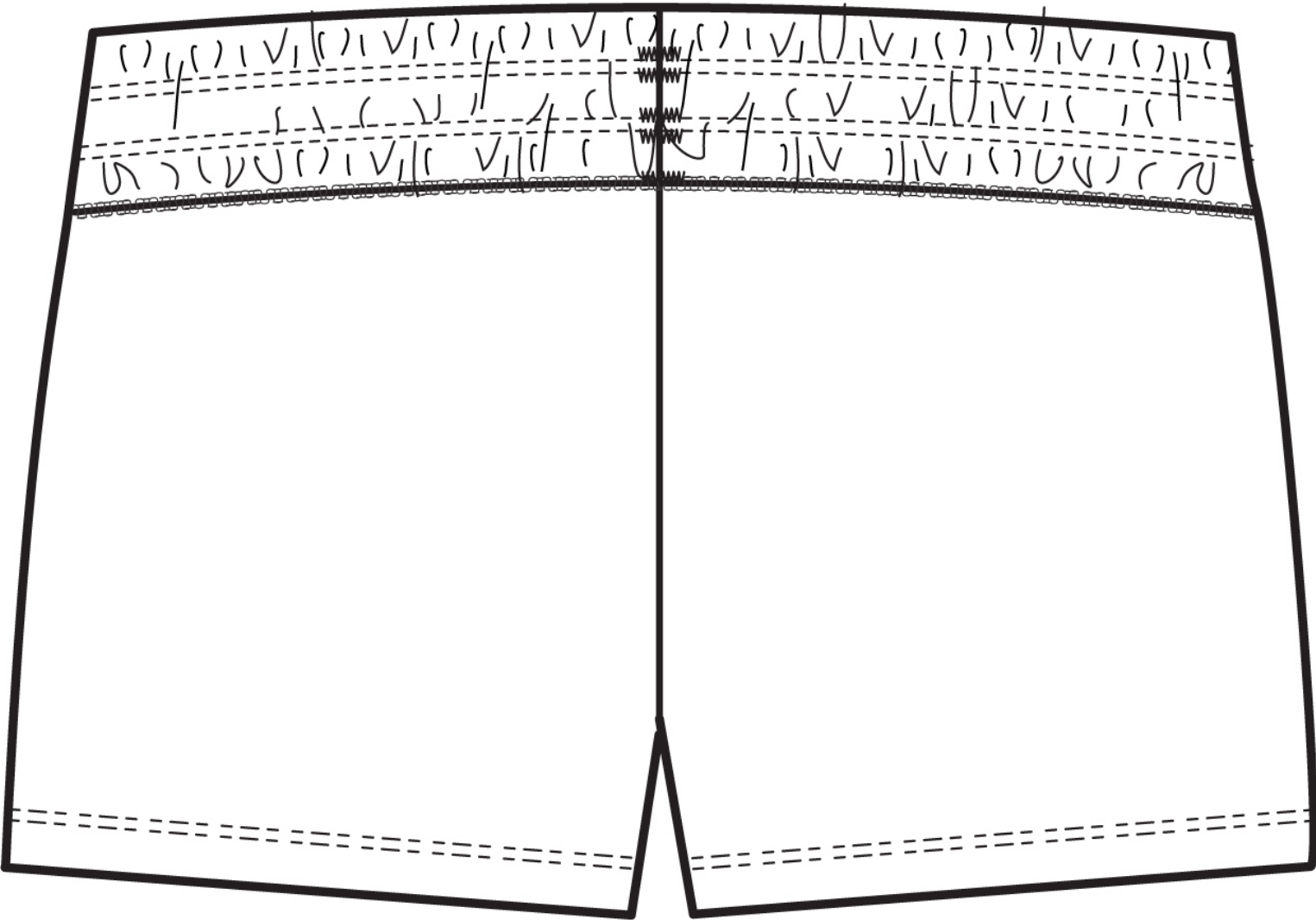
Comments:

Sketch View Last Mod: Aug 18, 2017 11:07 AM PDT



Gap Adult			Sketches - Back		
Master Style:	440719; SHORTS	Line Plan:	Gap Womens Fit Bottoms SU18	Flow:	MAY
Product	SOFT LT WT BRUSH JERSEY SHORT	Product Team:	Gap Body Sport	Area:	GS
Description:	-Copy1				
Product Status:	Adopted	Product Type:	Active Bottom	Theme:	STUDIO
Sourcing Office:		Merch Number(s):	(, );	Vendor Collaboration:	
Vendor:	SAE-A TRADING CO., LTD (1002249)				
Factory:					
Comments:	Sketch View Last Mod: Aug 18, 2017 11:07 AM PDT				

5 BAR TACKS @ CB



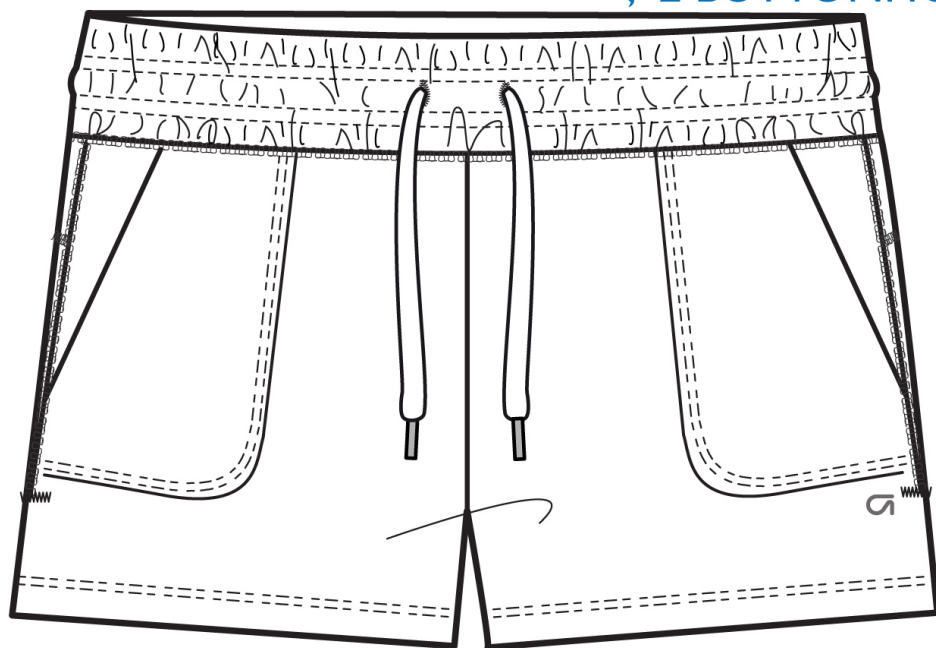
# Gap Adult

# Sketches - Front Detail 1

<b>Master Style:</b> 440719; SHORTS	<b>Line Plan:</b> Gap Womens Fit Bottoms SU18	<b>Flow:</b> MAY
<b>Product Description:</b> SOFT LT WT BRUSH JERSEY SHORT -Copy1	<b>Product Team:</b> Gap Body Sport	<b>Area:</b> GS
<b>Product Status:</b> Adopted	<b>Product Type:</b> Active Bottom	<b>Theme:</b> STUDIO
<b>Sourcing Office:</b>	<b>Merch Number(s):</b> (, );	<b>Vendor Collaboration:</b>
<b>Vendor:</b> SAE-A TRADING CO., LTD (1002249)		
<b>Factory:</b>		
<b>Comments:</b>	<b>Sketch View Last Mod:</b> Aug 18, 2017 11:07 AM PDT	

WB- SELF FABRIC 2" ENCASED ELASTIC WB  
JOINT BODY W/ 3N 5TH 1/4" GG CVS

CENTER OF WB 1/2" DRAWCORD TUNNEL  
W/ 1/4" 1/4" GG 2N CHAINSTITCH  
; 2 BUTTONHOLES 1 1/2" APART



PATCH POCKET  
W/ DN CS  
3/4" TB 1/8" GG  
2N 3TH CVS  
POCKET OPENING

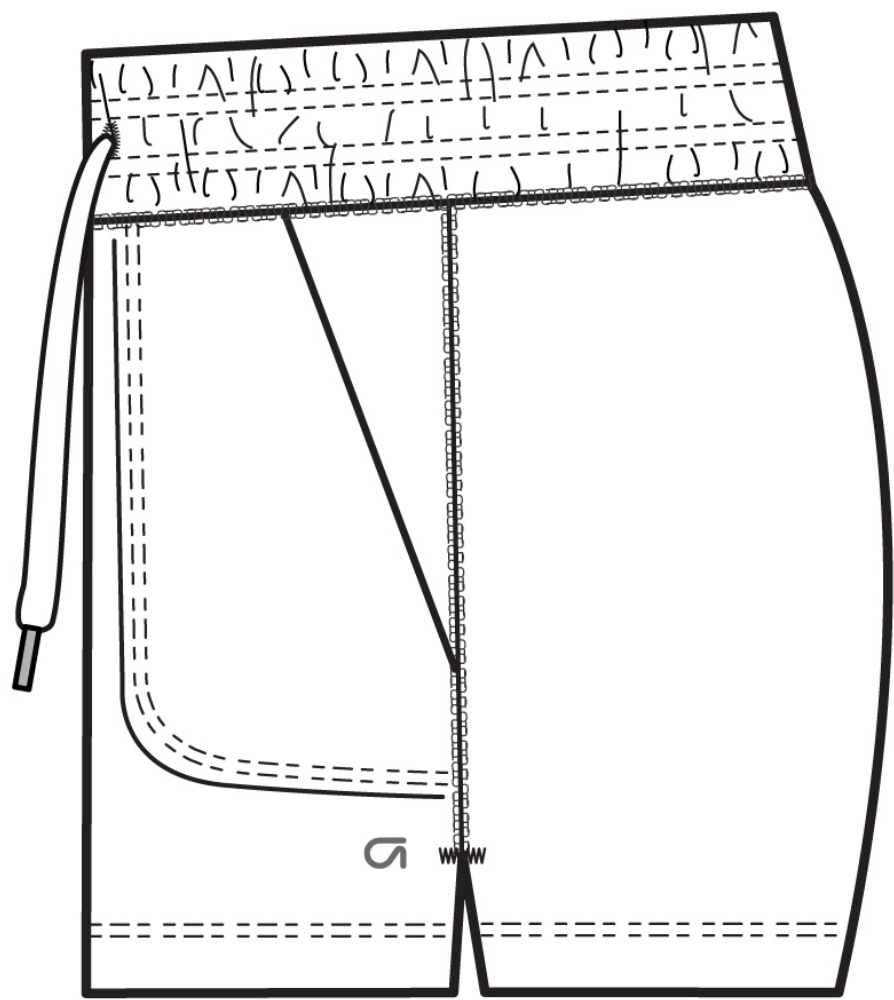
CLEAN FINISH S/S SLIT  
WITH BARTACK

5/8" TURNBACK DN CS

Gap Adult				Sketches - Side	
Master Style:	440719; SHORTS	Line Plan:	Gap Womens Fit Bottoms SU18	Flow:	MAY
Product	SOFT LT WT BRUSH JERSEY SHORT	Product Team:	Gap Body Sport	Area:	GS
Description:	-Copy1				
Product Status:	Adopted	Product Type:	Active Bottom	Theme:	STUDIO
Sourcing Office:		Merch Number(s):	(, );	Vendor Collaboration:	
Vendor:	SAE-A TRADING CO., LTD (1002249)				
Factory:					
Comments:	Sketch View Last Mod: Aug 18, 2017 11:07 AM PDT				

SIDE

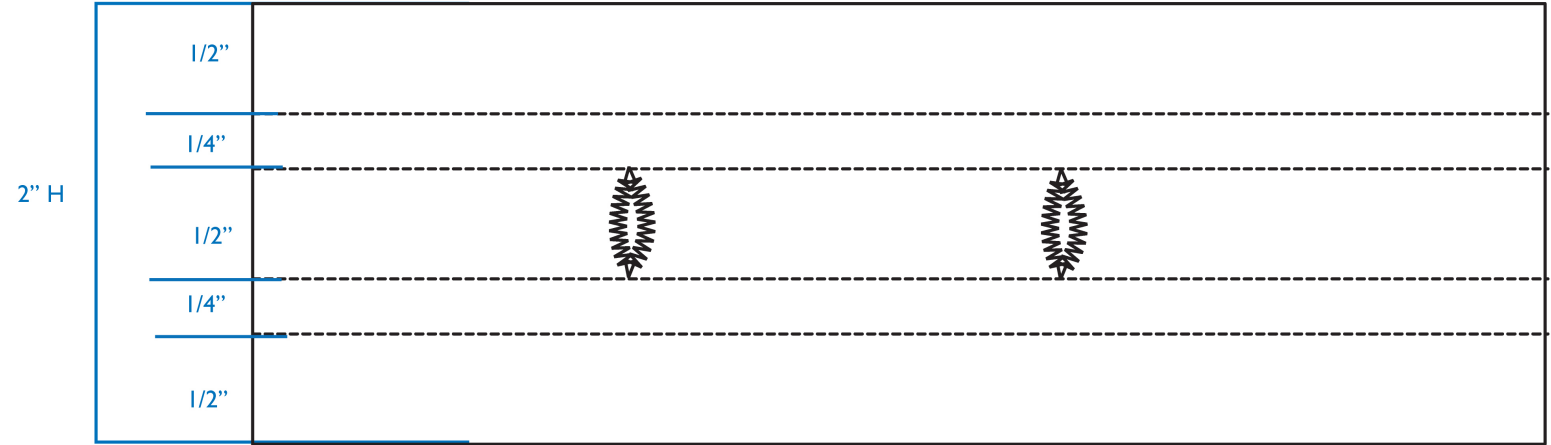
SIDE DETAIL



“G” LOGO 1” FROM HEM :  
1/2” FROM STITCH

Gap Adult				Sketches - Product Detail	
<b>Master Style:</b> <b>Product Description:</b> <b>Product Status:</b>	440719; SHORTS	<b>Line Plan:</b>	Gap Womens Fit Bottoms SU18	<b>Flow:</b>	MAY
	SOFT LT WT BRUSH JERSEY SHORT	<b>Product Team:</b>	Gap Body Sport	<b>Area:</b>	GS
	-Copy1				
	Adopted	<b>Product Type:</b>	Active Bottom	<b>Theme:</b>	STUDIO
<b>Sourcing Office:</b>		<b>Merch Number(s):</b>	(, );	<b>Vendor Collaboration:</b>	
<b>Vendor:</b> <b>Factory:</b>	SAE-A TRADING CO., LTD (1002249)				
<b>Comments:</b>			<b>Sketch View Last Mod:</b> Aug 18, 2017 11:07 AM PDT		

WB DETAIL SEE NEXT PAGE FOR PIC REFERENCE





Gap Adult				Sketches - generic	
<b>Master Style:</b>	440719; SHORTS	<b>Line Plan:</b>	Gap Womens Fit Bottoms SU18	<b>Flow:</b>	MAY
<b>Product</b>	SOFT LT WT BRUSH JERSEY SHORT	<b>Product Team:</b>	Gap Body Sport	<b>Area:</b>	GS
<b>Description:</b>	-Copy1				
<b>Product Status:</b>	Adopted	<b>Product Type:</b>	Active Bottom	<b>Theme:</b>	STUDIO
<b>Sourcing Office:</b>		<b>Merch Number(s):</b>	(, );	<b>Vendor Collaboration:</b>	
<b>Vendor:</b>	SAE-A TRADING CO., LTD (1002249)				
<b>Factory:</b>					
<b>Comments:</b>	Sketch View Last Mod: Aug 18, 2017 11:07 AM PDT				

WB DETAIL

