

High

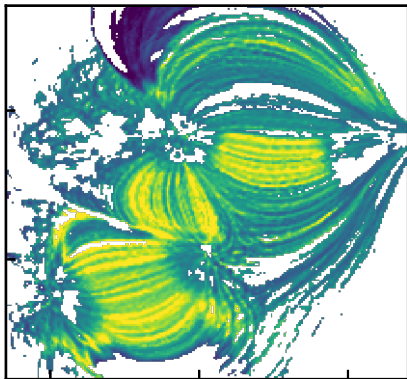
Intermediate

Low

Helioprojective Latitude [arcsec]

-200.0



-250.0



-350.0

-300.0

-250.0



Helioprojective Longitude [arcsec]



2

3

4

5