

**blink**i  
India's Last minute App

\$1.20M

TOTAL SALES



\$141

AVERAGE SALES



8523

NUMBER OF SALES

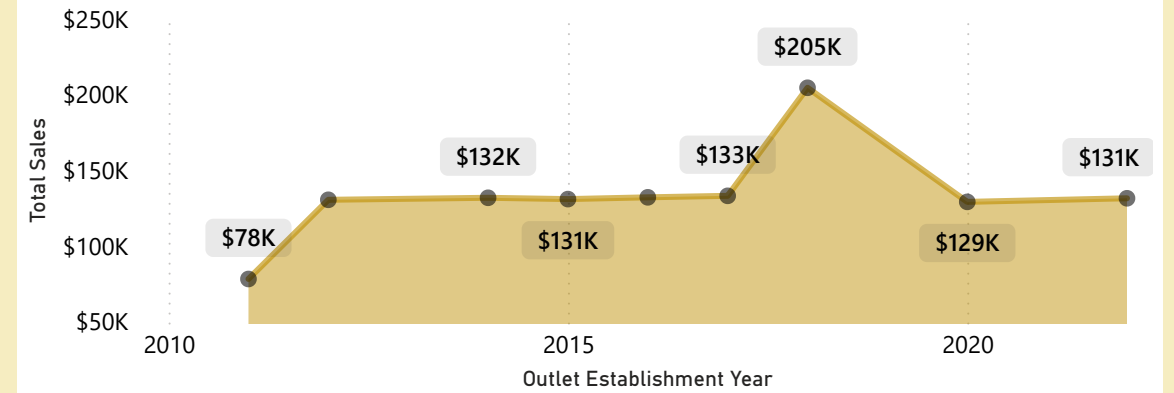


3.9

AVERAGE RATING



Outlet Establishment Year



Outlet Location T...

All

Outlet Size

All

Item Type

All

Developed by Data

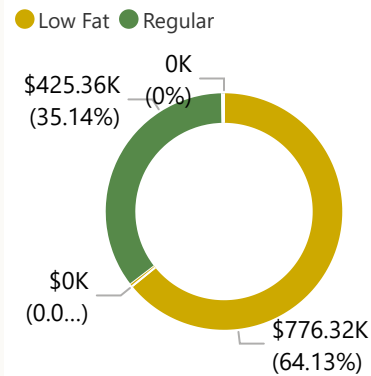
Total Sales

Average Sa...

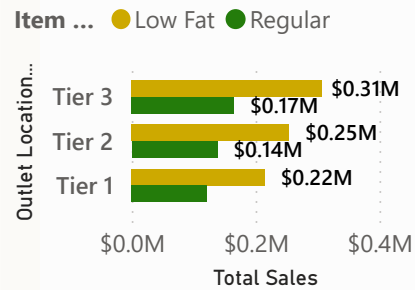
Number of ...

average rat...

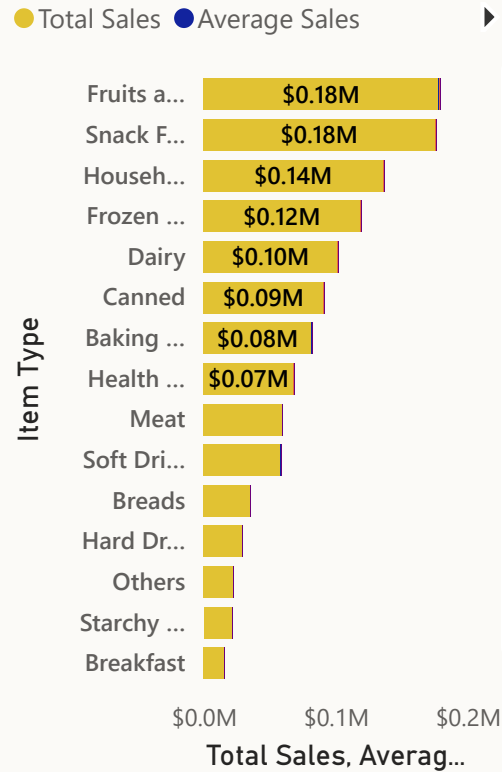
Fat Content



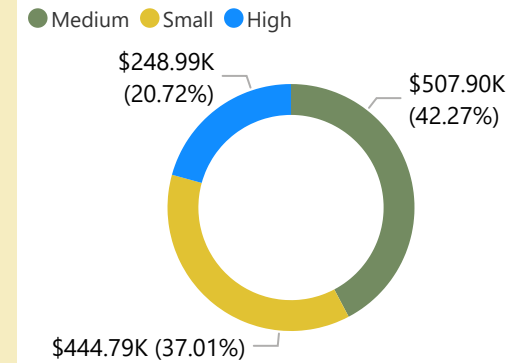
FAT OF OUTLET



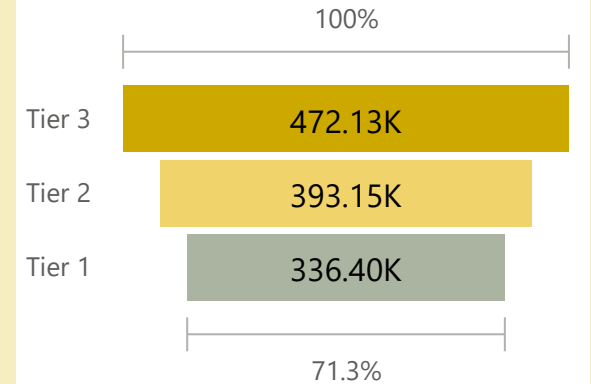
Item Type



Outlet Size



Outlet Location



Outlet Type

Outlet Type	Total Sales	No. of Items	Avg. Sales	Avg. rating	Item Visibi
Supermarket Type1	\$787.55K	5577	\$141	3.92	0.06
Grocery Store	\$151.94K	1083	\$140	3.93	0.10
Supermarket Type2	\$131.48K	928	\$142	3.93	0.06
Supermarket Type3	\$130.71K	935	\$140	3.91	0.06
Total	\$1,201.68K	8523	\$141	3.92	