

HR ANALYTICS DASHBOARD

Count of Employee

1470

Average Age

37

Average Salary

6.5K

Average Years

7.0

Department

Human Resources

Research & Development

Sales

Male

Female

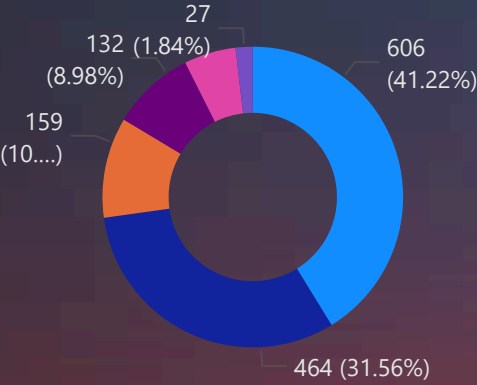
796

516

Attrition by Education

EducationField

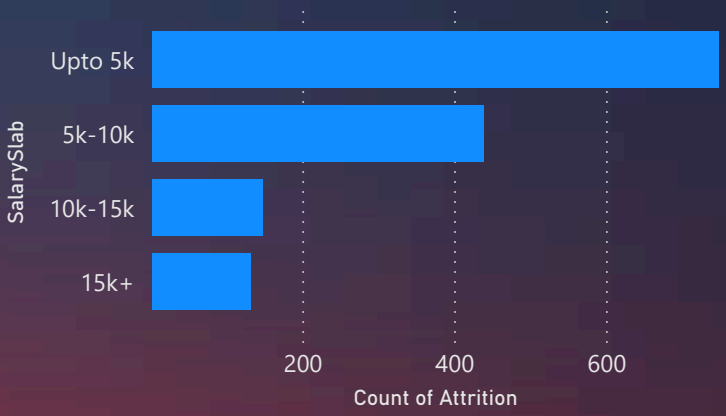
- Life Sciences
- Medical
- Marketing
- Technical De...
- Other
- Human Reso...



Job Satisfaction

JobRole	1	2	3	4	Total
Healthcare Representative	26	19	43	43	131
Human Resources	10	16	13	13	52
Laboratory Technician	56	48	75	80	259
Manager	21	21	27	33	102
Manufacturing Director	26	32	49	38	145
Research Director	15	16	27	22	80
Research Scientist	54	53	90	95	292
Sales Executive	69	54	91	112	326
Sales Representative	12	21	27	23	83
Total	289	280	442	459	1470

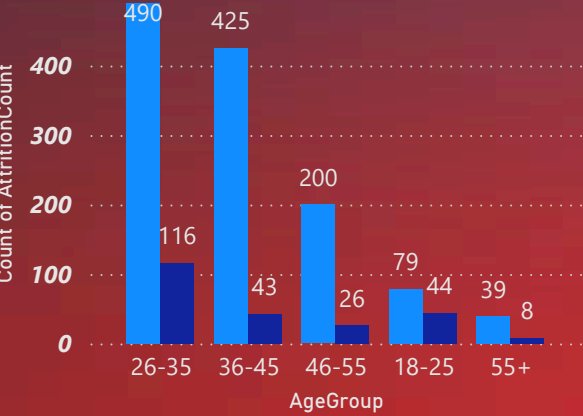
Attrition by Salary



Attrition by Age

AttritionCount

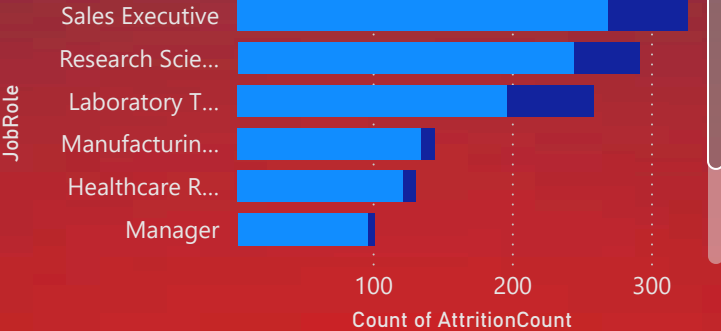
- 0
- 1



Attrition by Job Role

AttritionCount

- 0
- 1



YearsAtCompany

