

pm

Richard Garcia

7/6/2021

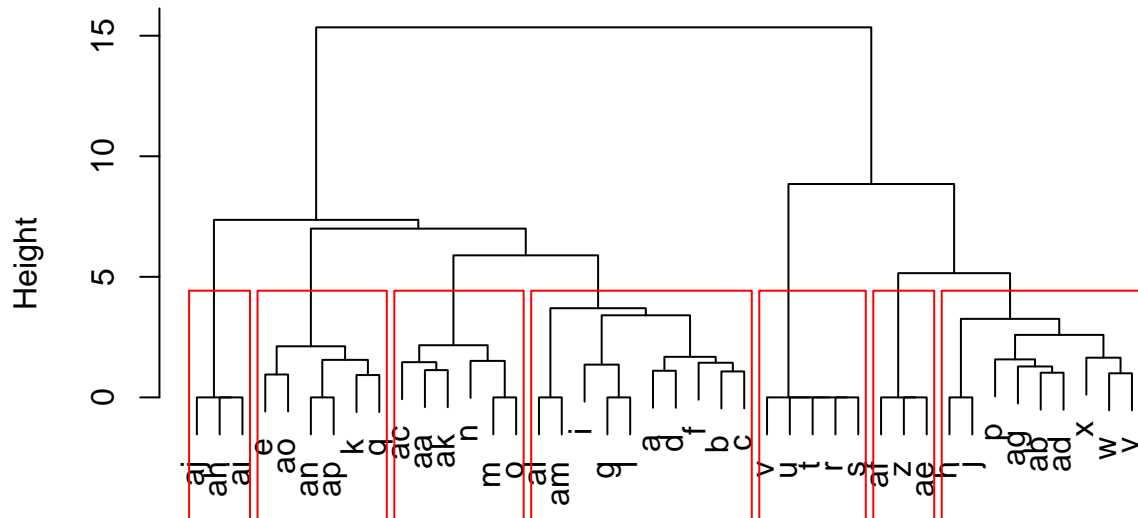
```
compare <- function(x1, x2) {
  x3 <- x1 + x2
  ints <- sum(x3 > 1)
  uno <- sum(x3 > 0)
  return (ints / uno)
}

getJaccard <- function(data) {
  l = length(data[1,])
  jmatrix <- matrix(nrow=l,ncol=l)
  for (i in 1:l) {
    for (j in i:l) {
      s <- compare(data[i], data[,j])
      jmatrix[i,j] <- s
      jmatrix[j,i] <- s
    }
  }
  return (jmatrix)
}

cardsort <- function(filename, blocks) {
  filedata <- read.table(filename, header=T, sep=",")
  data <- getJaccard(filedata)
  colnames(data) <- colnames(filedata)
  hc <- hclust(dist(t(data)), method="ward.D")
  hc$labels <- colnames(data)
  plot(hc, main = Sys.time())
  rect.hclust(hc, k=blocks, border="red")
}

cardsort('/Users/Richard/OneDrive/Documents/CardSorting3.csv', 7)
```

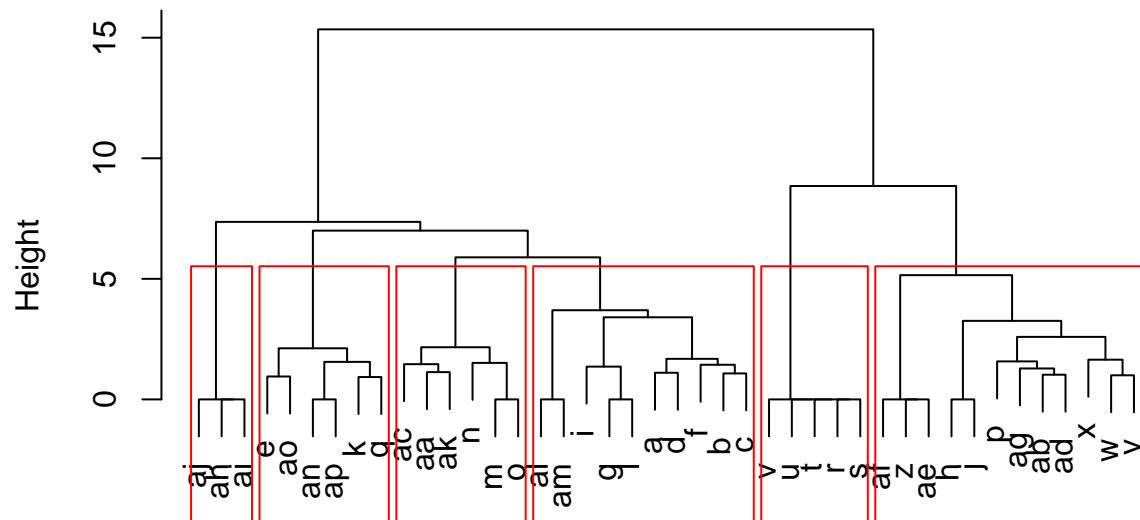
2022-03-09 20:38:16



```
dist(t(data))  
hclust (*, "ward.D")
```

```
cardsort('/Users/Richard/OneDrive/Documents/CardSorting3.csv', 6)
```

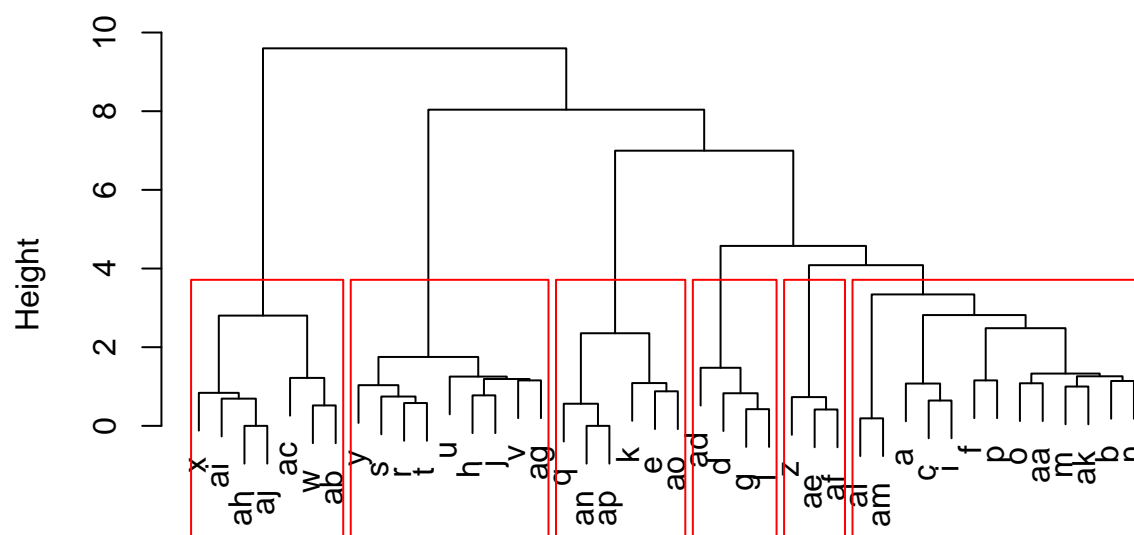
2022-03-09 20:38:17



dist(t(data))
hclust (*, "ward.D")

```
cardsort('/Users/Richard/OneDrive/Documents/productcardsort.csv', 6)
```

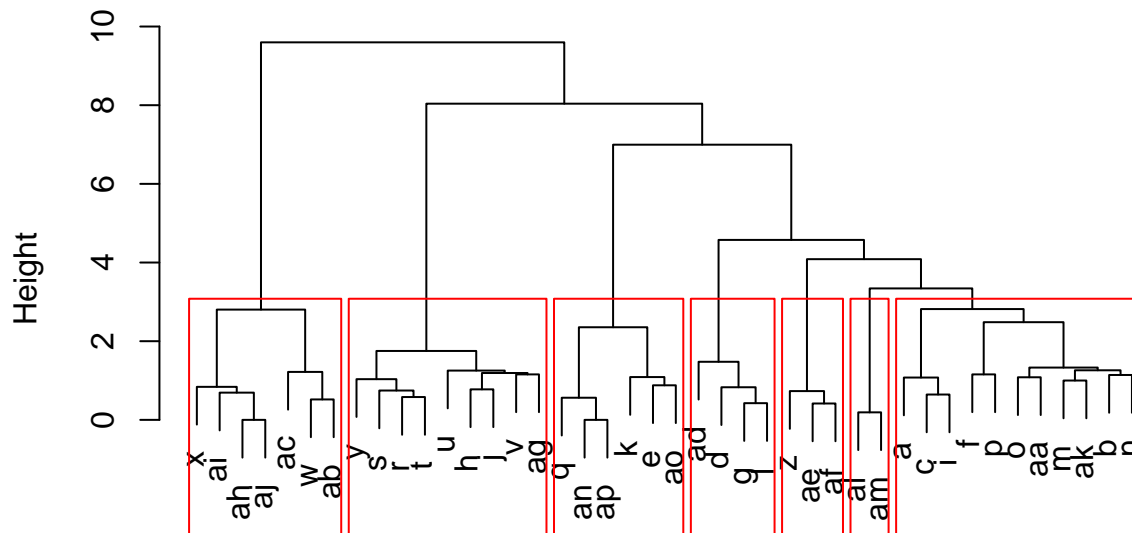
2022-03-09 20:38:17



dist(t(data))
hclust (*, "ward.D")

```
cardsort('/Users/Richard/OneDrive/Documents/productcardsort.csv', 7)
```

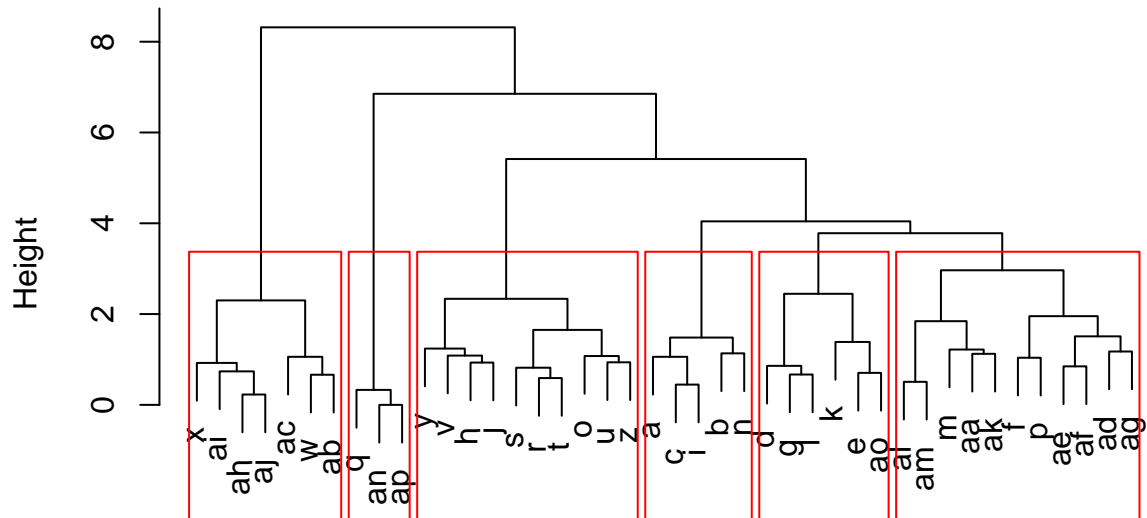
2022-03-09 20:38:17



dist(t(data))
hclust (*, "ward.D")

```
cardsort('/Users/Richard/OneDrive/Documents/CardSortproductCS.csv', 6)
```

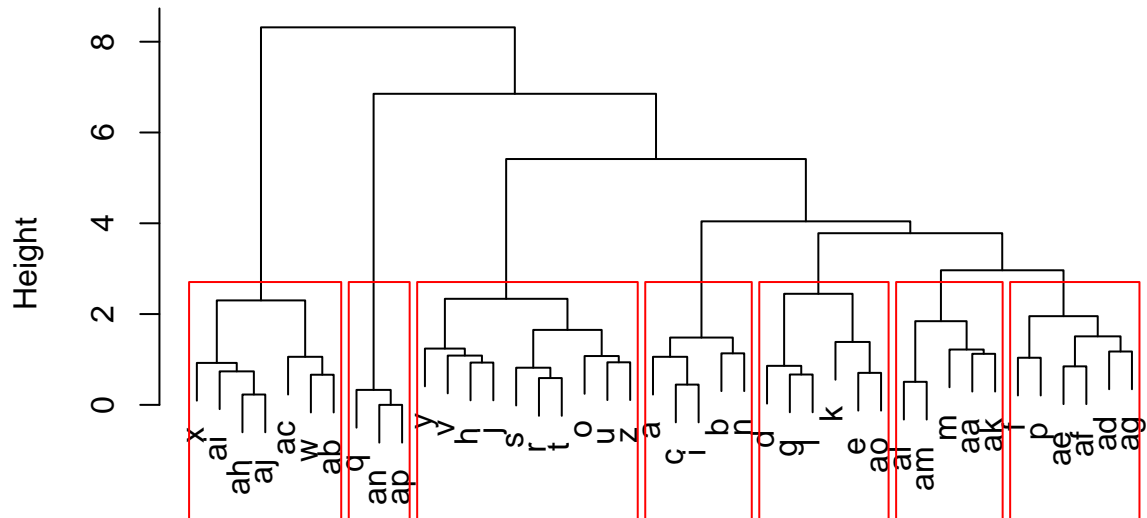
2022-03-09 20:38:17



```
dist(t(data))  
hclust (*, "ward.D")
```

```
cardsort('/Users/Richard/OneDrive/Documents/CardSortproductCS.csv', 7)
```

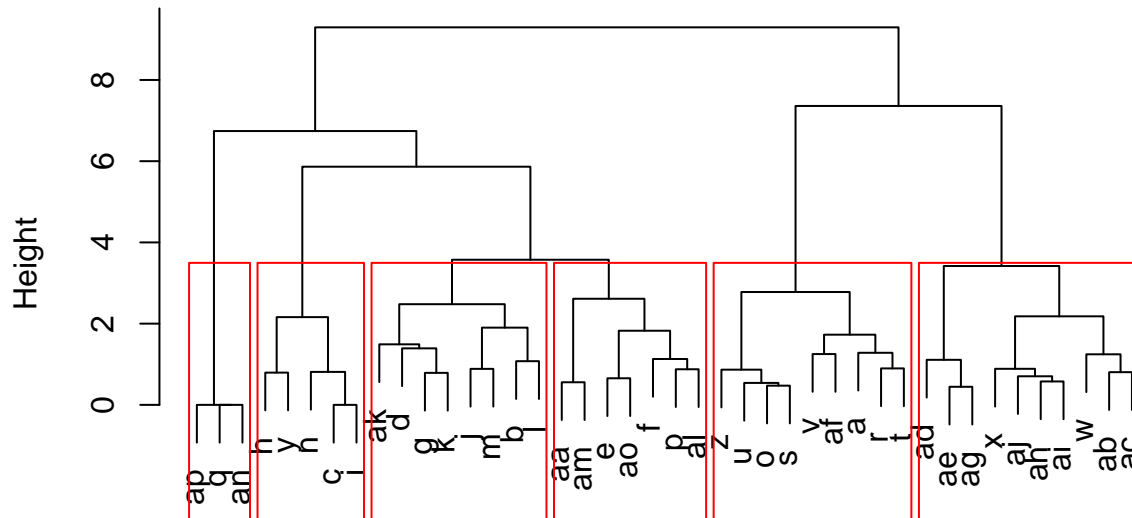
2022-03-09 20:38:18



```
dist(t(data))  
hclust (*, "ward.D")
```

```
cardsort('/Users/Richard/OneDrive/Documents/cardsortCS.csv', 6)
```

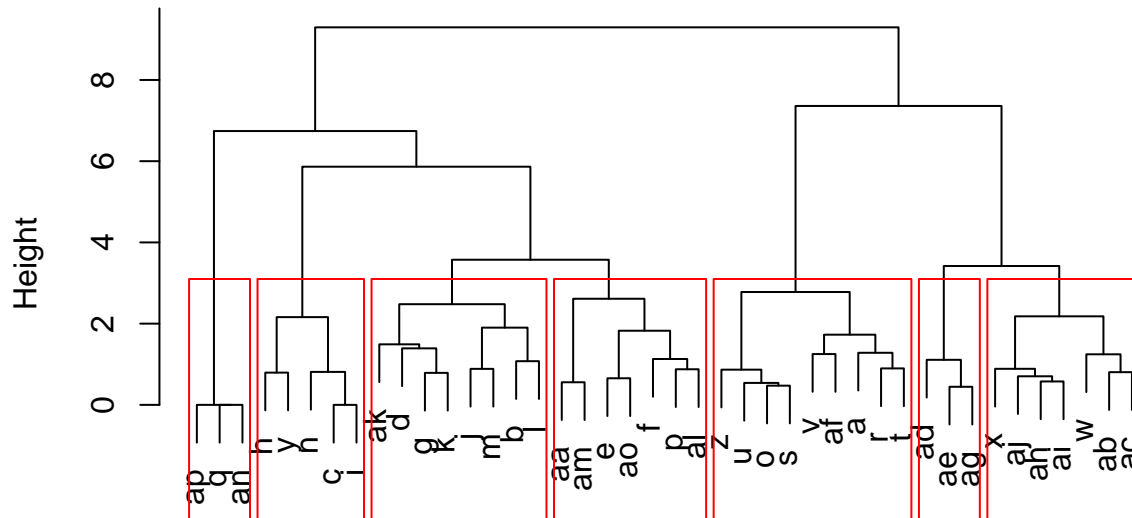
2022-03-09 20:38:18



dist(t(data))
hclust (*, "ward.D")

```
cardsort('/Users/Richard/OneDrive/Documents/cardsortCS.csv', 7)
```


2022-03-09 20:38:18



dist(t(data))
hclust (*, "ward.D")