

# Cucumber Report

20 Dec 2023, 00:12:11

Start : Dec 20, 12:09:20.012 am

End : Dec 20, 12:12:09.812 am

Duration : 2 m 49.800 s

Features

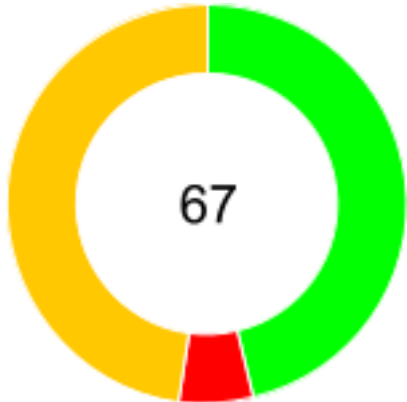
Scenarios

Steps

PASSED - 1  
FAILED - 4  
SKIPPED - 0

PASSED - 1  
FAILED - 4  
SKIPPED - 0

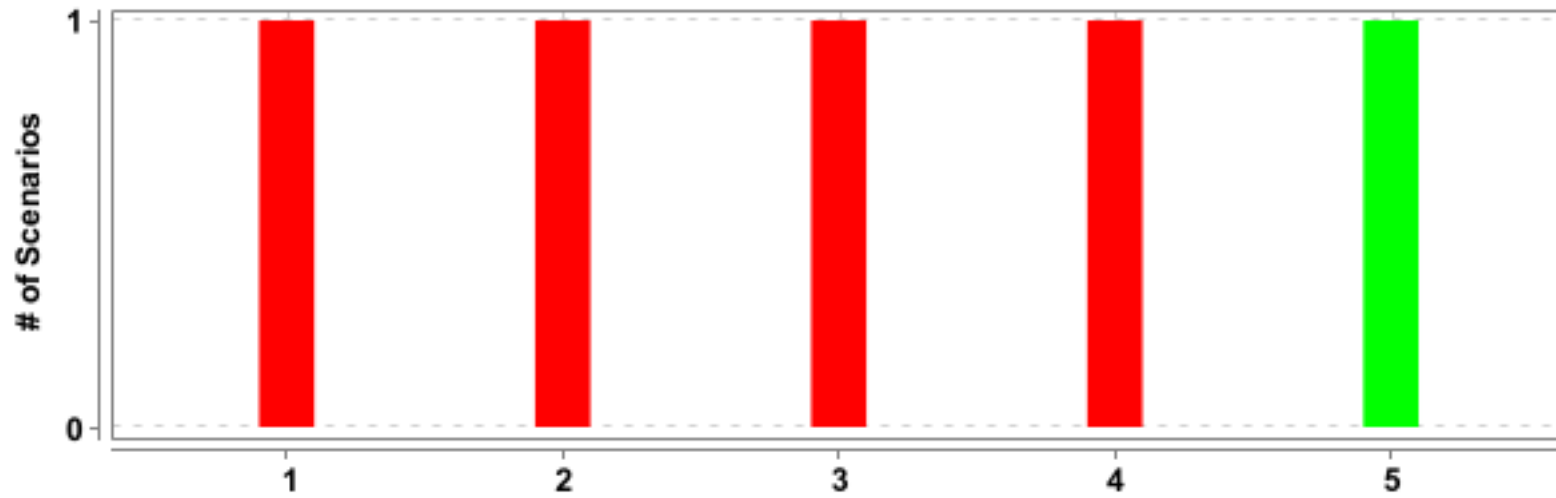
PASSED - 31  
FAILED - 4  
SKIPPED - 32



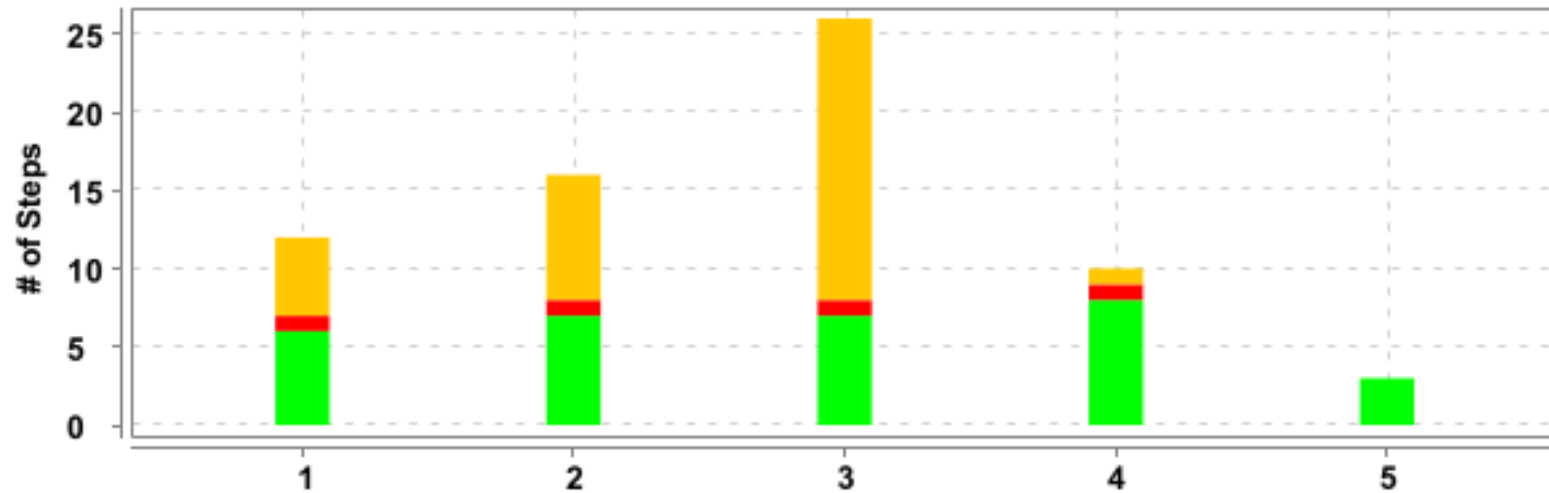
Feature		Scenario				Step			
Name	Duration	T	P	F	S	T	P	F	S
<u>Register Test</u>	48.100 s	1	0	1	0	12	6	1	5
<u>Desktop page test</u>	57.719 s	1	0	1	0	16	7	1	8
<u>Laptops and notebooks Test</u>	7.580 s	1	0	1	0	26	7	1	18
<u>Login Test</u>	47.487 s	1	0	1	0	10	8	1	1
<u>Top Menu Test</u>	8.832 s	1	1	0	0	3	3	0	0

#	Feature Name	Scenario Name
1	<u>Register Test</u>	<u>Verify That User Register Account Successfully</u>
2	<u>Desktop page test</u>	<u>User should add product to shopping cart successfully</u>
3	<u>Laptops and notebooks Test</u>	<u>Verify that user place order successfully</u>
4	<u>Login Test</u>	<u>Verify That User Should Login And Logout Successfully</u>

<b>TAG</b>	<b>Scenario</b>				<b>Feature</b>			
<b>Name</b>	<b><i>T</i></b>	<b><i>P</i></b>	<b><i>F</i></b>	<b><i>S</i></b>	<b><i>T</i></b>	<b><i>P</i></b>	<b><i>F</i></b>	<b><i>S</i></b>
@regression	5	1	4	0	5	1	4	0
@smoke	1	0	1	0	1	0	1	0





#	Feature Name	T	P	F	S	Duration
1	<u>Register Test</u>	1	0	1	0	48.100 s
2	<u>Desktop page test</u>	1	0	1	0	57.719 s
3	<u>Laptops and notebooks Test</u>	1	0	1	0	7.580 s
4	<u>Login Test</u>	1	0	1	0	47.487 s
5	<u>Top Menu Test</u>	1	1	0	0	8.832 s

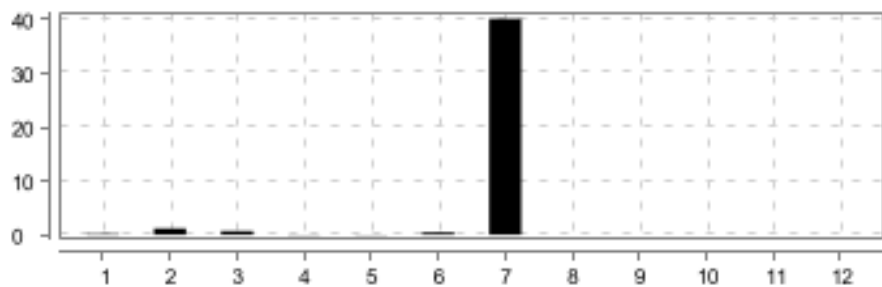
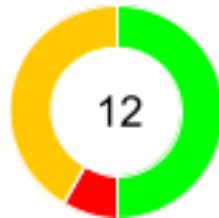


#	Feature Name	Scenario Name	T	P	F	S	Duration
1	<u>Register Test</u>	<u>Verify That User Register Account Successfully</u>	12	6	1	5	48.096 s
2	<u>Desktop page test</u>	<u>User should add product to shopping cart successfully</u>	16	7	1	8	57.719 s
3	<u>Laptops and notebooks Test</u>	<u>Verify that user place order successfully</u>	26	7	1	18	7.580 s
4	<u>Login Test</u>	<u>Verify That User Should Login And Logout Successfully</u>	10	8	1	1	47.487 s
5	<u>Top Menu Test</u>	<u>Verify User Should Navigate To Components Page Successfully</u>	3	3	0	0	8.832 s

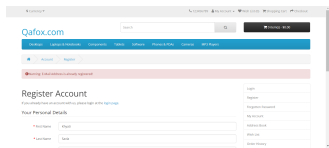
## Register Test

<b>FAILED</b>	<b>DURATION - 48.100 s</b>	Scenarios		Steps	
/ 12:09:20.012 am // 12:10:08.112 am /		Total - 1		Total - 12	
		Pass - 0		Pass - 6	
		Fail - 1		Fail - 1	
		Skip - 0		Skip - 5	

## Verify That User Register Account Successfully


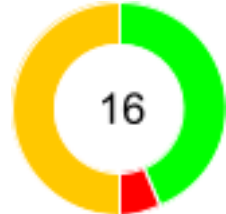
<div>FAILED</div> <div>DURATION - 48.096 s</div>			Steps	
/ 12:09:20.016 am // 12:10:08.112 am /			Total - 12	
Register Test			Pass - 6	
@regression			Fail - 1	
			Skip - 5	

#	Step / Hook Details	Status	Duration
1	When I click on My account link	PASSED	0.204 s
2	And I click on "Register" from options	PASSED	1.189 s
3	And I enter All the mandatory field for registration	PASSED	0.680 s
4	And I select Subscribe Yes radio button	PASSED	0.073 s
5	And I click on Privacy Policy check box	PASSED	0.069 s
6	And I click on Continue button	PASSED	0.458 s
7	Then I verify the message "Your Account Has Been Created!"	FAILED	40.137 s
	org.openqa.selenium.NoSuchElementException: no such element: Unable to locate element: {"method":"xpath","selector":"//h1[contains(text(),'Your Account Has Been Created!')]"} (Session info: chrome=120.0.6099.110) For documentation on this error, please visit: <a href="https://www.selenium.dev/documentation/webdriver/troubleshooting/errors#no-such-element-exception">https://www.selenium.dev/documentation/webdriver/troubleshooting/errors#no-such-element-exception</a> Build info: version: '4.15.0', revision: '1d14b5521b' System info: os.name: 'Windows 10', os.arch: 'amd64', os.version: '10.0', java. version: '17.0.8' Driver info: org.openqa.selenium.chrome.ChromeDriver Command: [602fd352328b00ecc4640f7675aee363, findElement {using=xpath, value=//h1[contains(text(),'Your Account Has Been Created!')]}] Capabilities {acceptInsecureCerts: false, browserName: chrome, browserVersion: 120.0.6099.110, chrome: {chromedriverVersion: 120.0.6099.109 (3419140ab66..., userDataDir: C:\Users\khyat\AppData\Loca ..}, fedcm:accounts: true, goog:chromeOptions: {debuggerAddress: localhost:54895}, networkConnectionEnabled: false, pageLoadStrategy: normal, platformName: windows, proxy: Proxy(), se:cdp: ws://localhost:54895/devtoo..., se:cdpVersion: 120.0.6099.110, setWindowRect: true, strictFileInteractability: false, timeouts: {implicit: 0, pageLoad: 300000, script: 30000}, unhandledPromptBehavior: dismiss and notify,		

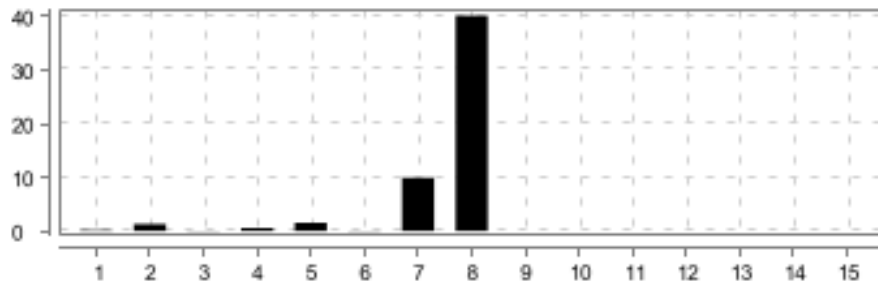
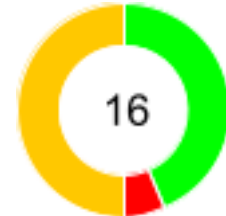
#	Step / Hook Details	Status	Duration
	<p>webauthn:extension:credBlob: true, webauthn:extension:largeBlob: true, webauthn:extension:minPinLength: true, webauthn:extension:prf: true, webauthn:virtualAuthenticators: true} Session ID: 602fd352328b00ecc4640f7675aee363</p> <p>at java.base/jdk.internal.reflect.NativeConstructorAccessorImpl.newInstance0(Native Method)  at java.base/jdk.internal.reflect.NativeConstructorAccessorImpl.newInstance(NativeConstructorAccessorImpl.java:77)  at java.base/jdk.internal.reflect.DelegatingConstructorAccessorImpl.newInstance(DelegatingConstructorAccessorImpl.java:45)  at java.base/java.lang.reflect.Constructor.newInstanceWithCaller(Constructor.java:499)  at java.base/java.lang.reflect.Constructor.newInstance(Constructor.java:480)  at org.openqa.selenium.remote.codec.w3c.W3CHttpResponseCodec.createException(W3CHttpResponseCodec.java:200)  at org.openqa.selenium.remote.codec.w3c.W3CHttpResponseCodec.decode(W3CHttpResponseCodec.java:133)  at org.openqa.selenium.remote.codec.w3c.W3CHttpResponseCodec.decode(W3CHttpResponseCodec.java:52)  at org.openqa.selenium.remote.HttpCommandExecutor.execute(HttpCommandExecutor.java:191)  at org.openqa.selenium.remote.service.DriverCommandExecutor.invokeExecute(DriverCommandExecutor.java:200)  at org.openqa.selenium.remote.service.DriverCommandExecutor.execute(DriverCommandExecutor.java:175)  at org.openqa.selenium.remote.RemoteWebDriver.execute(RemoteWebDriver.java:607)  at org.openqa.selenium.remote.ElementLocation\$ElementFinder\$2.findElement(ElementLocation.java:165)  at org.openqa.selenium.remote.ElementLocation.findElement(ElementLocation.java:59)  at org.openqa.selenium.remote.RemoteWebDriver.findElement(RemoteWebDriver.java:364)  at org.openqa.selenium.remote.RemoteWebDriver.findElement(RemoteWebDriver.java:358)  at org.openqa.selenium.support.pagefactory.DefaultElementLocator.findElement(DefaultElementLocator.java:68)  at org.openqa.selenium.support.pagefactory.internal.LocatingElementHandler.invoke(LocatingElementHandler.java:38)  at jdk.proxy2/jdk.proxy2.\$Proxy29.getText(Unknown Source)  at com.tutorialsninja.demo.utility.Utility.getTextFromElement(Utility.java:66)  at com.tutorialsninja.demo.pages.AccountPage.verifyYourAccountHasBeenCreated(AccountPage.java:41)  at com.tutorialsninja.demo.steps.RegisterSteps.iVerifyTheMessageYourAccountHasBeenCreated(RegisterSteps.java:56)  at ?.I verify the message "Your Account Has Been Created!"(file:///C:/Users/khyat/IdeaProjects/tutorialsninja-com-cucumber-sw-6/src/test/resources/features/Registertest.feature:21)  * Not displayable characters are replaced by '?'. </p>		
8	When I click on Continue button after that	SKIPPED	0.001 s
9	And I click on My Account Link on account page	SKIPPED	0.000 s
10	And I click on Log out option	SKIPPED	0.000 s
11	Then I should successfully logged out form that account	SKIPPED	0.000 s
12	And I should see the homepage	SKIPPED	0.000 s
	AFTER - com.tutorialsninja.demo.steps.Hook.tearDown(io.cucumber.java.Scenario)	PASSED	0.415 s
	Verify That User Register Account Successfully		
			



## Desktop page test

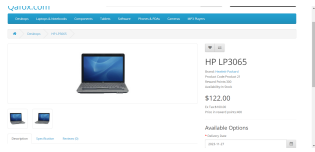
<b>FAILED</b>	DURATION - 57.719 s	Scenarios Total - 1 Pass - 0 Fail - 1 Skip - 0		Steps Total - 16 Pass - 7 Fail - 1 Skip - 8	
/ 12:10:08.156 am // 12:11:05.875 am /					

## User should add product to shopping cart successfully



<div>FAILED</div> <div>DURATION - 57.719 s</div>			<div>Steps</div> <div>Total - 16</div> <div>Pass - 7</div> <div>Fail - 1</div> <div>Skip - 8</div>	
/ 12:10:08.156 am // 12:11:05.875 am /				
Desktop page test				
@smoke @regression				

#	Step / Hook Details	Status	Duration
1	When I mouse hover and click on desktop tab	PASSED	0.184 s
2	And I click on show all desktops	PASSED	1.292 s
3	And I select currency "£Pound Sterling"	PASSED	0.064 s
4	And I select product sort by "Name (A - Z)"	PASSED	0.542 s
5	And I select product "HP LP3065"	PASSED	1.524 s
6	Then I should navigate to "HP LP3065" product page	PASSED	0.046 s
7	And I select date "2022", "November", "30"	PASSED	9.922 s
8	And I add quantity "1" for product	FAILED	40.115 s
	org.openqa.selenium.NoSuchElementException: no such element: Unable to locate element: {"method":"css selector","selector":"#\\input[@id='input-quantity']"} (Session info: chrome=120.0.6099.110) For documentation on this error, please visit: <a href="https://www.selenium.dev/documentation/webdriver/troubleshooting/errors#no-such-element-exception">https://www.selenium.dev/documentation/webdriver/troubleshooting/errors#no-such-element-exception</a> Build info: version: '4.15.0', revision: '1d14b5521b' System info: os.name: 'Windows 10', os.arch: 'amd64', os.version: '10.0', java.version: '17.0.8' Driver info: org.openqa.selenium.chrome.ChromeDriver Command: [9714be3f2ff9a899f0f22f41d9dec4ee, findElement {using=id, value=//input[@id='input-quantity']}] Capabilities {acceptInsecureCerts: false, browserName: chrome, browserVersion: 120.0.6099.110, chrome: {chromedriverVersion: 120.0.6099.109 (3419140ab66..., userDataDir: C:\Users\khyat\AppData\Loca..., fedcm:accounts: true, goog:chromeOptions: {debuggerAddress: localhost:54920}, networkConnectionEnabled: false, pageLoadStrategy: normal, platformName: windows, proxy: Proxy(), se:cdp: ws://localhost:54920/devtoo..., se:cdpVersion: 120.0.6099.110, setWindowRect: true, strictFileInteractability: false, timeouts: {implicit: 0, pageLoad: 300000, script: 30000}, unhandledPromptBehavior: dismiss and notify, webauthn:extension:credBlob: true,		

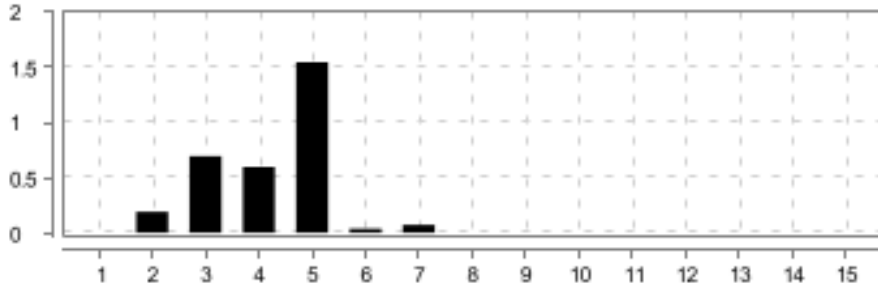
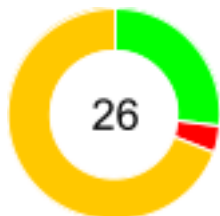
#	Step / Hook Details	Status	Duration
	webauthn:extension:largeBlob: true, webauthn:extension:minPinLength: true, webauthn:extension:prf: true, webauthn:virtualAuthenticators: true} Session ID: 9714be3f2ff9a899f0f22f41d9dec4ee at java.base/jdk.internal.reflect.NativeConstructorAccessorImpl.newInstance0(Native Method) at java.base/jdk.internal.reflect.NativeConstructorAccessorImpl.newInstance(NativeConstructorAccessorImpl.java:77) at java.base/jdk.internal.reflect.DelegatingConstructorAccessorImpl.newInstance(DelegatingConstructorAccessorImpl.java:45) at java.base/java.lang.reflect.Constructor.newInstanceWithCaller(Constructor.java:499) at java.base/java.lang.reflect.Constructor.newInstance(Constructor.java:480) at org.openqa.selenium.remote.codec.w3c.W3CHttpResponseCodec.createException(W3CHttpResponseCodec.java:200) at org.openqa.selenium.remote.codec.w3c.W3CHttpResponseCodec.decode(W3CHttpResponseCodec.java:133) at org.openqa.selenium.remote.codec.w3c.W3CHttpResponseCodec.decode(W3CHttpResponseCodec.java:52) at org.openqa.selenium.remote.HttpCommandExecutor.execute(HttpCommandExecutor.java:191) at org.openqa.selenium.remote.service.DriverCommandExecutor.invokeExecute(DriverCommandExecutor.java:200) at org.openqa.selenium.remote.service.DriverCommandExecutor.execute(DriverCommandExecutor.java:175) at org.openqa.selenium.remote.RemoteWebDriver.execute(RemoteWebDriver.java:607) at org.openqa.selenium.remote.ElementLocation\$ElementFinder\$2.findElement(ElementLocation.java:165) at org.openqa.selenium.remote.ElementLocation.findElement(ElementLocation.java:59) at org.openqa.selenium.remote.RemoteWebDriver.findElement(RemoteWebDriver.java:364) at org.openqa.selenium.remote.RemoteWebDriver.findElement(RemoteWebDriver.java:358) at org.openqa.selenium.support.pagefactory.DefaultElementLocator.findElement(DefaultElementLocator.java:68) at org.openqa.selenium.support.pagefactory.internal.LocatingElementHandler.invoke(LocatingElementHandler.java:38) at jdk.proxy2/jdk.proxy2.\$Proxy29.sendKeys(Unknown Source) at com.tutorialsninja.demo.utility.Utility.sendTextToElement(Utility.java:77) at com.tutorialsninja.demo.pages.ProductPage.enterQuantity(ProductPage.java:68) at com.tutorialsninja.demo.steps.DesktopsSteps.iAddQuantityForProduct(DesktopsSteps.java:59) at ?.I add quantity "1" for product(file:///C:/Users/khyat/IdeaProjects/tutorialsninja-com-cucumber-sw-6/src/test/resources/features/desktops.feature:24) * Not displayable characters are replaced by '?'.		
9	And I click on add to cart button	SKIPPED	0.001 s
10	Then I should see product added successfully message	SKIPPED	0.000 s
11	And I click on shopping cart button	SKIPPED	0.001 s
12	Then I should see shopping cart text	SKIPPED	0.000 s
13	And I should see "HP LP3065" product name	SKIPPED	0.000 s
14	And I should see "2022-11-30" delivery date	SKIPPED	0.000 s
15	And I should see "Product 21" model name	SKIPPED	0.000 s
16	And I should see total price	SKIPPED	0.000 s
	AFTER - com.tutorialsninja.demo.steps.Hook.tearDown(io.cucumber.java.Scenario)	PASSED	0.376 s
	User should add product to shopping cart successfully		

#	Step / Hook Details	Status	Duration
			

## Laptops and notebooks Test

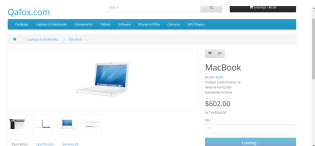
<b>FAILED</b>	DURATION - 7.580 s	Scenarios Total - 1 Pass - 0 Fail - 1 Skip - 0		Steps Total - 26 Pass - 7 Fail - 1 Skip - 18	
/ 12:11:05.891 am // 12:11:13.471 am /					

## Verify that user place order successfully


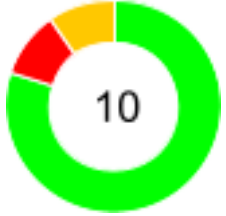
<b>FAILED</b>	DURATION - 7.580 s		Steps Total - 26 Pass - 7 Fail - 1 Skip - 18	
/ 12:11:05.891 am // 12:11:13.471 am /				
Laptops and notebooks Test				
@regression				

#	Step / Hook Details	Status	Duration
1	Given I am on Homepage	PASSED	0.000 s
2	When I mouse hoover on tab Laptops & Notebooks and click	PASSED	0.191 s
3	And I click on Show All Laptops & Notebooks option	PASSED	0.695 s
4	And I click on Sort By "Price (High > Low)"	PASSED	0.598 s
5	And I select Product 'MacBook'	PASSED	1.546 s
6	Then I can see the text 'MacBook'	PASSED	0.037 s
7	And I click on 'Add To Cart' button	PASSED	0.072 s
8	Then I can see the message 'Success: You have added MacBook to your shopping cart!'	FAILED	0.001 s
	io.cucumber.core.exception.CucumberException: Step [I can see the message {string}] is defined with 0 parameters at 'com.tutorialsninja.		


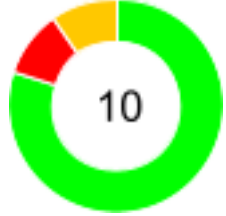
#	Step / Hook Details	Status	Duration
	<p>demo.steps.LaptopsAndNotebooksSteps.iCanSeeTheMessageSuccessYouHaveAddedMacBookToYourShoppingCart()'. However, the gherkin step has 1 arguments: * 'Success: You have added MacBook to your shopping cart!' Step text: I can see the message 'Success: You have added MacBook to your shopping cart!'</p> <p>at io.cucumber.core.runner.PickleStepDefinitionMatch.arityMismatch(PickleStepDefinitionMatch.java:83)  at io.cucumber.core.runner.PickleStepDefinitionMatch.runStep(PickleStepDefinitionMatch.java:42)  at io.cucumber.core.runner.ExecutionMode\$1.execute(ExecutionMode.java:10)  at io.cucumber.core.runner.TestStep.executeStep(TestStep.java:84)  at io.cucumber.core.runner.TestStep.run(TestStep.java:56)  at io.cucumber.core.runner.PickleStepTestStep.run(PickleStepTestStep.java:51)  at io.cucumber.core.runner.TestCase.run(TestCase.java:84)  at io.cucumber.core.runner.Runner.runPickle(Runner.java:75)  at io.cucumber.testng.TestNGCucumberRunner.lambda\$runScenario\$1(TestNGCucumberRunner.java:132)  at io.cucumber.core.runtime.CucumberExecutionContext.lambda\$runTestCase\$5(CucumberExecutionContext.java:137)  at io.cucumber.core.runtime.RethrowingThrowableCollector.executeAndThrow(RethrowingThrowableCollector.java:23)  at io.cucumber.core.runtime.CucumberExecutionContext.runTestCase(CucumberExecutionContext.java:137)  at io.cucumber.testng.TestNGCucumberRunner.runScenario(TestNGCucumberRunner.java:129)  at io.cucumber.testng.AbstractTestNGCucumberTests.runScenario(AbstractTestNGCucumberTests.java:35)  at java.base/jdk.internal.reflect.NativeMethodAccessorImpl.invoke0(Native Method)  at java.base/jdk.internal.reflect.NativeMethodAccessorImpl.invoke(NativeMethodAccessorImpl.java:77)  at java.base/jdk.internal.reflect.DelegatingMethodAccessorImpl.invoke(DelegatingMethodAccessorImpl.java:43)  at java.base/java.lang.reflect.Method.invoke(Method.java:568)  at org.testng.internal.invokers.MethodInvocationHelper.invokeMethod(MethodInvocationHelper.java:139)  at org.testng.internal.invokers.TestInvoker.invokeMethod(TestInvoker.java:664)  at org.testng.internal.invokers.TestInvoker.invokeTestMethod(TestInvoker.java:227)  at org.testng.internal.invokers.MethodRunner.runInSequence(MethodRunner.java:50)  at org.testng.internal.invokers.TestInvoker\$MethodInvocationAgent.invoke(TestInvoker.java:957)  at org.testng.internal.invokers.TestInvoker.invokeTestMethods(TestInvoker.java:200)  at org.testng.internal.invokers.TestMethodWorker.invokeTestMethods(TestMethodWorker.java:148)  at org.testng.internal.invokers.TestMethodWorker.run(TestMethodWorker.java:128)  at java.base/java.util.ArrayList.forEach(ArrayList.java:1511)  at org.testng.TestRunner.privateRun(TestRunner.java:848)  at org.testng.TestRunner.run(TestRunner.java:621)  at org.testng.SuiteRunner.runTest(SuiteRunner.java:443)  at org.testng.SuiteRunner.runSequentially(SuiteRunner.java:437)  at org.testng.SuiteRunner.privateRun(SuiteRunner.java:397)  at org.testng.SuiteRunner.run(SuiteRunner.java:336)  at org.testng.SuiteRunnerWorker.runSuite(SuiteRunnerWorker.java:52)  at org.testng.SuiteRunnerWorker.run(SuiteRunnerWorker.java:95)  at org.testng.TestNG.runSuitesSequentially(TestNG.java:1280)  at org.testng.TestNG.runSuitesLocally(TestNG.java:1200)  at org.testng.TestNG.runSuites(TestNG.java:1114)</p>		

#	Step / Hook Details	Status	Duration
	<pre>at org.testng.TestNG.run(TestNG.java:1082) at com.intellij.rt.testng.IDEARemoteTestNG.run(IDEARemoteTestNG.java:66) at com.intellij.rt.testng.RemoteTestNGStarter.main(RemoteTestNGStarter.java:105)</pre>		
9	And I click on link 'shopping cart' displayed into success message	SKIPPED	0.000 s
10	Then I can able to see the text "Shopping Cart"	SKIPPED	0.000 s
11	Then I can able to see the Product name "MacBook"	SKIPPED	0.000 s
12	And I change Quantity to 2	SKIPPED	0.000 s
13	And I click on 'Update' Tab	SKIPPED	0.000 s
14	Then I can see the message 'Success: You have modified your shopping cart!'	SKIPPED	0.001 s
15	Then I can see the Total £737.45	SKIPPED	0.000 s
16	And I click on 'Checkout' button	SKIPPED	0.000 s
17	Then I can see the text 'Checkout'	SKIPPED	0.000 s
18	Then I can see the Text 'New Customer'	SKIPPED	0.001 s
19	And I click on 'Guest Checkout' radio button	SKIPPED	0.000 s
20	And I click on 'Continue' tab	SKIPPED	0.000 s
21	And I fill the mandatory fields	SKIPPED	0.000 s
22	And I click on 'Continue' Button	SKIPPED	0.000 s
23	And I add Comments About your order into text area	SKIPPED	0.000 s
24	And I check the Terms & Conditions check box	SKIPPED	0.000 s
25	And I click on 'Continue' button	SKIPPED	0.000 s
26	Then I can see the message 'Warning: Payment method required!' in middle page	SKIPPED	0.001 s
	AFTER - com.tutorialsninja.demo.steps.Hook.tearDown(io.cucumber.java.Scenario)	PASSED	0.476 s
	Verify that user place order successfully		
			

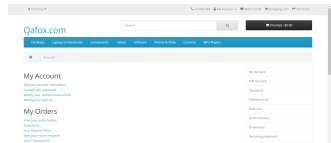
## Login Test

<b>FAILED</b>	<b>DURATION - 47.487 s</b>	Scenarios Total - 1 Pass - 0 Fail - 1 Skip - 0		Steps Total - 10 Pass - 8 Fail - 1 Skip - 1	
/ 12:11:13.485 am // 12:12:00.972 am /					



### Verify That User Should Login And Logout Successfully

<b>FAILED</b>	<b>DURATION - 47.487 s</b>		Steps Total - 10 Pass - 8 Fail - 1 Skip - 1	
/ 12:11:13.485 am // 12:12:00.972 am /				
Login Test				
@regression				

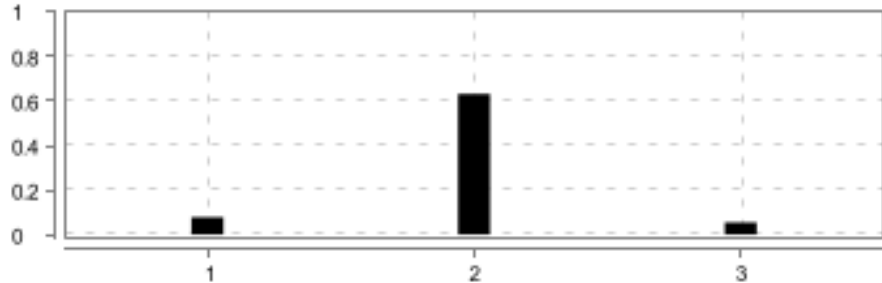

#	Step / Hook Details	Status	Duration
1	When I click on My account link	PASSED	0.110 s
2	And I click on "Login" from My account options	PASSED	0.470 s
3	And I enter Email address	PASSED	0.148 s
4	And I enter Password	PASSED	0.102 s
5	And I click on Login button	PASSED	0.869 s
6	Then I should see the text "My Account"	PASSED	0.037 s
7	And I click on My Account Link	PASSED	0.341 s
8	And I click on Log out option	PASSED	0.116 s
9	Then I should successfully logged out form that account	FAILED	40.037 s
	org.openqa.selenium.NoSuchElementException: no such element: Unable to locate element: {"method":"xpath","selector":"//h1[contains(text(),'Account Logout')]"} (Session info: chrome=120.0.6099.110) For documentation on this error, please visit: <a href="https://www.selenium.dev/documentation/webdriver/troubleshooting/errors#no-such-element-exception">https://www.selenium.dev/documentation/webdriver/troubleshooting/errors#no-such-element-exception</a> Build info: version: '4.15.0', revision: '1d14b5521b' System info: os.name: 'Windows 10', os.arch: 'amd64', os.version: '10.0', java.version: '17.0.8' Driver info: org.openqa.selenium.chrome.ChromeDriver Command: [aff4c8d38e43905ac4a995188450f510, findElement {using=xpath, value=//h1[contains(text(),'Account Logout')]} Capabilities {acceptInsecureCerts: false, browserName: chrome, browserVersion: 120.0.6099.110, chrome: {chromedriverVersion: 120.0.6099.109 (3419140ab66..., userDataDir: C:\Users\khyat\AppData\Loca...}, fedcm:accounts: true, goog:chromeOptions: {debuggerAddress: localhost:54970}, networkConnectionEnabled: false, pageLoadStrategy: normal, platformName: windows, proxy: Proxy(), se:cdp: ws://localhost:54970/devtoo..., se:cdpVersion: 120.0.6099.110, setWindowRect: true, strictFileInteractability: false, timeouts: {implicit: 0, pageLoad: 300000, script: 30000}, unhandledPromptBehavior: dismiss and notify,		

#	Step / Hook Details	Status	Duration
	<p>webauthn:extension:credBlob: true, webauthn:extension:largeBlob: true, webauthn:extension:minPinLength: true, webauthn:extension:prf: true, webauthn:virtualAuthenticators: true} Session ID: aff4c8d38e43905ac4a995188450f510</p> <p>at java.base/jdk.internal.reflect.NativeConstructorAccessorImpl.newInstance0(Native Method)  at java.base/jdk.internal.reflect.NativeConstructorAccessorImpl.newInstance(NativeConstructorAccessorImpl.java:77)  at java.base/jdk.internal.reflect.DelegatingConstructorAccessorImpl.newInstance(DelegatingConstructorAccessorImpl.java:45)  at java.base/java.lang.reflect.Constructor.newInstanceWithCaller(Constructor.java:499)  at java.base/java.lang.reflect.Constructor.newInstance(Constructor.java:480)  at org.openqa.selenium.remote.codec.w3c.W3CHttpResponseCodec.createException(W3CHttpResponseCodec.java:200)  at org.openqa.selenium.remote.codec.w3c.W3CHttpResponseCodec.decode(W3CHttpResponseCodec.java:133)  at org.openqa.selenium.remote.codec.w3c.W3CHttpResponseCodec.decode(W3CHttpResponseCodec.java:52)  at org.openqa.selenium.remote.HttpCommandExecutor.execute(HttpCommandExecutor.java:191)  at org.openqa.selenium.remote.service.DriverCommandExecutor.invokeExecute(DriverCommandExecutor.java:200)  at org.openqa.selenium.remote.service.DriverCommandExecutor.execute(DriverCommandExecutor.java:175)  at org.openqa.selenium.remote.RemoteWebDriver.execute(RemoteWebDriver.java:607)  at org.openqa.selenium.remote.ElementLocation\$ElementFinder\$2.findElement(ElementLocation.java:165)  at org.openqa.selenium.remote.ElementLocation.findElement(ElementLocation.java:59)  at org.openqa.selenium.remote.RemoteWebDriver.findElement(RemoteWebDriver.java:364)  at org.openqa.selenium.remote.RemoteWebDriver.findElement(RemoteWebDriver.java:358)  at org.openqa.selenium.support.pagefactory.DefaultElementLocator.findElement(DefaultElementLocator.java:68)  at org.openqa.selenium.support.pagefactory.internal.LocatingElementHandler.invoke(LocatingElementHandler.java:38)  at jdk.proxy2/jdk.proxy2.\$Proxy29.getText(Unknown Source)  at com.tutorialsninja.demo.utility.Utility.getTextFromElement(Utility.java:66)  at com.tutorialsninja.demo.pages.LogOutPage.verifyTextAccountLogOut(LogOutPage.java:24)  at com.tutorialsninja.demo.steps.RegisterSteps.iShouldSuccееssfullyLoggedOutFormThatAccount(RegisterSteps.java:75)  at ?.I should succееssfully logged out form that account(file:///C:/Users/khyat/IdeaProjects/tutorialsninja-com-cucumber-sw-6/src/test/resources/features/login.feature:23)</p> <p>* Not displayable characters are replaced by '?'. </p>		
10	And I should see the homepage	SKIPPED	0.000 s
	AFTER - com.tutorialsninja.demo.steps.Hook.tearDown(io.cucumber.java.Scenario)	PASSED	0.349 s
	Verify That User Should Login And Logout Successfully		
			

## Top Menu Test

<div>PASSED</div>	<div>DURATION - 8.832 s</div>	<div>Scenarios</div> <div>Total - 1</div> <div>Pass - 1</div> <div>Fail - 0</div> <div>Skip - 0</div>	<div></div>	<div>Steps</div> <div>Total - 3</div> <div>Pass - 3</div> <div>Fail - 0</div> <div>Skip - 0</div>	<div></div>
<div>/ 12:12:00.980 am // 12:12:09.812 am /</div>					

**Verify User Should Navigate To Components Page Successfully**

<div>PASSED</div> <div>DURATION - 8.832 s</div>		Steps	
/ 12:12:00.980 am // 12:12:09.812 am /		Total - 3	
Top Menu Test		Pass - 3	
@regression		Fail - 0	
		Skip - 0	

#	Step / Hook Details	Status	Duration
1	When I mouse hoover on Components tab and click	PASSED	0.078 s
2	And I click on Show All Components under components tab	PASSED	0.632 s
3	Then I should navigate successfully to Components page	PASSED	0.055 s