

# Cucumber Report

18 Dec 2023, 10:26:28

Start : Dec 18, 10:24:52.062 am

End : Dec 18, 10:26:26.135 am

Duration : 1 m 34.073 s

Features

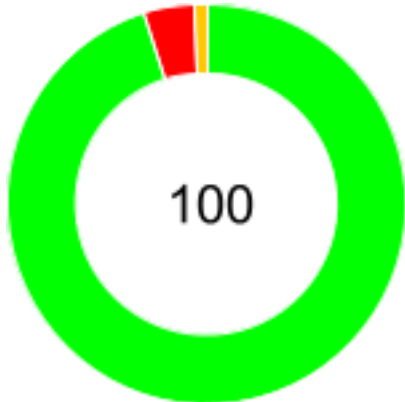
Scenarios

Steps

PASSED - 1  
FAILED - 2  
SKIPPED - 0

PASSED - 6  
FAILED - 4  
SKIPPED - 0

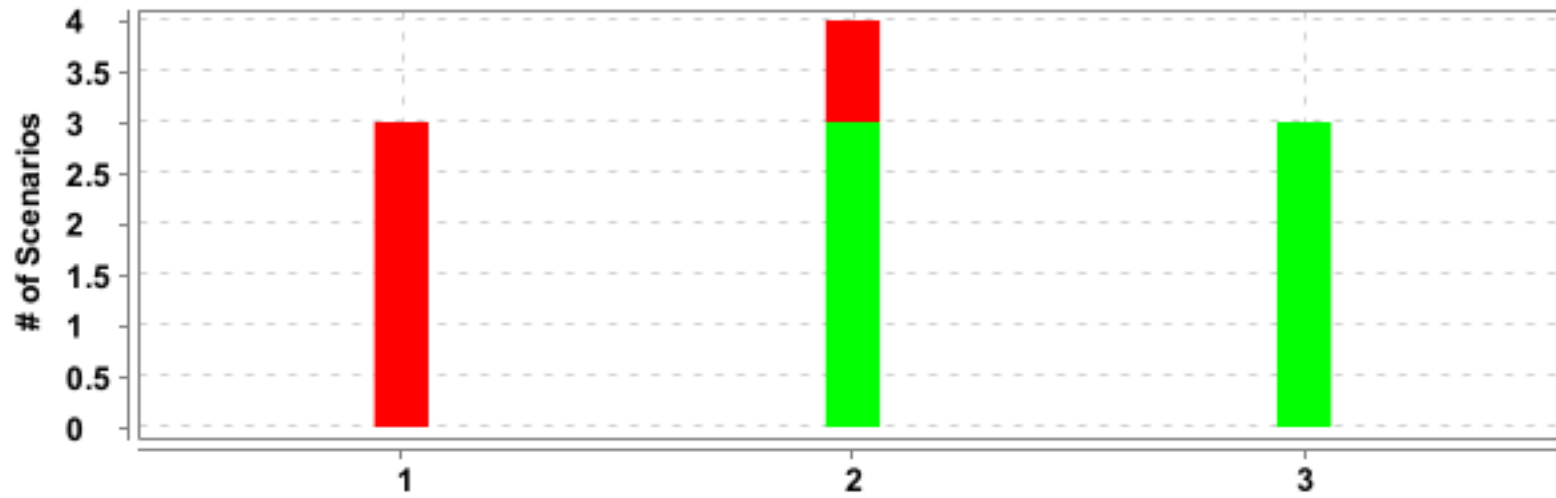
PASSED - 95  
FAILED - 4  
SKIPPED - 1



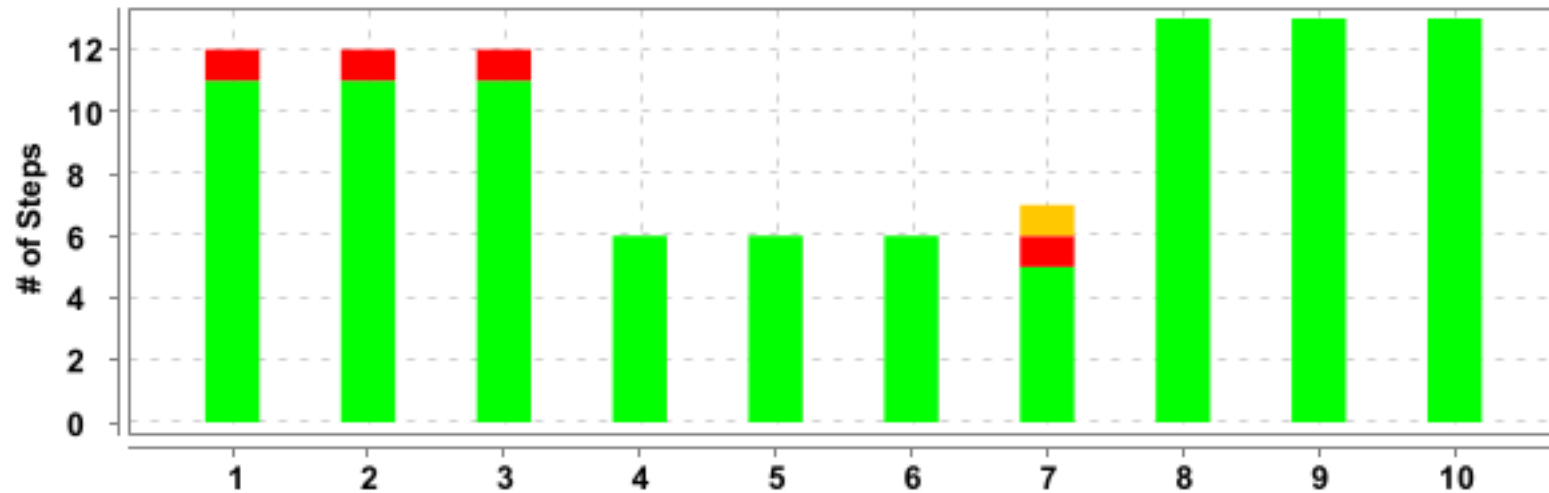
Feature		Scenario				Step			
Name	Duration	T	P	F	S	T	P	F	S
<u>Computer Page</u>	18.941 s	3	0	3	0	36	33	3	0
<u>Login Feature</u>	57.674 s	4	3	1	0	25	23	1	1
<u>Register Feature</u>	17.415 s	3	3	0	0	39	39	0	0

#	Feature Name	Scenario Name
1	<u>Computer Page</u>	<u>verify That User Should Build Your Own Computer And Add Them To Cart Successfully</u>
2		<u>verify That User Should Build Your Own Computer And Add Them To Cart Successfully</u>
3		<u>verify That User Should Build Your Own Computer And Add Them To Cart Successfully</u>
4	<u>Login Feature</u>	<u>VerifyThatUserShouldLogoutSuccessfully</u>

TAG	Scenario				Feature			
Name	T	P	F	S	T	P	F	S
@regression	10	6	4	0	3	1	2	0




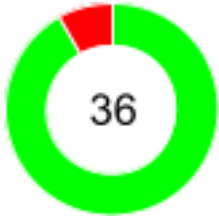
#	Feature Name	T	P	F	S	Duration
1	<u>Computer Page</u>	3	0	3	0	18.941 s
2	<u>Login Feature</u>	4	3	1	0	57.674 s
3	<u>Register Feature</u>	3	3	0	0	17.415 s



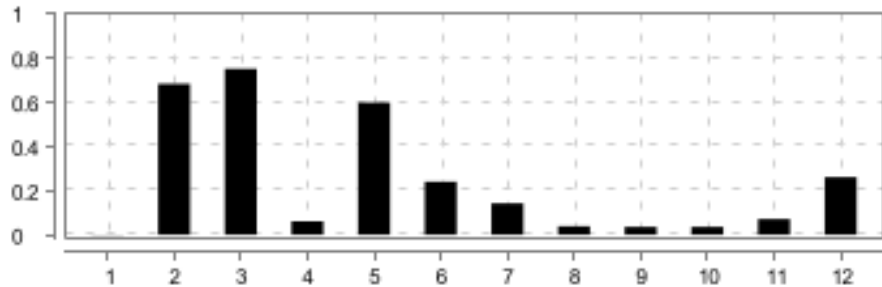
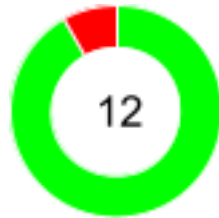
#	Feature Name	Scenario Name	T	P	F	S	Duration
1	<u>Computer Page</u>	<u>verify That User Should Build Your Own Computer And Add Them To Cart Successfully</u>	12	11	1	0	7.017 s
2		<u>verify That User Should Build Your Own Computer And Add Them To Cart Successfully</u>	12	11	1	0	5.641 s
3		<u>verify That User Should Build Your Own Computer And Add Them To Cart Successfully</u>	12	11	1	0	6.210 s
4	<u>Login Feature</u>	<u>Verify the error message with invalid credentials</u>	6	6	0	0	4.136 s
5		<u>Verify the error message with invalid credentials</u>	6	6	0	0	4.914 s
6		<u>Verify the error message with invalid credentials</u>	6	6	0	0	4.185 s
7		<u>VerifyThatUserShouldLogOutSuccessfully</u>	7	5	1	1	44.403 s
8	<u>Register Feature</u>	<u>User should create account successfully</u>	13	13	0	0	6.309 s
9		<u>User should create account successfully</u>	13	13	0	0	5.666 s

#	Feature Name	Scenario Name	T	P	F	S	Duration
10		<u>User should create account successfully</u>	13	13	0	0	5.424 s

## Computer Page

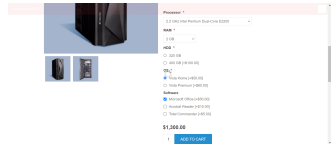
<b>FAILED</b>	DURATION - 18.941 s	Scenarios		Steps	
/ 10:24:52.062 am // 10:25:11.003 am /		Total - 3		Total - 36	
		Pass - 0		Pass - 33	
		Fail - 3		Fail - 3	
		Skip - 0		Skip - 0	

## verify That User Should Build Your Own Computer And Add Them To Cart Successfully

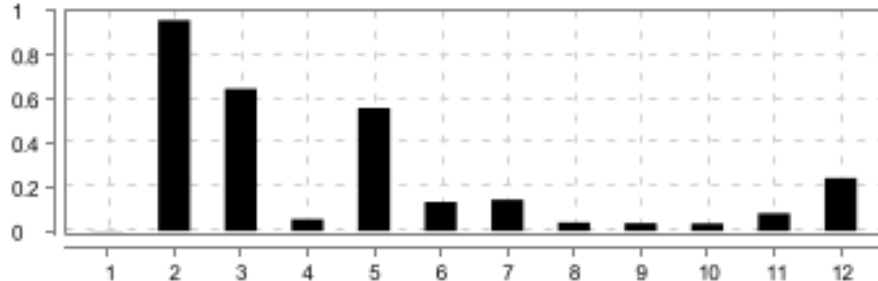

<div>FAILED</div> <div>DURATION - 7.017 s</div>		<div></div>	<div>Steps</div> <div>Total - 12</div> <div>Pass - 11</div> <div>Fail - 1</div> <div>Skip - 0</div>	<div></div>
<div>/ 10:24:52.083 am // 10:24:59.100 am /</div>				
<div>Computer Page</div>				
<div>@regression</div>				

#	Step / Hook Details	Status	Duration
1	Given I am on homepage	PASSED	0.001 s
2	When I click on Computer tab	PASSED	0.684 s
3	And I click on Desktops link	PASSED	0.752 s
4	And I should navigate to desktops page successfully	PASSED	0.061 s
5	And I click on the product name "Build your own computer"	PASSED	0.599 s
6	And I select processor "2.2 GHz Intel Pentium Dual-Core E2200"	PASSED	0.240 s
7	And I select RAM "2 GB"	PASSED	0.142 s
8	And I select HDD "320 GB"	PASSED	0.038 s
9	And I select OS "Vista Home [+\$50.00]"	PASSED	0.036 s
10	And I select software "Microsoft Office [+\$50.00]"	PASSED	0.036 s
11	And I click on add to cart button	PASSED	0.072 s
12	Then I should see product has been added to your shopping cart and get confirmation message	FAILED	0.261 s
	java.lang.AssertionError: Product does not added to cart expected [The product has been added to your shopping cart] but found [Please select HDD] at org.testng.Assert.fail(Assert.java:111)		

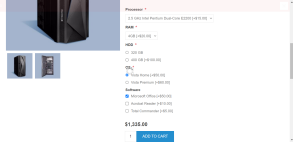


#	Step / Hook Details	Status	Duration
	<pre> at org.testng.Assert.failNotEquals(Assert.java:1578) at org.testng.Assert.assertEqualsImpl(Assert.java:150) at org.testng.Assert.assertEquals(Assert.java:132) at org.testng.Assert.assertEquals(Assert.java:656) at com.nopcommerce.demo.steps.ComputerSteps. iShouldSeeProductHasBeenAddedToYourShoppingCartAndGetConfirmationMessage(ComputerSteps.java:72)     at ?.I should see product has been added to your shopping cart and get confirmation message(file:///C:/Users/khyat/IdeaProjects/nop-commerce-demo-cucumber-sw-6/src/test/resources/features/computer.feature:28) * Not displayable characters are replaced by '?'. </pre>		
	AFTER - com.nopcommerce.demo.steps.Hook.tearDown(io.cucumber.java.Scenario)	PASSED	0.555 s
	verify That User Should Build Your Own Computer And Add Them To Cart Successfully		
			

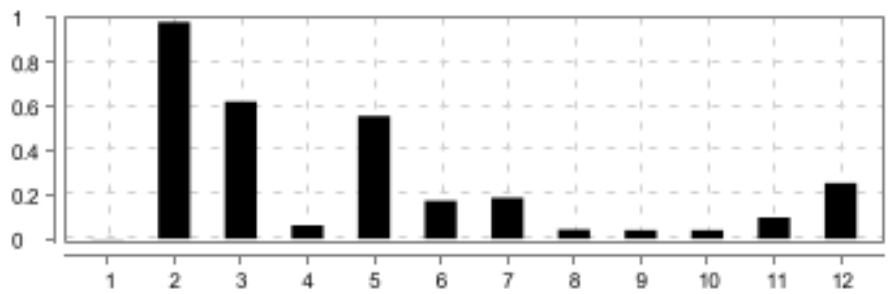

### verify That User Should Build Your Own Computer And Add Them To Cart Successfully

FAILED	DURATION - 5.641 s		<div>Steps</div> <div>Total - 12</div> <div>Pass - 11</div> <div>Fail - 1</div> <div>Skip - 0</div>	
/ 10:24:59.133 am // 10:25:04.774 am /				
Computer Page				
@regression				

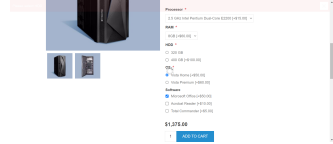
#	Step / Hook Details	Status	Duration
1	Given I am on homepage	PASSED	0.002 s
2	When I click on Computer tab	PASSED	0.959 s
3	And I click on Desktops link	PASSED	0.647 s
4	And I should navigate to desktops page successfully	PASSED	0.053 s
5	And I click on the product name "Build your own computer"	PASSED	0.559 s
6	And I select processor "2.5 GHz Intel Pentium Dual-Core E2200 [+\$15.00]"	PASSED	0.132 s
7	And I select RAM "4GB [+\$20.00]"	PASSED	0.142 s
8	And I select HDD "400 GB [+\$100.00]"	PASSED	0.039 s

#	Step / Hook Details	Status	Duration
9	And I select OS "Vista Premium [+\$60.00]"	PASSED	0.036 s
10	And I select software "Acrobat Reader [+\$10.00]"	PASSED	0.035 s
11	And I click on add to cart button	PASSED	0.081 s
12	Then I should see product has been added to your shopping cart and get confirmation message	FAILED	0.241 s
	<pre>java.lang.AssertionError: Product does not added to cart expected [The product has been added to your shopping cart] but found [Please select HDD]     at org.testng.Assert.fail(Assert.java:111)     at org.testng.Assert.failNotEquals(Assert.java:1578)     at org.testng.Assert.assertEqualsImpl(Assert.java:150)     at org.testng.Assert.assertEquals(Assert.java:132)     at org.testng.Assert.assertEquals(Assert.java:656)     at com.nopcommerce.demo.steps.ComputerSteps.iShouldSeeProductHasBeenAddedToYourShoppingCartAndGetConfirmationMessage(ComputerSteps.java:72)     at ?.I should see product has been added to your shopping cart and get confirmation message(file:///C:/Users/khyat/IdeaProjects/nop-commerce-demo-cucumber-sw-6/src/test/resources/features/computer.feature:28)     * Not displayable characters are replaced by '?'. </pre>		
	AFTER - com.nopcommerce.demo.steps.Hook.tearDown(io.cucumber.java.Scenario)	PASSED	0.455 s
	verify That User Should Build Your Own Computer And Add Them To Cart Successfully		
			



### verify That User Should Build Your Own Computer And Add Them To Cart Successfully

<b>FAILED</b> DURATION - 6.210 s / 10:25:04.793 am // 10:25:11.003 am / Computer Page @regression		Steps Total - 12 Pass - 11 Fail - 1 Skip - 0	
---	--	--	---

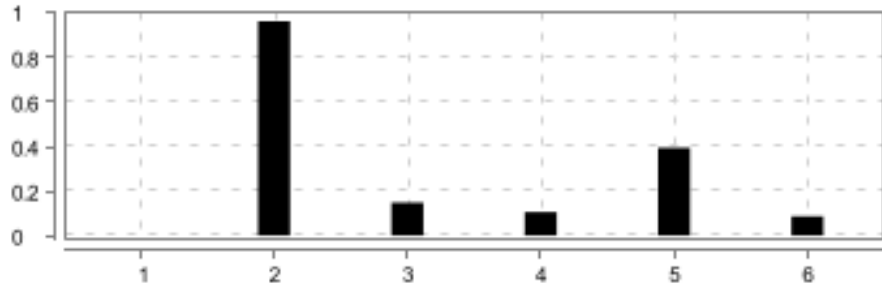

#	Step / Hook Details	Status	Duration
1	Given I am on homepage	PASSED	0.001 s
2	When I click on Computer tab	PASSED	0.982 s

#	Step / Hook Details	Status	Duration
3	And I click on Desktops link	PASSED	0.622 s
4	And I should navigate to desktops page successfully	PASSED	0.061 s
5	And I click on the product name "Build your own computer"	PASSED	0.556 s
6	And I select processor "2.5 GHz Intel Pentium Dual-Core E2200 [+\$15.00]"	PASSED	0.172 s
7	And I select RAM "8GB [+\$60.00]"	PASSED	0.186 s
8	And I select HDD "320 GB"	PASSED	0.041 s
9	And I select OS "Vista Home [+\$50.00]"	PASSED	0.038 s
10	And I select software "Total Commander [+\$5.00]"	PASSED	0.038 s
11	And I click on add to cart button	PASSED	0.097 s
12	Then I should see product has been added to your shopping cart and get confirmation message	FAILED	0.253 s
	<pre> java.lang.AssertionError: Product does not added to cart expected [The product has been added to your shopping cart] but found [Please select HDD]     at org.testng.Assert.fail(Assert.java:111)     at org.testng.Assert.failNotEquals(Assert.java:1578)     at org.testng.Assert.assertEqualsImpl(Assert.java:150)     at org.testng.Assert.assertEquals(Assert.java:132)     at org.testng.Assert.assertEquals(Assert.java:656)     at com.nopcommerce.demo.steps.ComputerSteps.iShouldSeeProductHasBeenAddedToYourShoppingCartAndGetConfirmationMessage(ComputerSteps.java:72)     at ?.I should see product has been added to your shopping cart and get confirmation message(file:///C:/Users/khyat/IdeaProjects/nop-commerce-demo-cucumber-sw-6/src/test/resources/features/computer.feature:28) * Not displayable characters are replaced by '?'. </pre>		
	AFTER - com.nopcommerce.demo.steps.Hook.tearDown(io.cucumber.java.Scenario)	PASSED	0.461 s
	verify That User Should Build Your Own Computer And Add Them To Cart Successfully		
			

## Login Feature

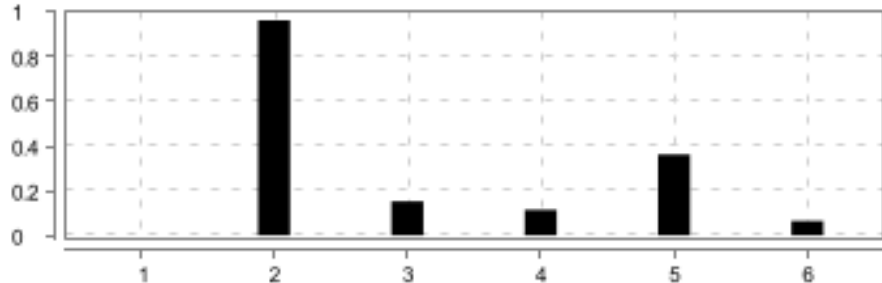

<div>FAILED</div>	<div>DURATION - 57.674 s</div>	<div>Scenarios</div> <div>Total - 4</div> <div>Pass - 3</div> <div>Fail - 1</div> <div>Skip - 0</div>	<div></div>	<div>Steps</div> <div>Total - 25</div> <div>Pass - 23</div> <div>Fail - 1</div> <div>Skip - 1</div>	<div></div>
<div>/ 10:25:11.025 am // 10:26:08.699 am /</div>					

**Verify the error message with invalid credentials**

<div>PASSED</div> <div>DURATION - 4.136 s</div>		Steps	
/ 10:25:11.026 am // 10:25:15.162 am /		Total - 6	
Login Feature		Pass - 6	
@regression		Fail - 0	
		Skip - 0	

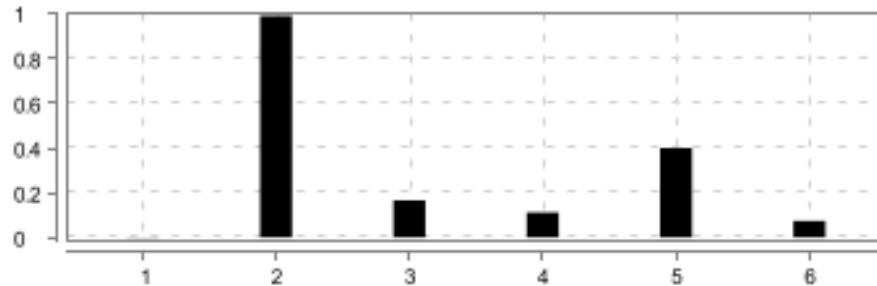

#	Step / Hook Details	Status	Duration
1	Given I am on homepage	PASSED	0.000 s
2	When I click on login link	PASSED	0.964 s
3	And I enter email "abcd123@gmail.com"	PASSED	0.148 s
4	And I enter password "xyz123"	PASSED	0.105 s
5	And I click on login button	PASSED	0.395 s
6	Then I should see the error message "Login was unsuccessful. Please correct the errors and try again. No customer account found"	PASSED	0.086 s

**Verify the error message with invalid credentials**

<div>PASSED</div> <div>DURATION - 4.914 s</div>	<div></div>	Steps	<div></div>
<div>/ 10:25:15.174 am // 10:25:20.088 am /</div>		Total - 6	
<div>Login Feature</div>		Pass - 6	
<div>@regression</div>		Fail - 0	
		Skip - 0	



#	Step / Hook Details	Status	Duration
1	Given I am on homepage	PASSED	0.000 s
2	When I click on login link	PASSED	0.963 s
3	And I enter email "xyz123@gmail.com"	PASSED	0.153 s
4	And I enter password "abc123"	PASSED	0.114 s
5	And I click on login button	PASSED	0.362 s
6	Then I should see the error message "Login was unsuccessful. Please correct the errors and try again. No customer account found"	PASSED	0.064 s

### Verify the error message with invalid credentials

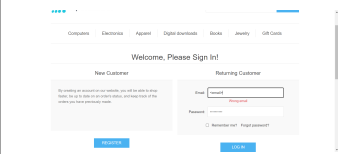
PASSED	DURATION - 4.185 s		<div>Steps</div> <div>Total - 6</div> <div>Pass - 6</div> <div>Fail - 0</div> <div>Skip - 0</div>				
/ 10:25:20.099 am // 10:25:24.284 am /							
Login Feature							
@regression							

#	Step / Hook Details	Status	Duration
1	Given I am on homepage	PASSED	0.001 s
2	When I click on login link	PASSED	0.992 s
3	And I enter email "adfafasd@gmail.com"	PASSED	0.165 s
4	And I enter password "xyz123"	PASSED	0.112 s
5	And I click on login button	PASSED	0.401 s
6	Then I should see the error message "Login was unsuccessful. Please correct the errors and try again. No customer account found"	PASSED	0.073 s


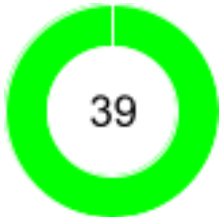
### VerifyThatUserShouldLogOutSuccessfully

FAILED		DURATION - 44.403 s			<div>Steps</div> <div>Total - 7</div> <div>Pass - 5</div> <div>Fail - 1</div> <div>Skip - 1</div>	
/ 10:25:24.296 am // 10:26:08.699 am /						
Login Feature						
@regression						

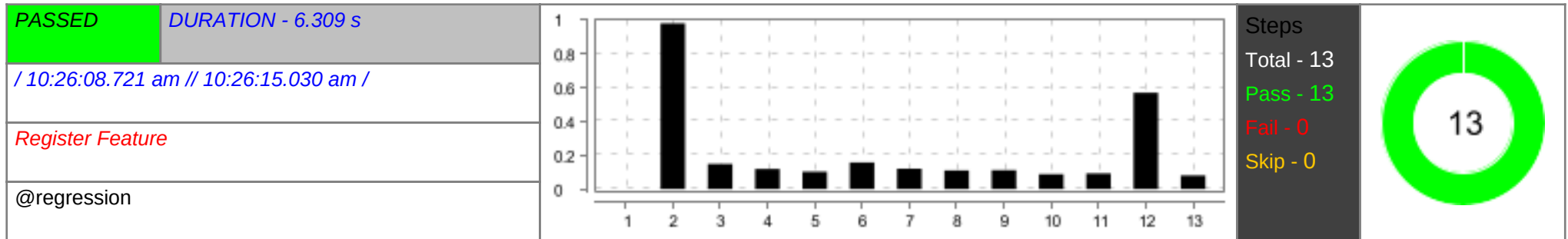
#	Step / Hook Details	Status	Duration
1	Given I am on homepage	PASSED	0.000 s
2	When I click on login link	PASSED	0.954 s
3	And I enter email "<email>"	PASSED	0.150 s
4	And I enter password "<password>"	PASSED	0.124 s
5	And I click on login button	PASSED	0.094 s
6	And I click on logOut link  org.openqa.selenium.NoSuchElementException: no such element: Unable to locate element: {"method":"xpath","selector":"//a[normalize-space()='Log out']"} (Session info: chrome=120.0.6099.72) For documentation on this error, please visit: <a href="https://www.selenium.dev/documentation/webdriver/troubleshooting/errors#no-such-element-exception">https://www.selenium.dev/documentation/webdriver/troubleshooting/errors#no-such-element-exception</a> Build info: version: '4.16.0', revision: '15400459dd*' System info: os.name: 'Windows 10', os.arch: 'amd64', os.version: '10.0', java.version: '17.0.8' Driver info: org.openqa.selenium.chrome.ChromeDriver Command: [6649171f2ee41ab48fbfb84554bd08dd, findElement {using=xpath, value=//a[normalize-space()='Log out']}] Capabilities {acceptInsecureCerts: false, browserName: chrome, browserVersion: 120.0.6099.72, chrome: {chromedriverVersion: 120.0.6099.71 (9729082fe617..., userDataDir: C:\Users\khyat\AppData\Loca..., fedcm:accounts: true, goog:chromeOptions: {debuggerAddress: localhost:58274}, networkConnectionEnabled: false, pageLoadStrategy: normal, platformName: windows, proxy: Proxy(), se:cdp: ws://localhost:58274/devtoo..., se:cdpVersion: 120.0.6099.72, setWindowRect: true, strictFileInteractability: false, timeouts: {implicit: 0, pageLoad: 300000, script: 30000}, unhandledPromptBehavior: dismiss and notify, webauthn:extension:credBlob: true, webauthn:extension:largeBlob: true, webauthn:extension:minPinLength: true, webauthn:extension:prf: true, webauthn:virtualAuthenticators: true} Session ID: 6649171f2ee41ab48fbfb84554bd08dd at java.base/jdk.internal.reflect.NativeConstructorAccessorImpl.newInstance0(Native Method) at java.base/jdk.internal.reflect.NativeConstructorAccessorImpl.newInstance(NativeConstructorAccessorImpl.java:77) at java.base/jdk.internal.reflect.DelegatingConstructorAccessorImpl.newInstance(DelegatingConstructorAccessorImpl.java:45) at java.base/java.lang.reflect.Constructor.newInstanceWithCaller(Constructor.java:499) at java.base/java.lang.reflect.Constructor.newInstance(Constructor.java:480) at org.openqa.selenium.remote.codec.w3c.W3CHttpResponseCodec.createException(W3CHttpResponseCodec.java:200) at org.openqa.selenium.remote.codec.w3c.W3CHttpResponseCodec.decode(W3CHttpResponseCodec.java:133) at org.openqa.selenium.remote.codec.w3c.W3CHttpResponseCodec.decode(W3CHttpResponseCodec.java:52) at org.openqa.selenium.remote.HttpCommandExecutor.execute(HttpCommandExecutor.java:191) at org.openqa.selenium.remote.service.DriverCommandExecutor.invokeExecute(DriverCommandExecutor.java:200) at org.openqa.selenium.remote.service.DriverCommandExecutor.execute(DriverCommandExecutor.java:175) at org.openqa.selenium.remote.RemoteWebDriver.execute(RemoteWebDriver.java:523)	FAILED	40.058 s

#	Step / Hook Details	Status	Duration
	<pre> at org.openqa.selenium.remote.ElementLocation\$ElementFinder\$2.findElement(ElementLocation.java:165) at org.openqa.selenium.remote.ElementLocation.findElement(ElementLocation.java:59) at org.openqa.selenium.remote.RemoteWebDriver.findElement(RemoteWebDriver.java:360) at org.openqa.selenium.remote.RemoteWebDriver.findElement(RemoteWebDriver.java:354) at org.openqa.selenium.support.pagefactory.DefaultElementLocator.findElement(DefaultElementLocator.java:68) at org.openqa.selenium.support.pagefactory.internal.LocatingElementHandler.invoke(LocatingElementHandler.java:38) at jdk.proxy2/jdk.proxy2.\$Proxy29.click(Unknown Source) at com.nopcommerce.demo.utility.Utility.clickOnElement(Utility.java:52) at com.nopcommerce.demo.pages.HomePage.clickOnLogOutLink(HomePage.java:64) at com.nopcommerce.demo.steps.LoginSteps.iClickOnLogOutLink(LoginSteps.java:56) at ?.I click on logOut link(file:///C:/Users/khyat/IdeaProjects/nop-commerce-demo-cucumber-sw-6/src/test/resources/features/login.feature:42) * Not displayable characters are replaced by '?'. </pre>		
7	Then I should see the Home page displayed with "Welcome to our store" message	SKIPPED	0.000 s
	AFTER - com.nopcommerce.demo.steps.Hook.tearDown(io.cucumber.java.Scenario)	PASSED	0.573 s
	VerifyThatUserShouldLogOutSuccessfully		
			

## Register Feature

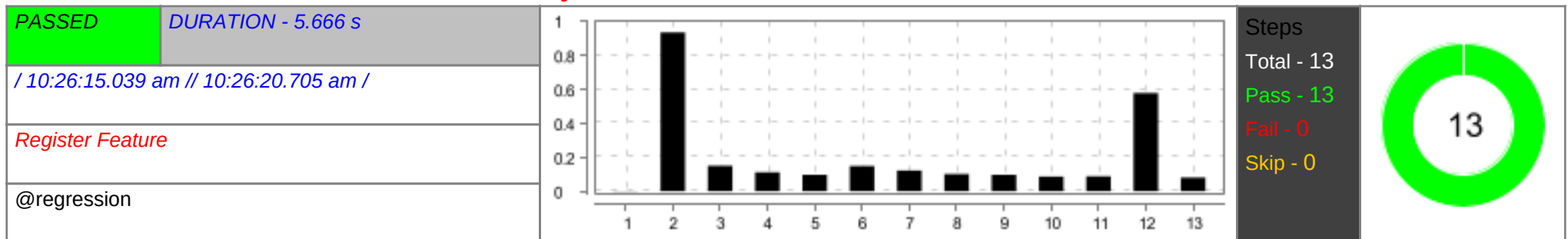
PASSED	DURATION - 17.415 s	Scenarios		Steps	
/ 10:26:08.720 am // 10:26:26.135 am /		Total - 3		Total - 39	
		Pass - 3		Pass - 39	
		Fail - 0		Fail - 0	
		Skip - 0		Skip - 0	

User should create account successfully



#	Step / Hook Details	Status	Duration
1	Given I am on homepage	PASSED	0.000 s
2	When I click on register link	PASSED	0.980 s
3	And I click on radio button "Female"	PASSED	0.148 s
4	And I enter "Khyati" in first name field	PASSED	0.119 s
5	And I enter "Savla" in last name field	PASSED	0.102 s
6	And I select "1" from day dropdown	PASSED	0.157 s
7	And I select "January" from month dropdown	PASSED	0.121 s
8	And I select "1989" from year dropdown	PASSED	0.110 s
9	And I enter "khyatisavla01@gmail.com" in Email id field	PASSED	0.112 s
10	And I enter "khyati123" in password field	PASSED	0.087 s
11	And I User enter "khyati123" in confirm password field	PASSED	0.092 s
12	And I click on register button again	PASSED	0.569 s
13	Then I should navigate to the Home page successfully and get message "Your registration completed"	PASSED	0.080 s

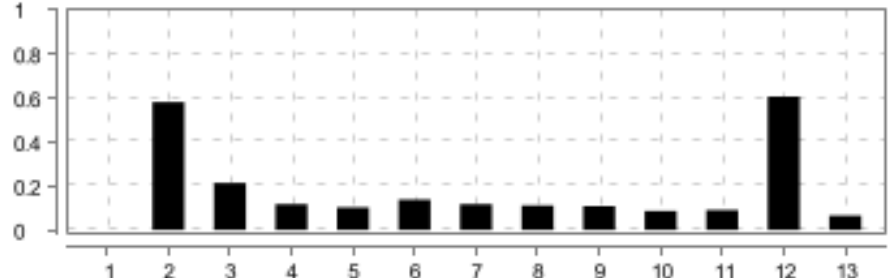
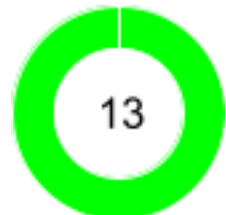
### User should create account successfully





#	Step / Hook Details	Status	Duration
1	Given I am on homepage	PASSED	0.001 s
2	When I click on register link	PASSED	0.936 s
3	And I click on radio button "Male"	PASSED	0.150 s
4	And I enter "Sanket" in first name field	PASSED	0.111 s
5	And I enter "Savla" in last name field	PASSED	0.096 s
6	And I select "2" from day dropdown	PASSED	0.148 s
7	And I select "March" from month dropdown	PASSED	0.122 s
8	And I select "1987" from year dropdown	PASSED	0.101 s
9	And I enter "sanketsavla01@gmail.com" in Email id field	PASSED	0.096 s
10	And I enter "sanket123" in password field	PASSED	0.086 s
11	And I User enter "sanket123" in confirm password field	PASSED	0.088 s
12	And I click on register button again	PASSED	0.579 s
13	Then I should navigate to the Home page successfully and get message "Your registration completed"	PASSED	0.080 s

### User should create account successfully

PASSED	DURATION - 5.424 s		<b>Steps</b> Total - 13 Pass - 13 Fail - 0 Skip - 0	
/ 10:26:20.711 am // 10:26:26.135 am /				
Register Feature				
@regression				

#	Step / Hook Details	Status	Duration
1	Given I am on homepage	PASSED	0.000 s
2	When I click on register link	PASSED	0.581 s
3	And I click on radio button "Male"	PASSED	0.214 s
4	And I enter "Jiyan" in first name field	PASSED	0.118 s
5	And I enter "Savla" in last name field	PASSED	0.102 s
6	And I select "3" from day dropdown	PASSED	0.138 s
7	And I select "April" from month dropdown	PASSED	0.118 s
8	And I select "2017" from year dropdown	PASSED	0.112 s
9	And I enter "jiyansavla01@gmail.com" in Email id field	PASSED	0.108 s

#	Step / Hook Details	Status	Duration
10	And I enter "jiyan123" in password field	PASSED	0.086 s
11	And I User enter "jiyan123" in confirm password field	PASSED	0.090 s
12	And I click on register button again	PASSED	0.607 s
13	Then I should navigate to the Home page successfully and get message "Your registration completed"	PASSED	0.065 s