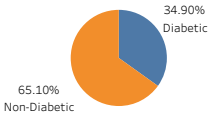
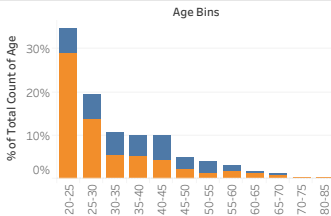


HealthCare Dashboard - Riddhi Tokdar

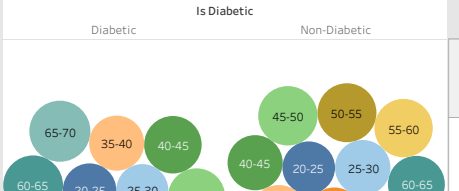
Diabetic vs Non-Diabetic



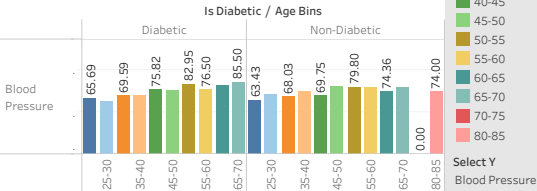
Age Distribution



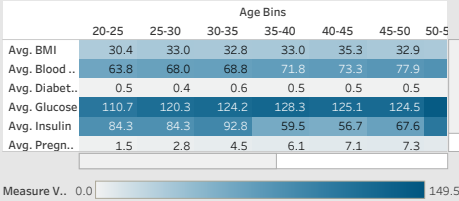
Average Blood Pressure



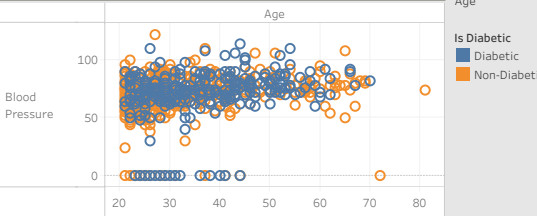
Avg Blood Pressure for Age Groups



Heat Map per age grop



Age vs Blood Pressure



Age Bins

- 20-25
- 25-30
- 30-35
- 35-40
- 40-45
- 45-50
- 50-55
- 55-60
- 60-65
- 65-70
- 70-75
- 80-85

Select Y

Blood Pressure

Select X

Age

Is Diabetic

Diabetic

Non-Diabetic