



Bank Loan Report | Summary

Total Loan Applications

38.6K

MTD

4.3K

MOM

13.0%

Total Funded Amount

\$435.8M

MTD

\$54.0M

MOM

13.0%

Total Amount Received

\$473.1M

MTD

\$58.1M

MOM

15.8%

AVG Interest Rate

12.0%

MTD

12.4%

MOM

3.5%

AVG DTI Rate

13.3%

MTD

13.7%

MOM

2.7%

SUMMARY

OVERVIEW

DETAILS

STATE

All

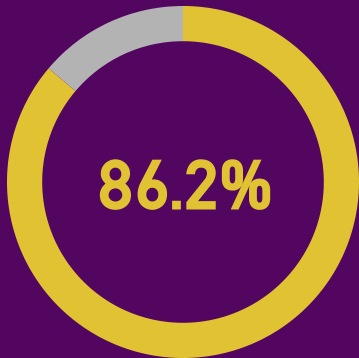
GRADE

All

PURPOSE

All

GOOD LOAN



Good Loan Application

33K

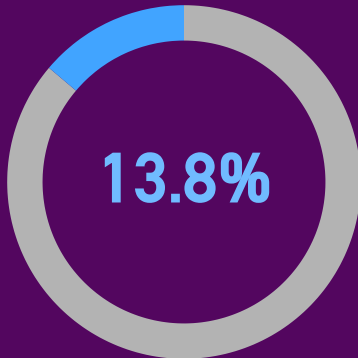
Good Loan Funded Amount

\$370.2M

Good Loan Recieved Amount

\$435.8M

BAD LOAN



Bad Loan Application

5K

Bad Loan Funded Amount

\$65.5M

Bad Loan Recieved Amount

\$37.3M

LOAN STATUS

loan_status	Total Loan Applications	Total Funded Amount	Total Amount Recieved	MTD Funded Amount	MTD Amount Recieved	Average Interest Rate	Average dti Rate
Current	1098	\$1,88,66,500	\$2,41,99,914	\$39,46,625	\$49,34,318	15.10%	14.72%
Charged Off	5333	\$6,55,32,225	\$3,72,84,763	\$87,32,775	\$53,24,211	13.88%	14.00%
Fully Paid	32145	\$35,13,58,350	\$41,15,86,256	\$4,13,02,025	\$4,78,15,851	11.64%	13.17%
Grand Total	38576	\$43,57,57,075	\$47,30,70,933	\$5,39,81,425	\$5,80,74,380	12.05%	13.33%

Bank Loan Report | Overview



SUMMARY

OVERVIEW

DETAILS

SELECT MEASURE

Total Loan Applicati... ▼

STATE

All ▼

GRADE

All ▼

GOOD Vs BAD

Bad Loan ▼

Total Loan Applications

5333

MTD

0.6K

MOM

16.3%

Total Funded Amount

\$65.5M

MTD

\$8.7M

MOM

16.3%

Total Amount Received

\$37.3M

MTD

\$5.3M

MOM

33.3%

AVG Interest Rate

13.9%

MTD

14.3%

MOM

-0.4%

AVG DTI Rate

14.0%

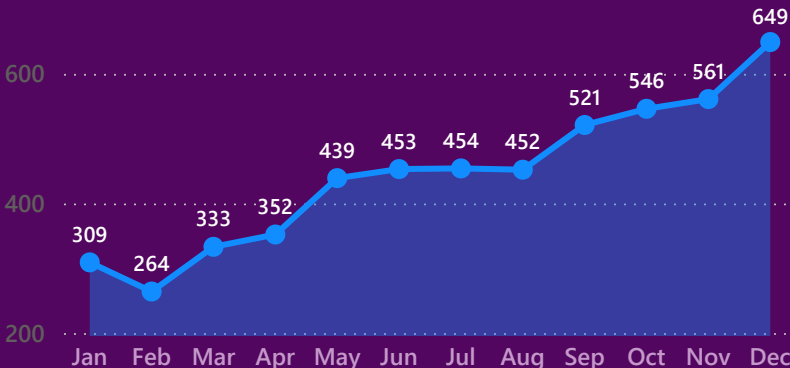
MTD

14.7%

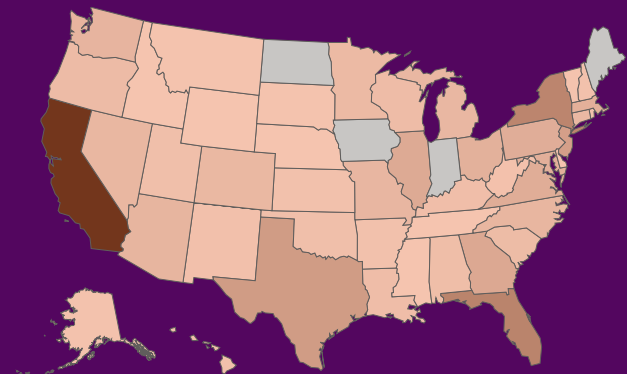
MOM

4.3%

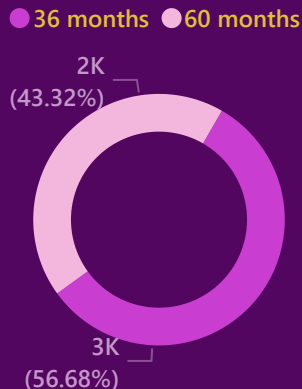
Total Loan Applications by Month



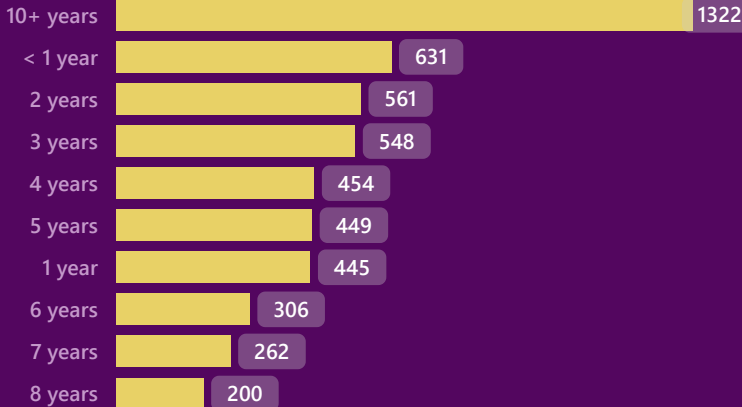
Total Loan Applications by State



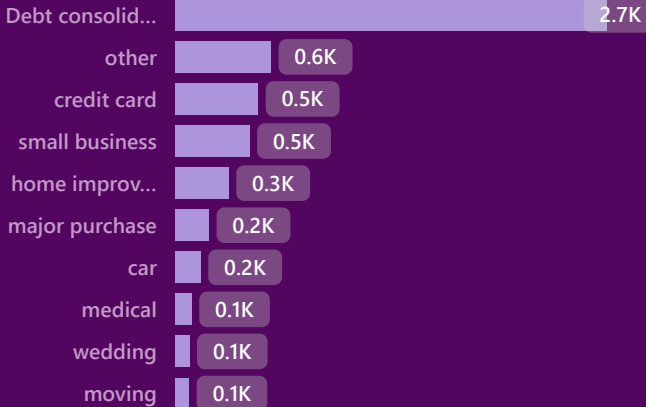
Total Loan Applications by Term




Total Loan Applications by Employee Length



Total Loan Applications by Purpose



Total Loan Applications by Home Ownership



✕

✓

1 Date Table = CALENDAR(MIN(bank_loan_data[issue_date]),MAX(bank_loan_data[issue_date]))

▼



Bank Loan Report | DETAILS

Total Loan Applications

5333

MTD

0.6K

MOM

16.3%

Total Funded Amount

\$65.5M

MTD

\$8.7M

MOM

16.3%

Total Amount Received

\$37.3M

MTD

\$5.3M

MOM

33.3%

AVG Interest Rate

13.9%

MTD

14.3%

MOM

-0.4%

AVG DTI Rate

14.0%

MTD

14.7%

MOM

4.3%

SUMMARY

OVERVIEW

DETAILS

STATE

All

GRADE

All

GOOD Vs BAD

Bad Loan

id	Purpose	Home Ownership	Grade	Sub Grade	Issue Date	Funded Amount	Int Rate	Installment	Amount Recieved
65426	car	MORTGAGE	B	B1	09 August 2021	\$4,000	0.11	131.22	\$2,755
207910	car	MORTGAGE	A	A2	08 January 2021	\$2,225	0.07	69.14	\$2,508
211723	car	OWN	C	C2	08 January 2021	\$8,000	0.11	262.26	\$2,135
290803	car	RENT	C	C2	08 March 2021	\$3,000	0.11	98.70	\$2,798
349789	car	MORTGAGE	C	C5	08 June 2021	\$5,000	0.12	166.77	\$3,897
356798	car	MORTGAGE	C	C5	08 October 2021	\$6,500	0.13	219.14	\$2,625
359401	car	RENT	C	C3	08 October 2021	\$6,000	0.12	200.47	\$5,104
362098	car	RENT	D	D2	08 November 2021	\$4,000	0.14	136.08	\$2,685
384963	car	RENT	B	B1	09 March 2021	\$8,000	0.11	261.71	\$6,197
386587	car	OTHER	C	C1	09 April 2021	\$10,000	0.13	334.67	\$1,098
387827	car	MORTGAGE	A	A1	09 April 2021	\$8,000	0.07	248.37	\$1,982
388538	car	RENT	A	A4	09 April 2021	\$16,500	0.09	527.13	\$5,797
389170	car	MORTGAGE	A	A2	09 April 2021	\$12,000	0.08	374.29	\$3,151
393852	car	OWN	B	B4	09 May 2021	\$9,000	0.12	50.58	\$1,045
393966	car	RENT	C	C2	09 April 2021	\$5,000	0.13	168.09	\$1,285
402318	car	RENT	B	B5	09 May 2021	\$3,200	0.12	106.61	\$3,140
405898	car	MORTGAGE	A	A5	09 June 2021	\$12,000	0.10	385.14	\$2,306
406643	car	RENT	C	C2	09 June 2021	\$5,600	0.13	188.27	\$2,815
428387	car	OWN	C	C2	09 July 2021	\$4,200	0.13	141.20	\$282