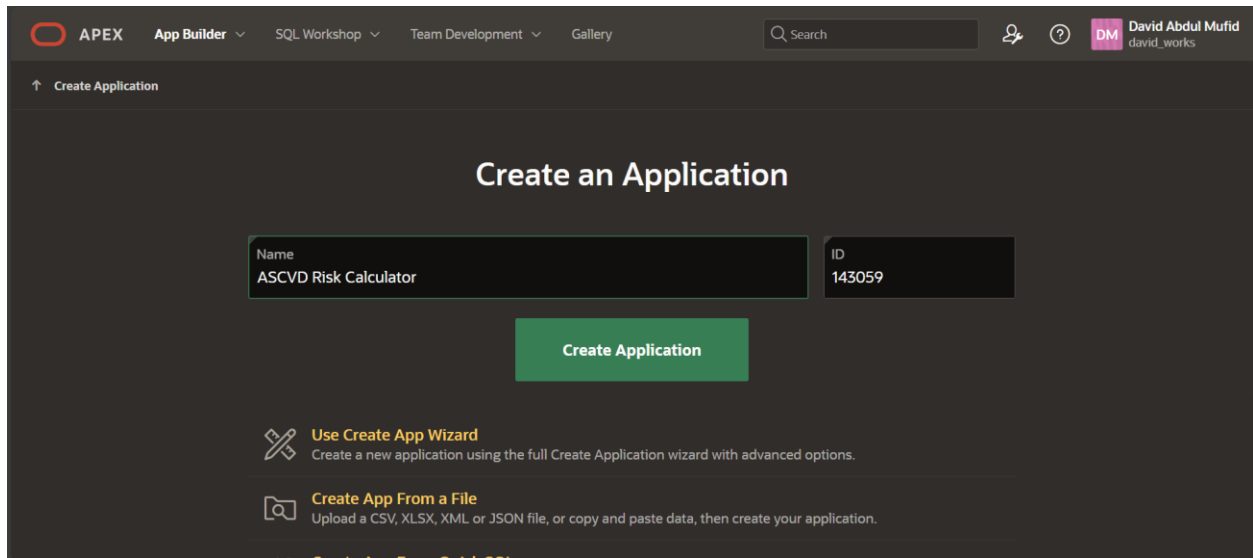


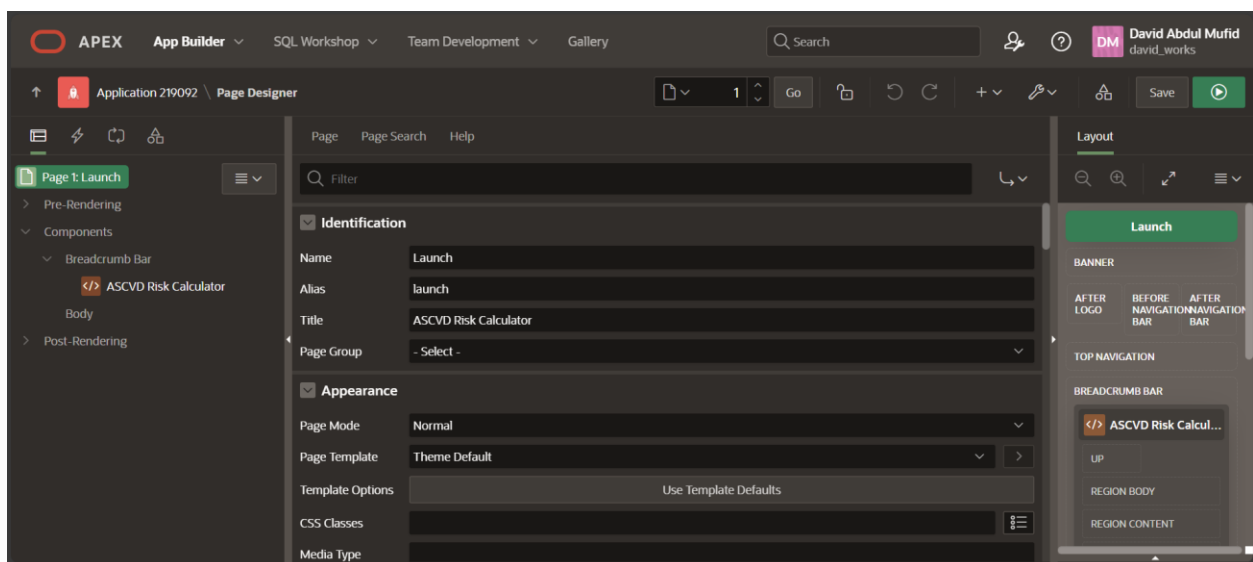
Name : David Abdul Mufid
Group name : KaMuMu (Group 1)

Lab 1 APEX Application Setup

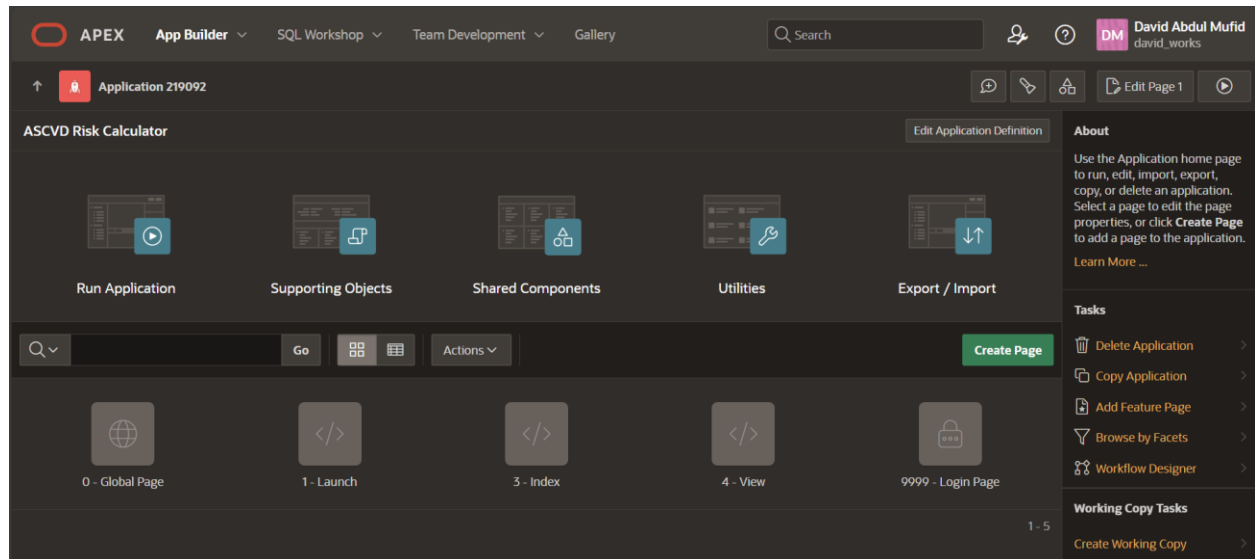
Task 1: Create the Application



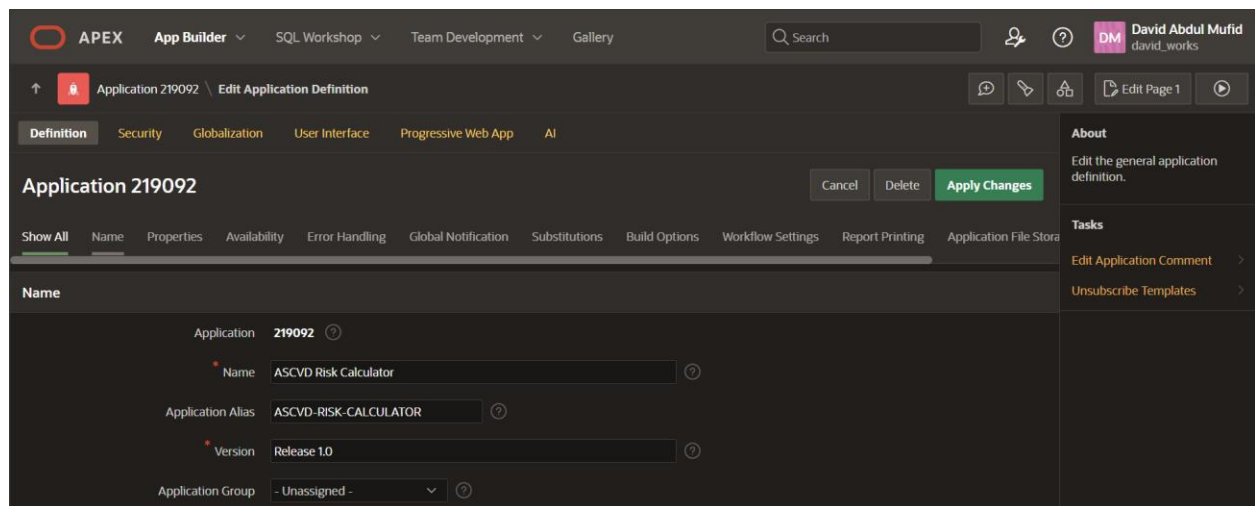
Task 2: Launch Page



Task 3: Use the Create Page



Task 4: Change application home page



APEX

App Builder

SQL Workshop

Team Development

Gallery

Search

DM

David Abdul Mufid

david_works

Application 219092 \ User Interfaces

Edit Page 1

Definition

Security

Globalization

User Interface

Progressive Web App

AI

Application 219092

Cancel

Apply Changes

Show All

Icon

Logo

Attributes

Navigation Menu

Navigation Bar

JavaScript

CSS

Concatenated Files

Advanced

Attributes

Enable End Users to choose Theme Style

Add "Built with APEX" to Footer

Auto Dismiss Success Messages

Home URL

Login URL

Theme

Universal Theme

About

Edit the Application's User Interface definitions.

Lab 2 Sign Up for Code Console

Task 1: Sign Up for Code Console

The screenshot shows the 'My Account' page in the Oracle Health Code Console. The header includes the Oracle Health logo, the word 'code', and navigation tabs for 'My Applications' and 'My Account'. The user's email, davidmufid24@gmail.com, is displayed in the top right. The main content area is titled 'My Account' and shows the email davidmufid24@gmail.com. Below this are 'View' and 'Edit' buttons. A 'User Information' section contains the following details:

User Information	
Full Name First Name Last Name	Member for 21 hours
Email Address davidmufid24@gmail.com	Cerner Care user ID https://cernercare.com/accounts/person/b6b6b2f0-72ba-4468-ba07-6e2f4f3f6855
Time Zone America/Chicago	

At the bottom of the section, it states: 'I am an Authorized Representative of University of Missouri-Kansas City'.

Task 2: Register a new application

The screenshot shows the 'My Applications' page in the Oracle Health Code Console. The header is identical to the previous page. The main content area is titled 'My Applications' and includes a '+ New Application' button. Below the title is a search bar and a 'View' dropdown menu set to 'Grid'. The 'Sort by' dropdown is set to 'Name: A-Z'. The page indicates 'Showing 1 result' and displays a card for 'LiveLabs - ASCVD Risk Calculator' with an external link icon. The card contains the following information:

Application Type	FHIR® Version
Provider	R4
Application ID 4564177d-425c-4fc0-a02f-d20423e8ac2f	
Client ID f1e439c9-4a26-44ac-a6e4-9893a9cac2c8	