
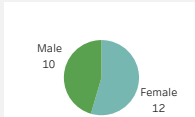


## HR DASHBOARD

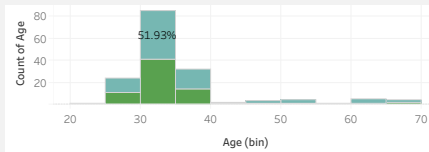
### Who work with us ?



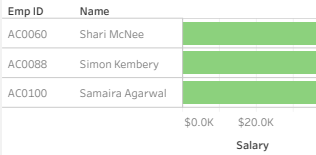
### Gender split of staff



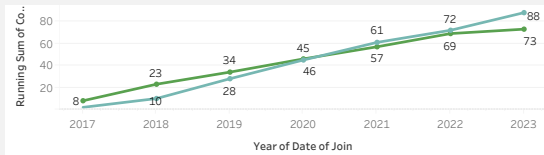
### Age Wise staff distribution



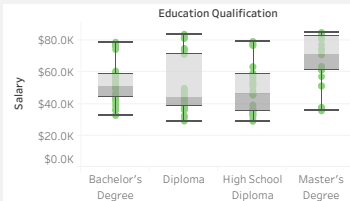
### Who get most money



### How did you grow over time ?



### Master's degree holders are paid more



### Sales and marketing people have high leave balance

Job Title	Avg. Leave Balance		Gender	
	Female	Male	Female	Male
Chocolatier	13.44	19.00	1.00	4.00
Marketing Manager	20.00	13.83	2.00	0.00
Marketing Specialist	17.57	15.33	2.00	1.00
Packaging Associate	16.67	19.50	3.00	3.00
Product Manager	16.11	14.14	1.00	0.00
Production Operator	16.10	17.90	0.00	2.00
Quality Control	13.22	17.25	0.00	1.00
Research Analyst	15.00	15.67	0.00	2.00
Research Scientist	15.00	20.75	1.00	3.00
Sales Representative	17.60	16.50	3.00	0.00