


LONG



Earnings

Dividend

Date

	zero	one	two	score	level
Weekly Imp	red	green	blue (after red)		
Daily Imp	red	green	blue (after red)		
Daily price	above value	in value zone	below value		
False bkout	none	in place	near		
Perfection	neither time	one timeframe	both timeframes		

Is this an A trade?

Bounce

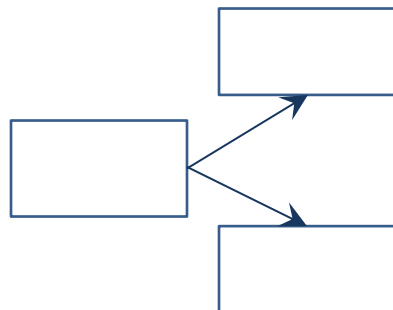
>50 ma

% short

Days cov

\$ Risk

Size



After entry

"A" target

Soft

Hard


Stops



Move stop to  
breakeven at:

- ☐ Filled
- ☐ Stop entered
- ☐ Diary entered
- ☐ Tgt entered

LONG



Earnings

Dividend

Date

	zero	one	two	score	level
Weekly Imp	red	green	blue (after red)		
Daily Imp	red	green	blue (after red)		
Daily price	above value	in value zone	below value		
False bkout	none	in place	near		
Perfection	neither time	one timeframe	both timeframes		

Is this an A trade?

Bounce

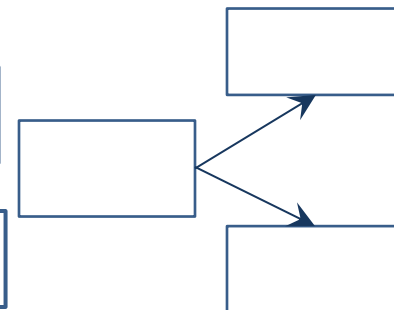
>50 ma

% short

Days cov

\$ Risk

Size



After entry

"A" target

Soft

Hard

Stops



Move stop to  
breakeven at:

- ☐ Filled
- ☐ Stop entered
- ☐ Diary entered
- ☐ Tgt entered