

super store sale dashboard

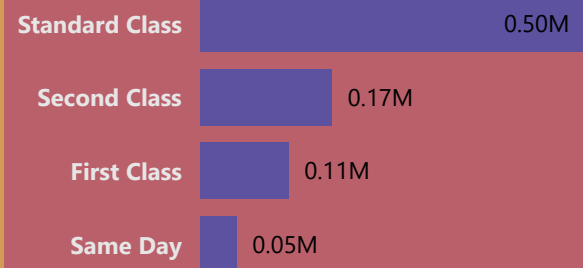
Sale

1.6M

Sales by Category



Sales by Ship Mode



Region

Central

East

South

West

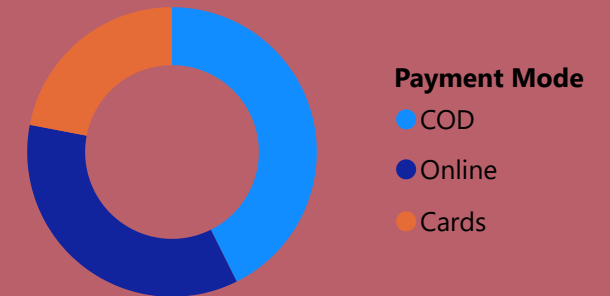
Profit

175K

Sales by Sub-Category

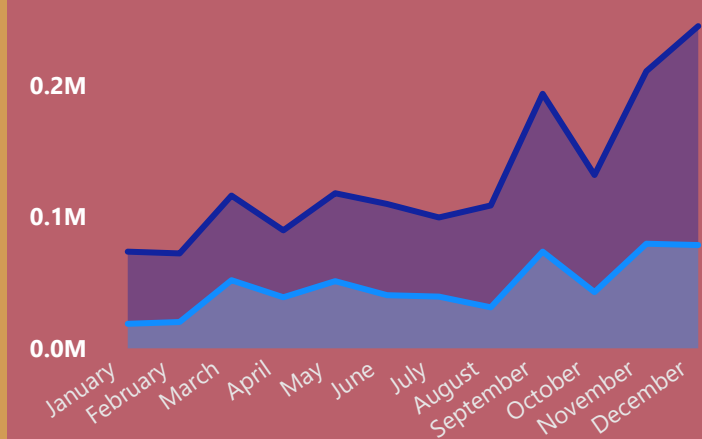


Sales by Payment Mode



Sum of Sales by Month and Year

Year ● 2019 ● 2020



Sum of Profit by Month and Year

Year ● 2019 ● 2020

