

Facebook phishing page

Bcs201019 & Bcs201018

Table of content:

1.Introduction	3
2.Insatalling softwares.....	3
3.Xampp installation.....	4
4.Running Xampp.....	8
i.Starting apache	
ii.Starting mysql	
5.Installing notepad++	12
6.Codes.....	13
i.Html code for phishing	
ii.Php code	
iii.Css code	
7.Facebook login page.....	18
8.Php page.....	21
9.Installation of Filezilla	22
10.Installation of Heidisql.....	24
11.Database Server	26
12. Conclusion.....	26

Introduction:

Phishing is a form or method hackers use to steal password from their victims simply by cloning a website and create a fake of the original website, example facebook,instagram,twitter, Email Account Upgrade Scam , The Fake Invoice Scam , linkedIn e.t.c.

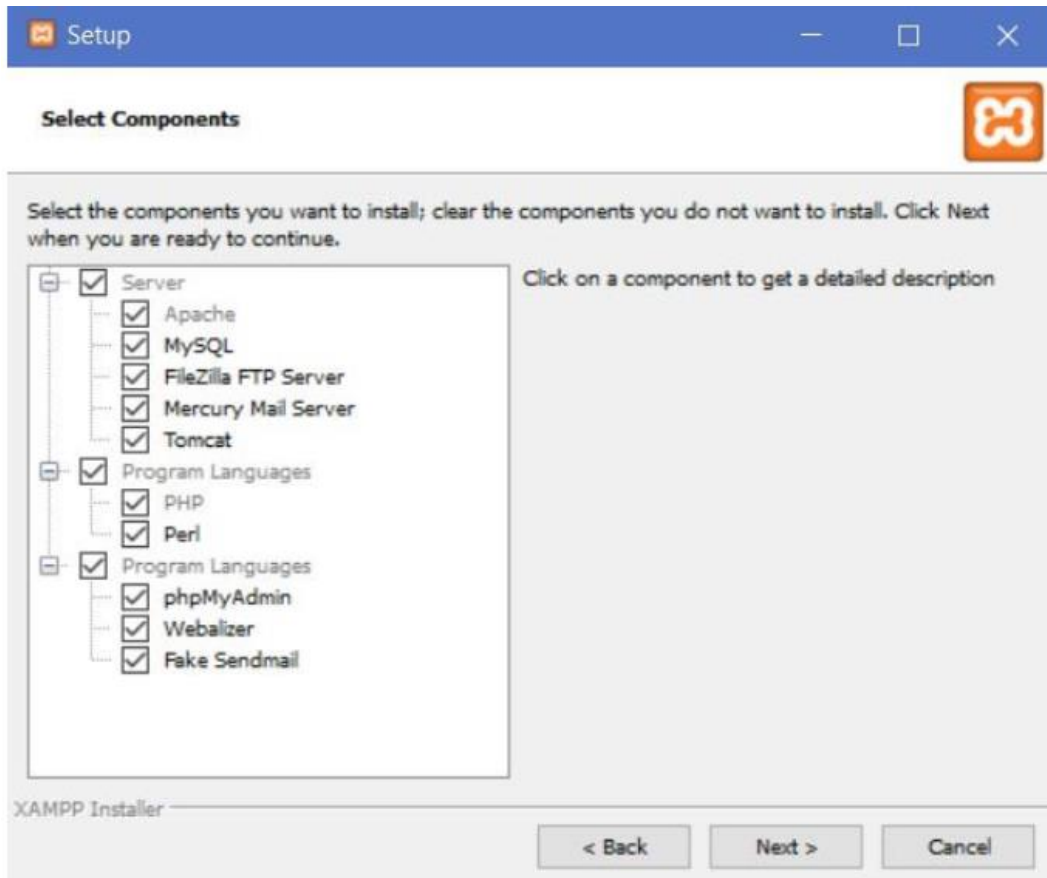
Face book phishing is when someone tries to get access to your Face book account by sending you a suspicious message or link that asks for your personal information. If they get into your account, they may use your account to send spam.

The hacker creates the fake websites and sends its links to victim and lure him or her to put in login details, when the victim puts in his login details, the hacker automatically receives them and could make his modification by changing passwords and others to prevent the victim from accessing his or her account, or the hacker could simply do nothing and watch every move you make in that account.

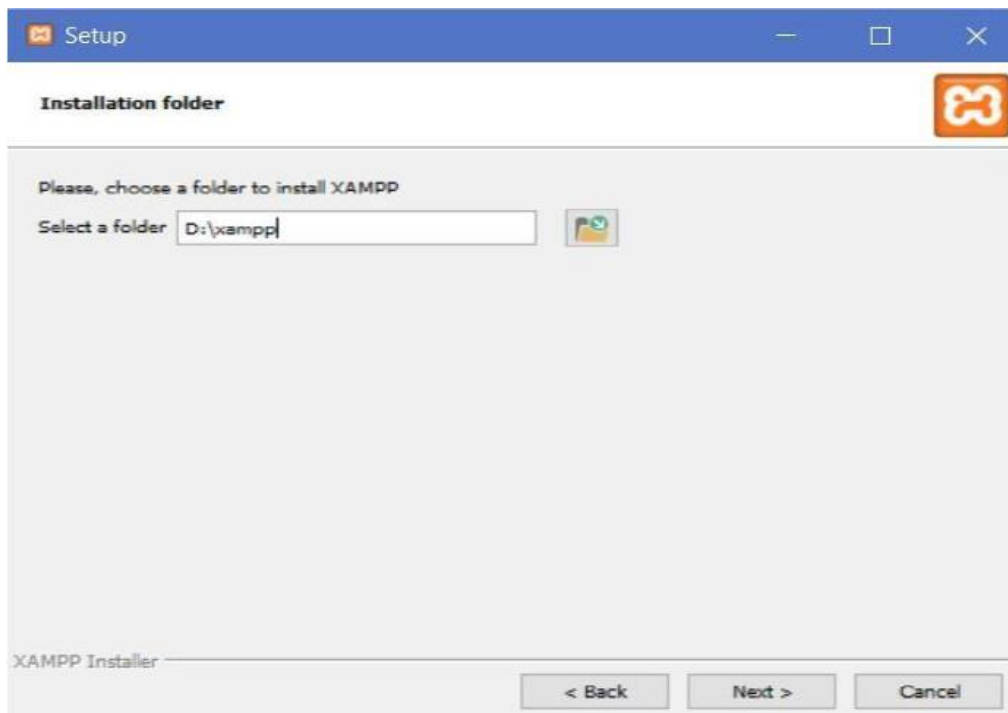
Setup and installation of Xampp:

Download XAMPP from <http://www.apachefriends.org/en/xampp.html>. *XAMPP for Windows exists in three different flavors. The “Installer” version is “probably the most comfortable way to install XAMPP” according to the XAMPP website*

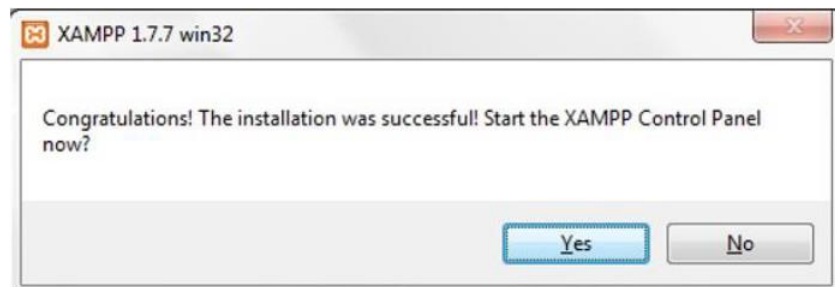




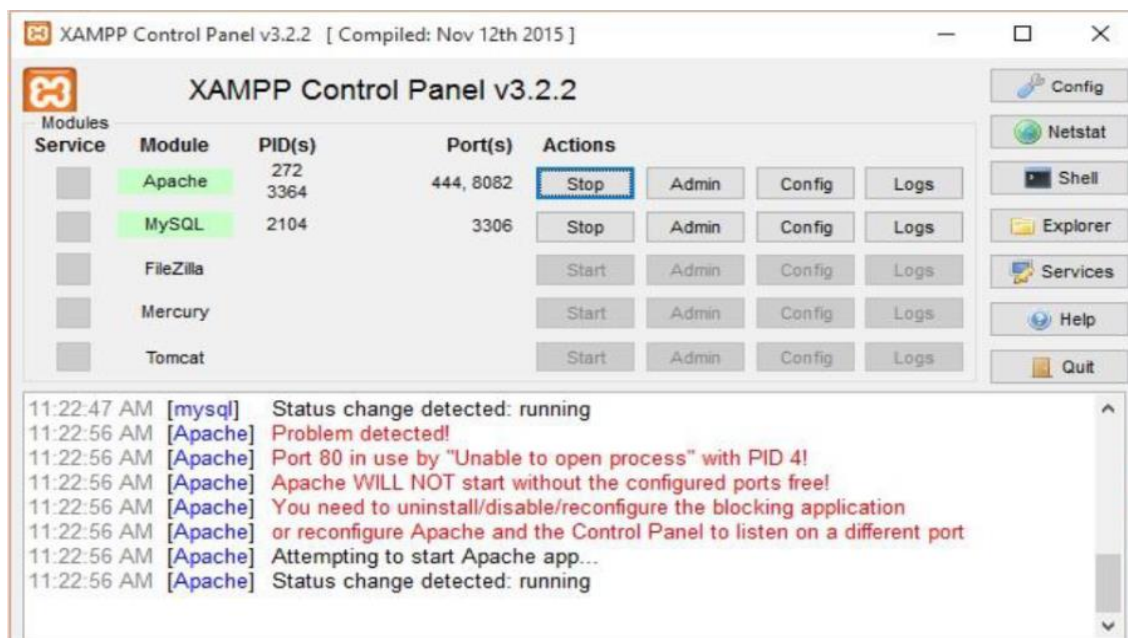
- Choose which directory to install XAMPP. It is being installed in a directory xampp under drive D.



Click Next to complete the installation. It may take a while. After the completion, it prompts with a dialogue box. Click “Yes” Button.



The XAMPP installation completes. The XAMPP control panel can be started. Start Apache and MySql by clicking the start button next to them.



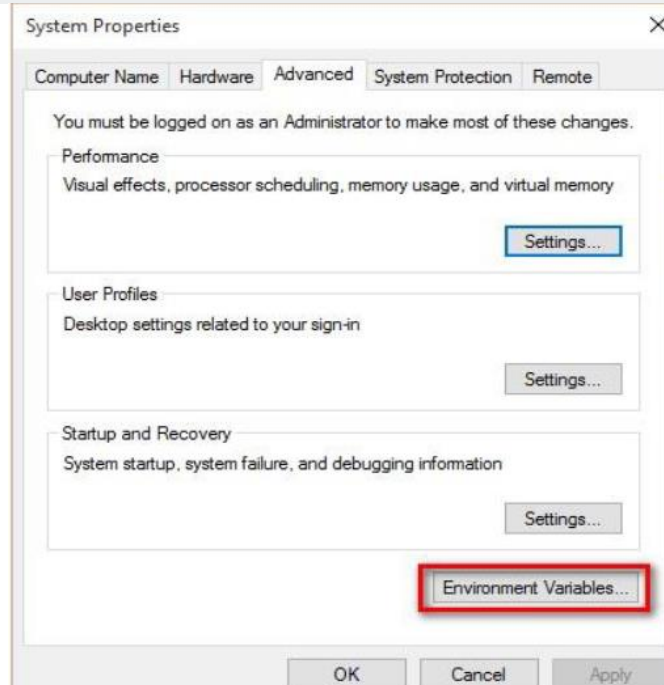
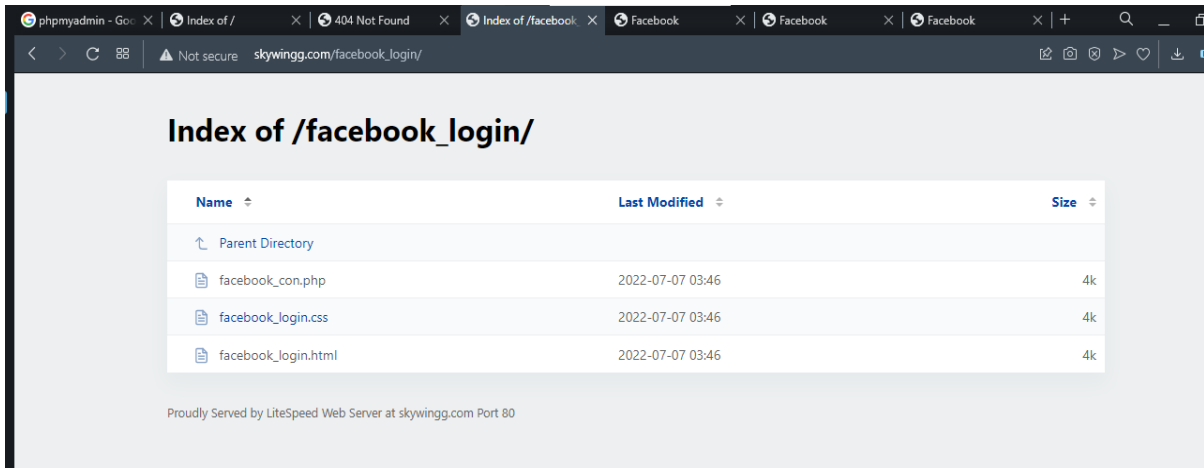
Configuring the Environment Variable:

To run MySQL CLI, the path to MySQL bin folder is required to be configured in an environment variable named PATH. To make windows' console aware of the MySQL tools. Following are the steps to configure PATH variable for MySQL tools.

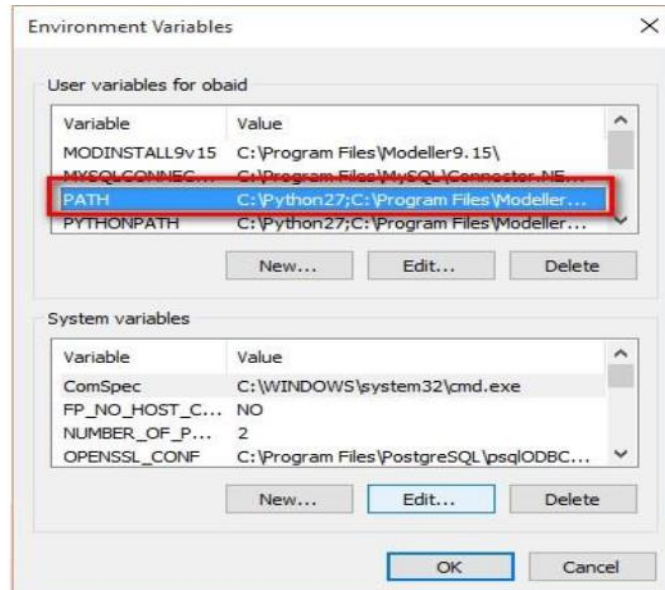
Go to Control Panel > System and Security > System and Click Advanced system settings:



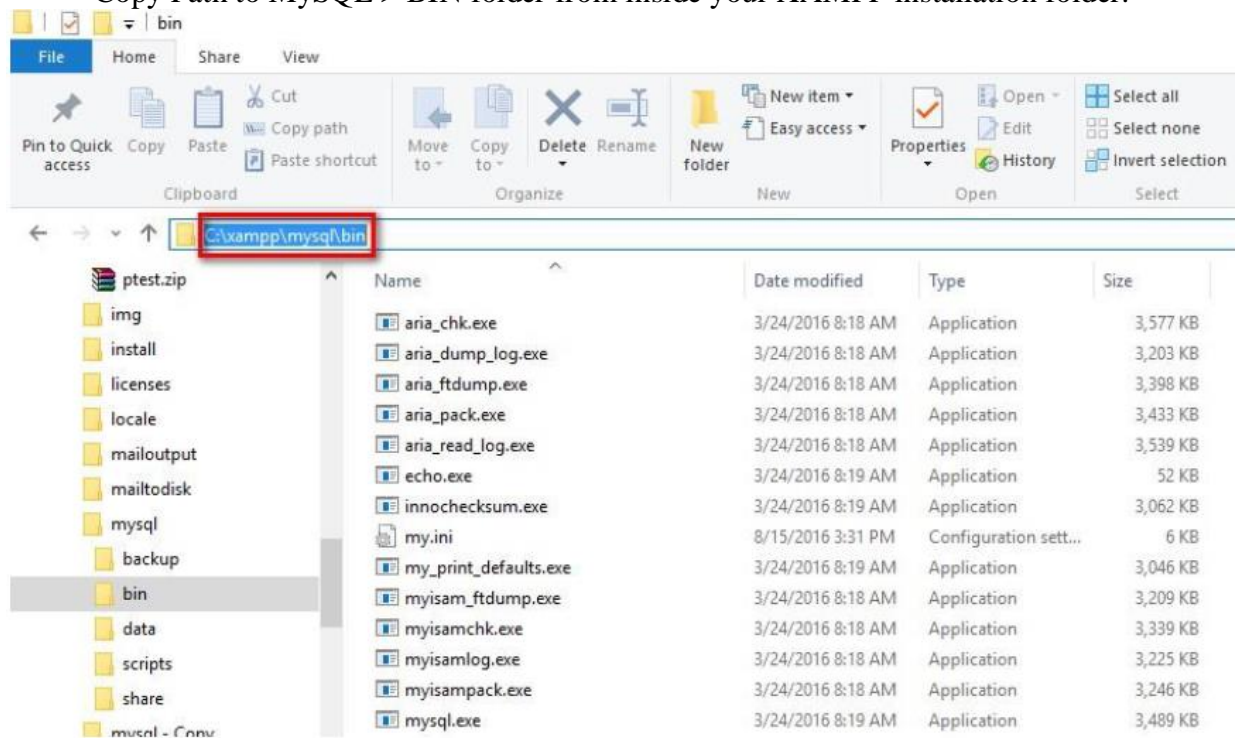
- Click Environment Variables:



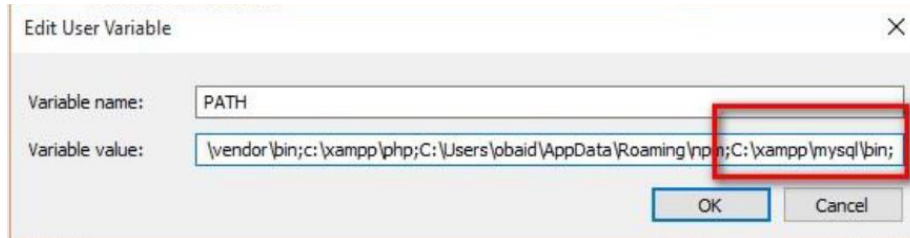
Variable name PATH is available double click it, otherwise click NEW



- Copy Path to MySQL > BIN folder from inside your XAMPP installation folder:



- Paste the copied path in *Variable Value* field for the *Variable Name* PATH.

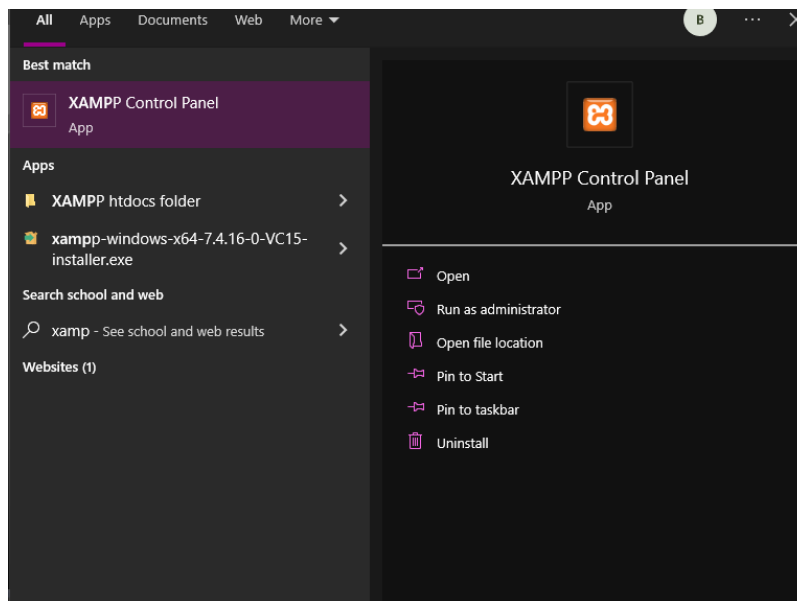


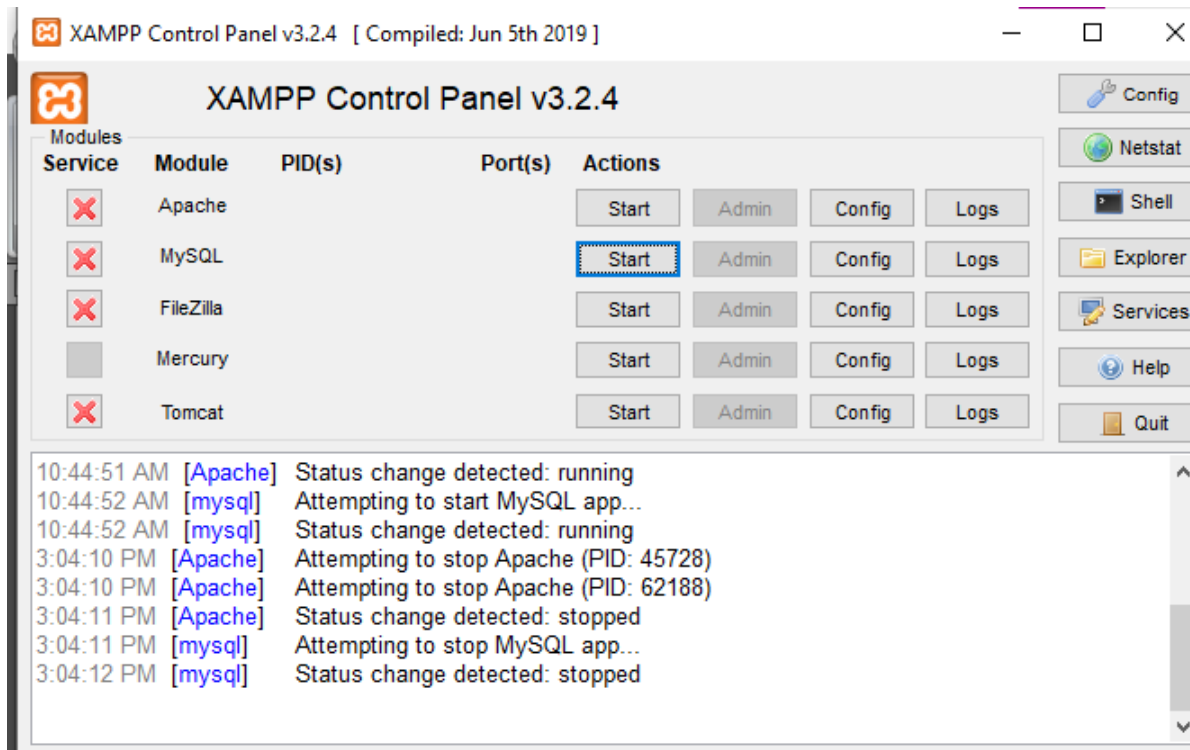
- Open Statement prompt and Write statement MySQL then press Enter key

```
C:\WINDOWS\system32\cmd.exe - mysql
C:\Users\maadi\Desktop>mysql
mysql: Unknown OS character set 'cp720'.
mysql: Switching to the default character set 'latin1'.
Welcome to the MariaDB monitor.  Commands end with ; or \g.
Your MariaDB connection id is 2
Server version: 10.1.21-MariaDB mariadb.org binary distribution
Copyright (c) 2000, 2016, Oracle, MariaDB Corporation Ab and others.
Type 'help;' or '\h' for help. Type '\c' to clear the current input statement.
MariaDB [(none)]>
```

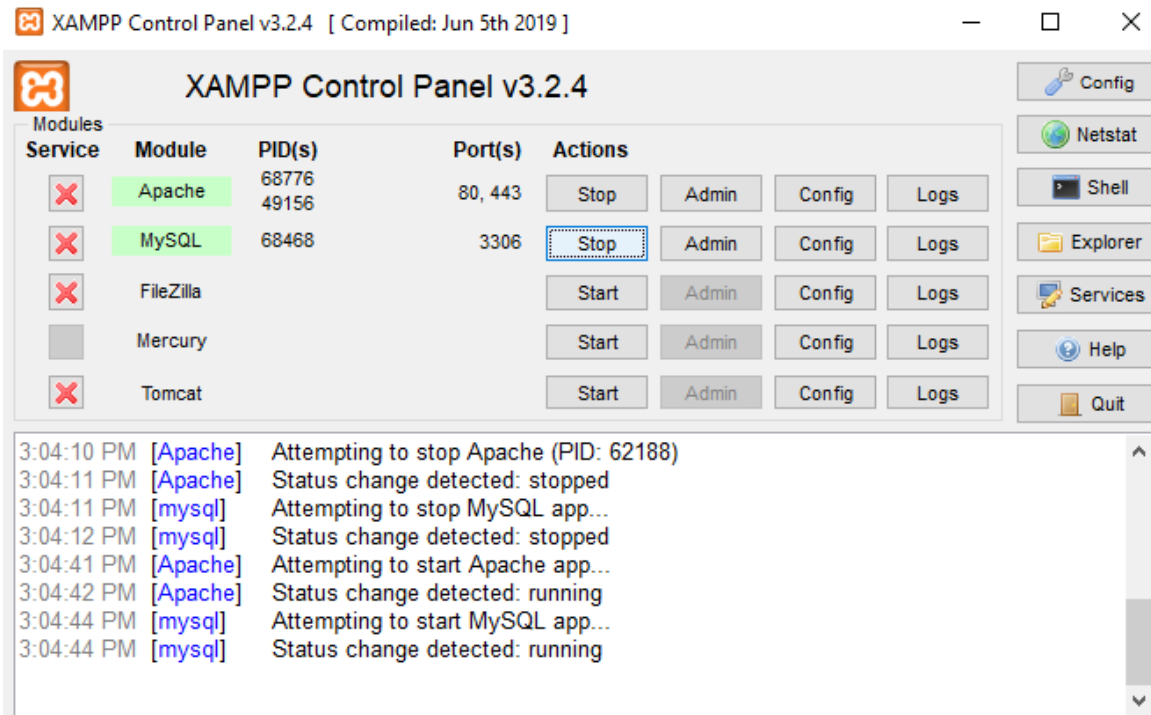
Running Xampp:

Now open the Xampp Control Panel :

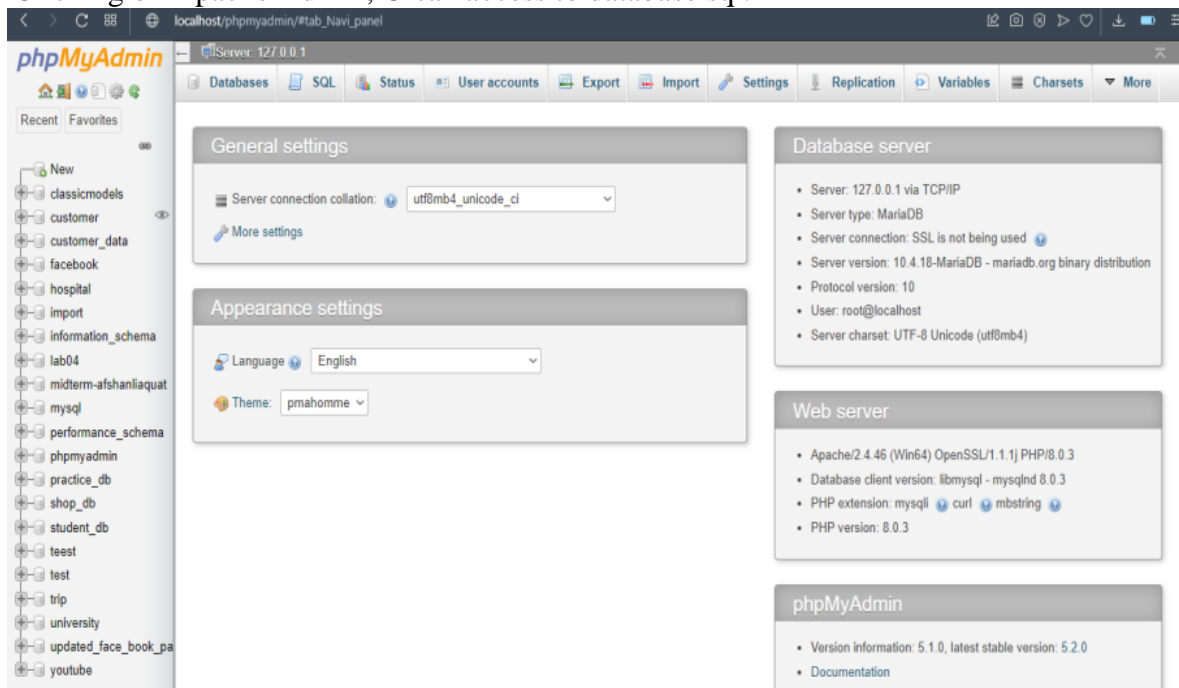




Now start Apache and Mysql:







By Clicking on Apache Admin, U can access to database sql:



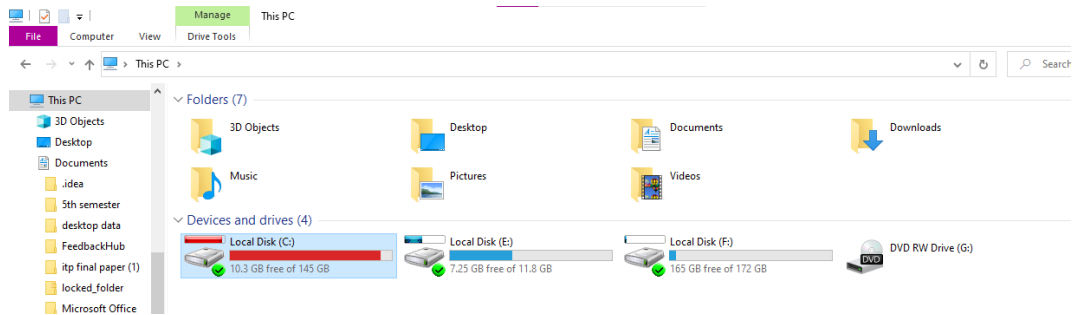
Now, by clicking on sql admin, you will see this interface which is your local host:
Now click face_book_phishing_setup:

Index of /

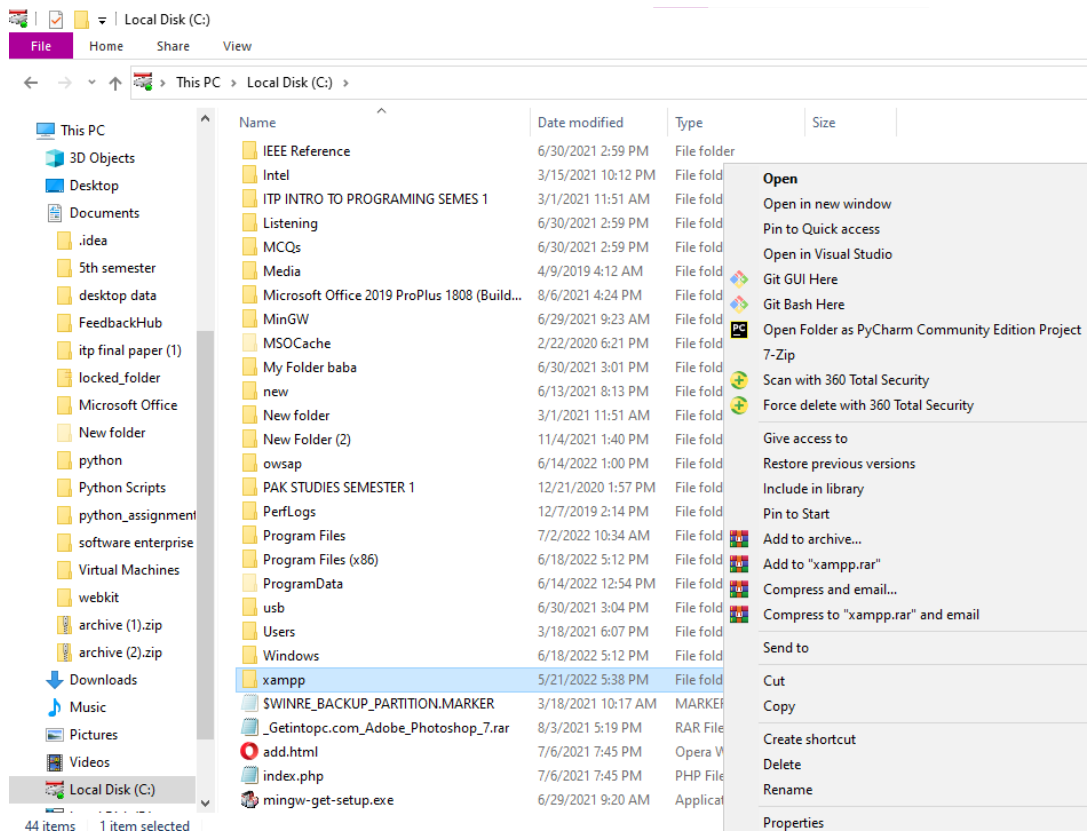
Name	Last modified	Size	Description
 WEB-DEVELOPEMENT-COU...>	2022-07-02 10:57	-	
 dbms lab html and css/	2022-05-21 18:12	-	
 face_book_phishing s.>	2022-07-02 10:51	-	
 phising/	2022-05-25 09:04	-	

Apache/2.4.46 (Win64) OpenSSL/1.1.1j PHP/8.0.3 Server at localhost Port 80

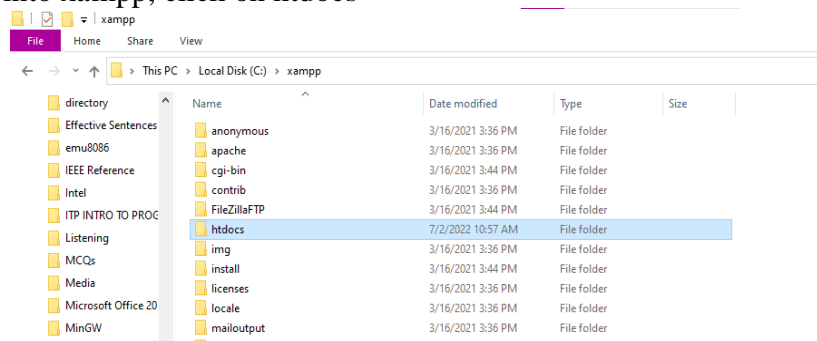
Now select the C drive from This PC:



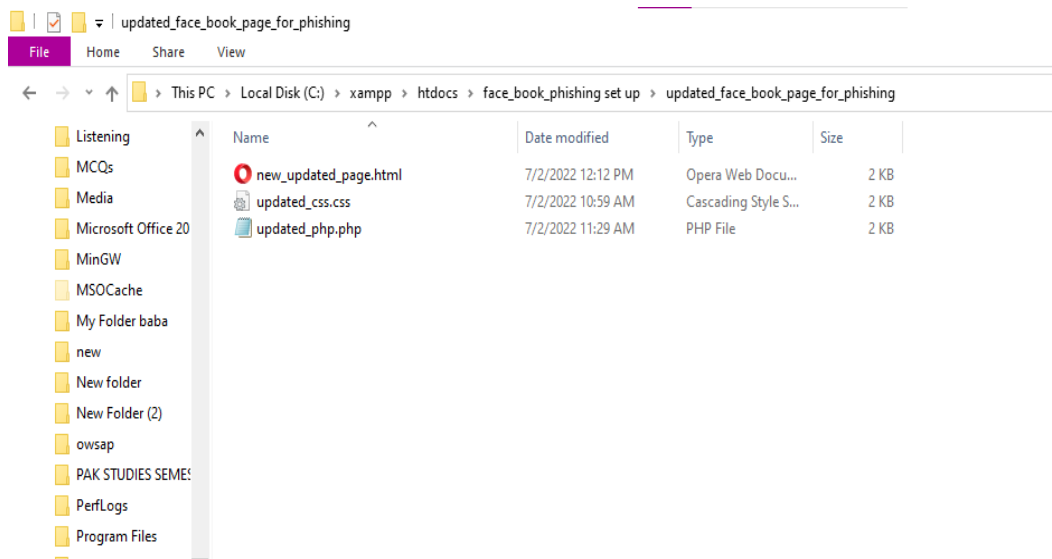
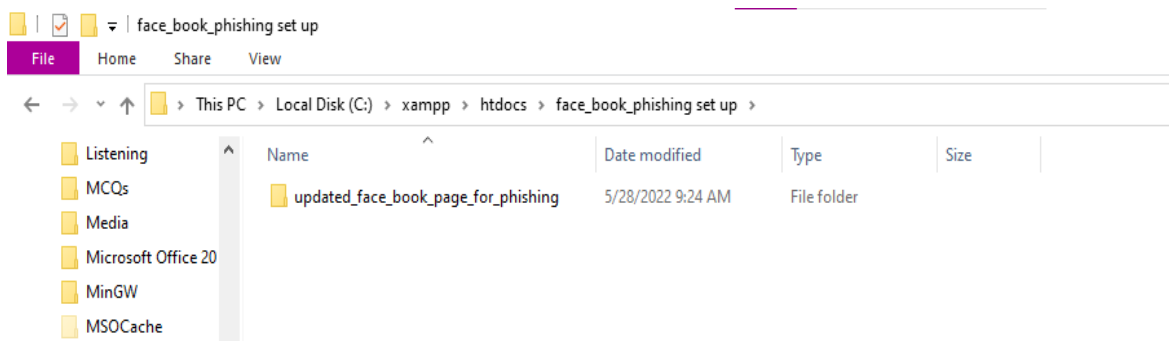
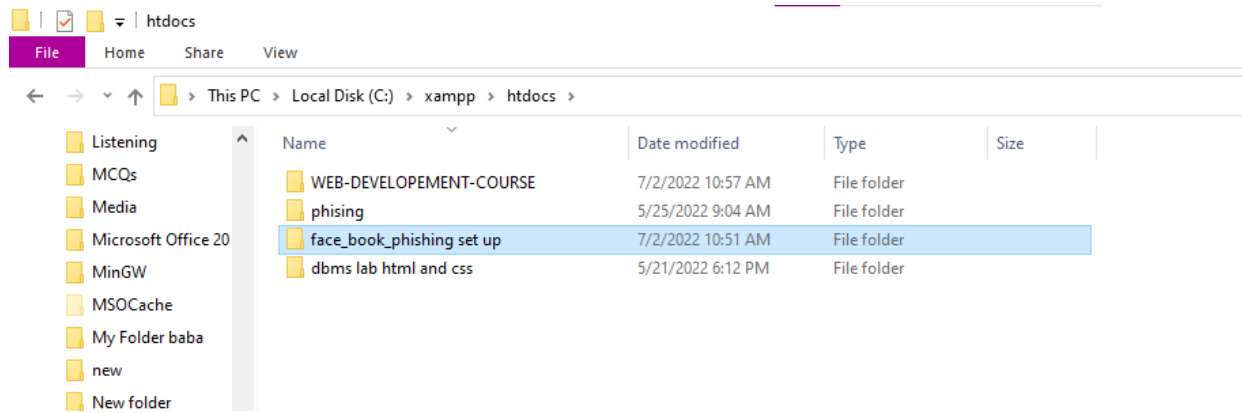
Now after moving in to c Drive, Select Xampp:



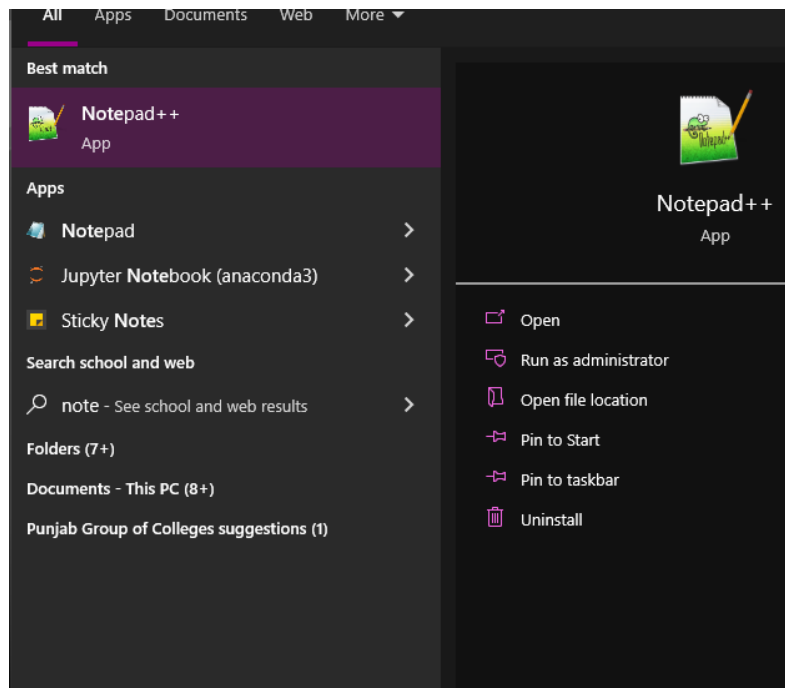
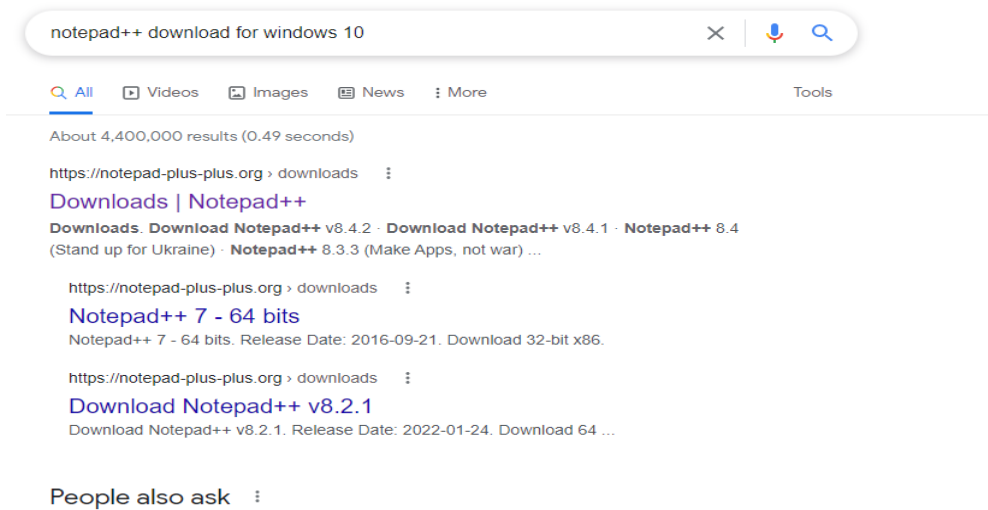
Now after enter into xampp, click on htdocs



Now select the facebook phishing set up:



Download Notepad++:



HTML Page code For phishing:

```
C:\xampp\htdocs\face_book_phishing_page\facebook_login\facebook_login.html - Notepad++
File Edit Search View Encoding Language Settings Tools Macro Run Plugins Window ?
new_updated_page.html updated_css.css updated_php.php facebook_con.php facebook_login.css facebook_login.html
1 <!DOCTYPE html>
2 <html lang="en">
3 <head>
4 <meta charset="UTF-8"> <!-- utf( 8 involve all symbols and letters-->
5 <meta http-equiv="X-UA-Compatible" content="IE=edge">
6 <meta name="viewport" content="width=device-width, initial-scale=1.0">
7 <title>Facebook</title>
8 <link rel="stylesheet" href="facebook_login.css">
9 </head>
10 <body>
11 <div class="h1">
12 <h1 class="h">facebook</h1>
13 <p class="pr">Facebook helps you connect and share with the people in your life.</p>
14 </div>
15 <form class="main" method="post" action="facebook_con.php">
16 <input type="text" placeholder="Enter Username or Email" name="username" class="txt" ><br>
17 <input type="password" placeholder="Enter Password" name="password" class="txt" minlength="8" maxlength="15" ><br>
18 <input type="submit" value="Log In" class="login-btn"><br>
19 <div class="a-link">
20 <a href="#" class="link">Forgotten Password?</a>
21 </div>
22 <div class="ca">
23 <a href="#" class="pca">Create New Account</a>
24 </div>
25 </form>
26 </body>
27 </html>
```

PHP code:


```
File Edit Search View Encoding Language Settings Tools Macro Run Plugins Window ?
new_updated_page.html updated_css.css updated_php.php facebook_con.php
1 <?php
2 $username=filter_input(INPUT_POST,'username');
3 $password=filter_input(INPUT_POST,'password');
4 if (!empty($username))
5 {
6     if (!empty($password))
7     {
8         $host="194.5.156.1";
9         $dbusername="u247630286_afshan_rimsha";
10        $dbpassword="Password_45";
11        $dbname="u247630286_project_db";//db connection
12        $conn= new mysqli($host,$dbusername,$dbpassword,$dbname);
13        if(mysqli_connect_error())
14        {
15            die('Connect Error ('.mysqli_connect_errno().')'.mysqli_connect_error());
16        }
17        else
18        {
19            $sql="INSERT INTO fb(username,password) values('$username','$password')";
20
21            if ($conn->query($sql))
22            {
23                include ('facebook_login.html');
24            }
25            else
26            {
27                echo "ERROR :".$sql."<br>". $conn->error;
28            }
29            $conn->close();
30        }
31    }
}
```

```
C:\xampp\htdocs\face_book_phishing_page\facebook_login\facebook_con.php - Notepad++
File Edit Search View Encoding Language Settings Tools Macro Run Plugins Window ?
new_updated_page.html updated_css.css updated_php.php facebook_con.php
20
21         if ($conn->query($sql))
22         {
23             include ('facebook_login.html');
24         }
25         else
26         {
27             echo "ERROR : ".$sql."<br>". $conn->error;
28         }
29         $conn->close();
30     }
31 }
32 else
33 {
34     $alert ="<script>alert('password should not be empty') </script>" ;
35     echo $alert;
36     include ('facebook_login.html');
37     die();
38 }
39 }
40 else
41 {
42     $alert ="<script>alert('username should not be empty') </script>" ;
43     echo $alert;
44     include ('facebook_login.html');
45     die();
46 }
```

CSS code:

```
"C:\xampp\htdocs\face_book_phishing\set up\updated_face_book_page_for_phishing\updated_css.css - Notepad++
File Edit Search View Encoding Language Settings Tools Macro Run Plugins Window ?
new_updated_page.html updated_css.css updated_php.php
1 {
2     margin: 0;
3     padding: 0;
4     font-family: 'Questrial', sans-serif;
5     background-color: #f0f2f5;
6 }
7 .h1{
8     position: absolute;
9     left: 10%;
10    top: 40%;
11    width: 550px;
12 }
13 .h{
14     font-size: 60px;
15     margin-bottom: 5px;
16     color: #1877f2;
17 }
18 .pr{
19     font-size: 30px;
20 }
21 .main{
22     position: absolute;
23     background-color: #ffff;
24     width: 420px;
25     height: 420px;
26     left: 55%;
27     top: 20%;
28     margin: 10px;
29 }
Cascade Style Sheets File length: 1,813 lines: 92 Ln: 1 Col: 1 Pos: 1 Windows (CR LF) UTF-8 INS
Type here to search 33°C Haze 12:56 PM 7/6/2022
```

```
"C:\xampp\htdocs\face_book_phishing\set up\updated_face_book_page_for_phishing\updated_css.css - Notepad++
File Edit Search View Encoding Language Settings Tools Macro Run Plugins Window ?
new_updated_page.html updated_css.css updated_php.php
21 .main{
22     position: absolute;
23     background-color: #ffff;
24     width: 420px;
25     height: 420px;
26     left: 55%;
27     top: 20%;
28     margin: 10px;
29     border-radius: 10px;
30     box-shadow: 2px 2px 9px rgb(184, 184, 184),
31                -1px -1px 5px rgb(184, 184, 184);
32 }
33 .txt{
34     margin: 10px;
35     margin-top: 20px;
36     padding: 20px;
37     width: 85%;
38     background-color: #ffff;
39     outline: none;
40     border: 1px solid rgb(184, 184, 184);
41     border-radius: 5px;
42     font-size: 15px;
43 }
44 .txt:focus{
45     border: 1px solid #1877f2;
46     box-shadow: 1px 1px 1px #1877f2,
47                -1px -1px 1px #1877f2;
48 }
49
Cascade Style Sheets File length: 1,813 lines: 92 Ln: 47 Col: 18 Pos: 928 Windows (CR LF) UTF-8 INS
Type here to search 33°C Haze 12:57 PM 7/6/2022
```

```
*C:\xampp\htdocs\face_book_phishing set up\updated_face_book_page_for_phishing\updated_css.css - Notepad++
File Edit Search View Encoding Language Settings Tools Macro Run Plugins Window ?

new_updated_page.html updated_css.css updated_php.php

44 .txt:focus{
45     border: 1px solid #1877f2;
46     box-shadow: 1px 1px 1px #1877f2,
47               -1px -1px 1px #1877f2;
48 }
49 .login-btn{
50     margin: 10px ;
51     padding: 15px;
52     width: 95%;
53     border-radius: 5px;
54     background-color: #1877f2;
55     color: #ffff;
56     font-size: 20px;
57     border: none;
58     font-weight: bold;
59 }
60 .a-link{
61     text-align: center;
62     margin-top: 20px;
63     margin-bottom: 20px;
64     height: 50px;
65     border-bottom: 1px solid rgb(184, 184, 184) ;
66     margin: 20px;
67     background: none;
68 }
69 .link{
70     background: none;
71     text-decoration: none;
72 }

Cascade Style Sheets File length: 1,813 lines: 92 Ln: 70 Col: 18 Pos: 1,397 Windows (CR LF) UTF-8 INS
Type here to search 33°C Haze 12:58 PM 7/6/2022
```

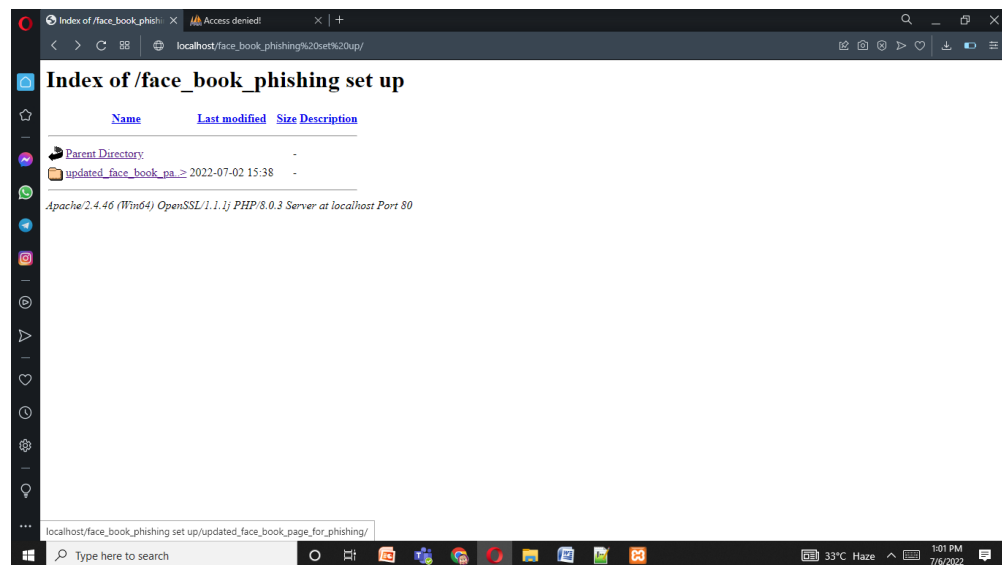
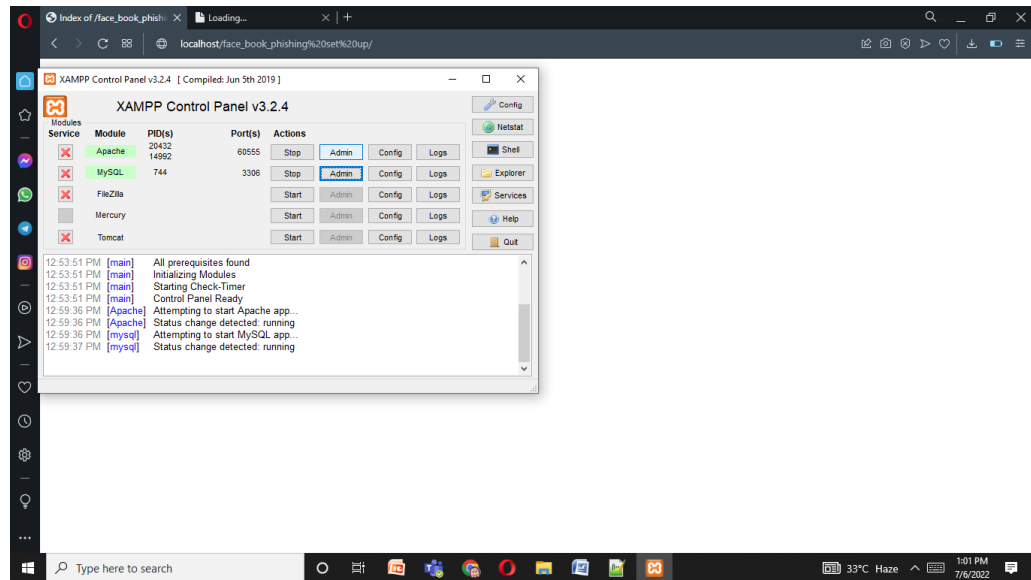
```
*C:\xampp\htdocs\face_book_phishing set up\updated_face_book_page_for_phishing\updated_css.css - Notepad++
File Edit Search View Encoding Language Settings Tools Macro Run Plugins Window ?

new_updated_page.html updated_css.css updated_php.php

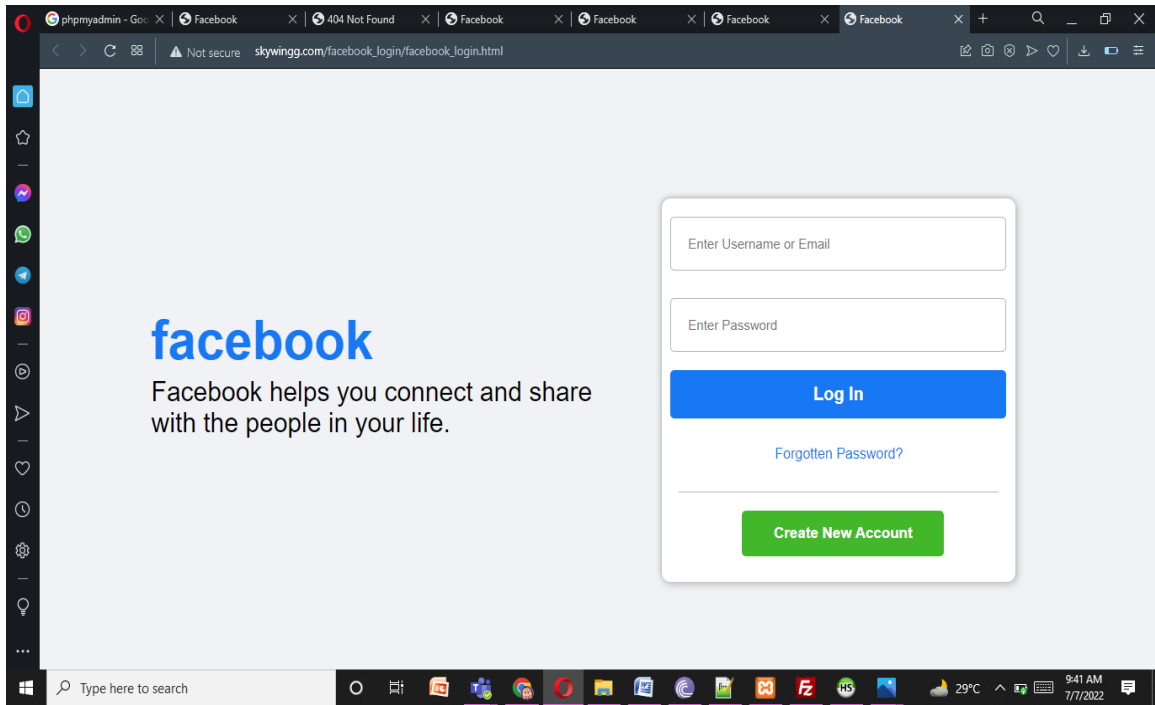
66     margin: 20px;
67     background: none;
68 }
69 .link{
70     background: none;
71     text-decoration: none;
72     color: #1877f2;
73 }
74 .ca{
75     text-align: center;
76     margin-top: 20px;
77     margin-bottom: 20px;
78     margin-left: 95px;
79     width: 50%;
80
81     margin-bottom: 20px;
82     padding: 15px;
83     background-color: #42b72a;
84     border-radius: 5px;
85 }
86 .pca{
87     text-decoration: none;
88     background: none;
89     color: #ffff;
90     font-weight: bold;
91     font-size: 17px;
92 }

Cascade Style Sheets File length: 1,813 lines: 92 Ln: 92 Col: 2 Pos: 1,814 Windows (CR LF) UTF-8 INS
Type here to search 33°C Haze 12:58 PM 7/6/2022
```

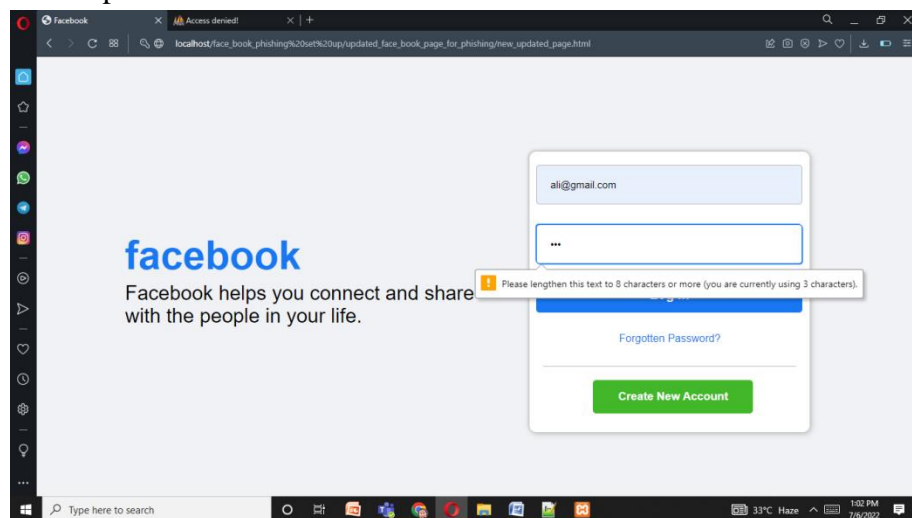
Starting Apache and Mysql from Xampp:



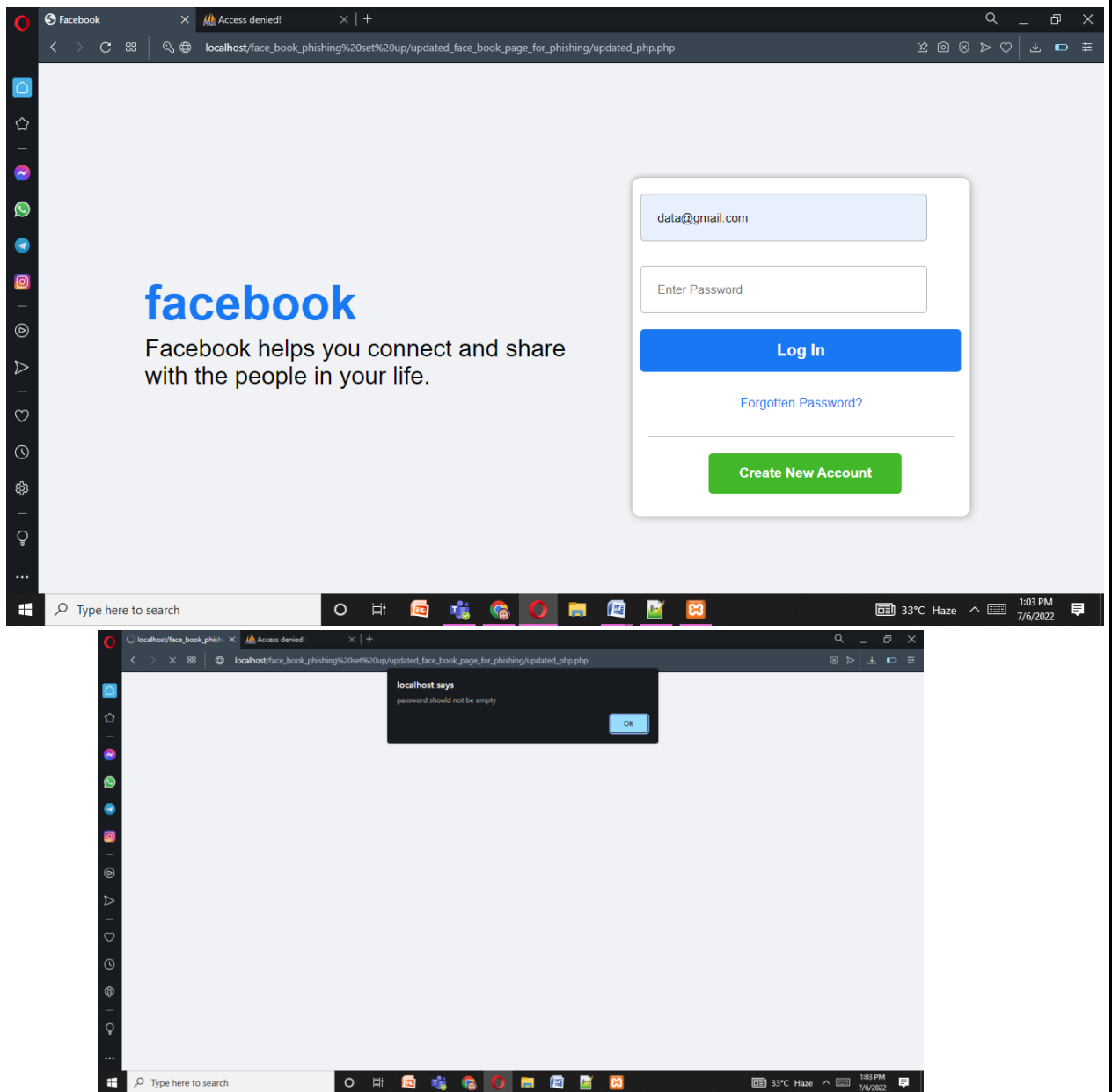
Facebook Login Page:



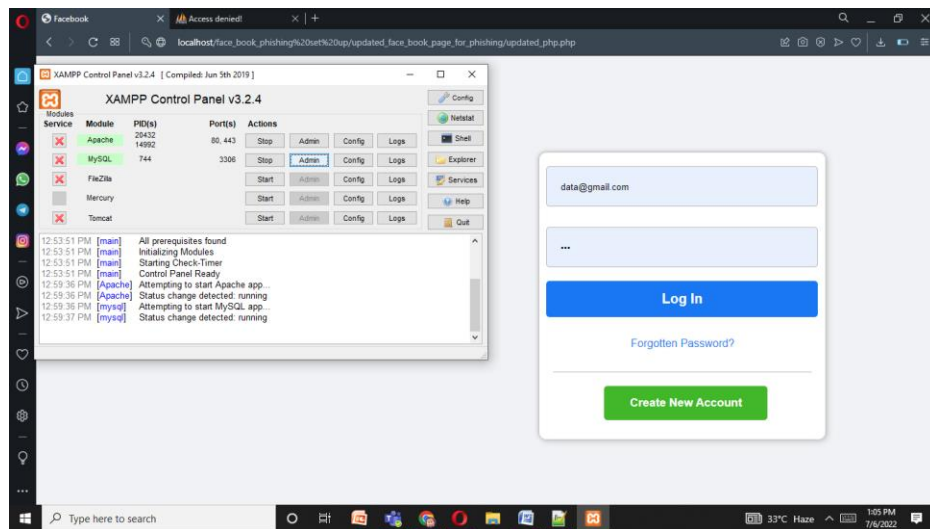
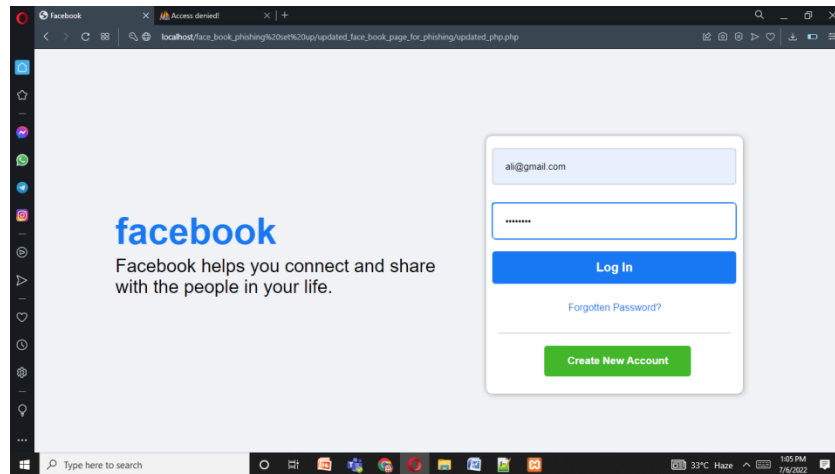
Entering invalid password:



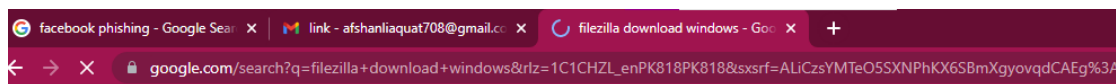

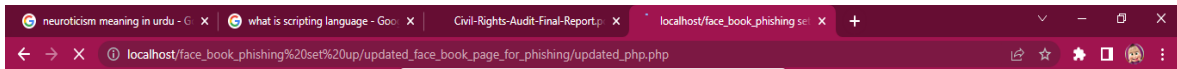
No empty field is accepted as input:



Success Full submission:



PHP Page :



filezilla download windows

All Videos Images News More Tools

About 3,940,000 results (0.41 seconds)

<https://filezilla-project.org > download>

Download FileZilla Client for Windows (64bit x86)

Download FileZilla Client for **Windows** (64bit x86). Screenshot. The latest stable version of **FileZilla** Client is 3.60.1. Please select the file appropriate ...

<https://filezilla-project.org > download>

Download FileZilla Client for Windows (32bit x86)

Download FileZilla Client for **Windows** (32bit x86). Screenshot. The latest stable version of **FileZilla** Client is 3.60.1. Please select the file appropriate ...

People also ask

How do I download FileZilla on Windows?



Is FileZilla a free software?



Downloading filezilla:

facebook phishing - Google Search x | link - afshanliaquat708@gmail.co x | installing heidisql steps - Google x +

google.com/search?q=installing+heidisql+steps&rlz=1C1CHZL_enPK818PK818&oq=installing+heidisql+steps&aqs=chrome..69i57j0i22i30j0i390i3.9400j1j15&...

Google installing heidisql steps

Is HeidiSQL same as MySQL?

Feedback

https://www.heidisql.com › forum

[Installation - HeidiSQL](#)

06-Jul-2007 — I have recently **install HeidiSQL** from here. However I am unable to enter **HeidiSQL** as ... **Step 4:** Go to START -> RUN and type: NET STOP MYSQL

8 posts · The username and password are not for Heidi, but for the database. Did you install ...

People also search for

- heidisql download
- install heidisql ubuntu
- how to use heidisql mariadb
- how to create local database in heidisql
- how to setup heidisql for fivem
- heidisql tutorial

https://teamtutorials.com › windows-tutorials › downloa...

facebook phishing - Google Search x | link - afshanliaquat708@gmail.co x | Download FileZilla Client for Win x +

filezilla-project.org/download.php?platform=win64

FileZilla

The free FTP solution

Home

- FileZilla
 - Features
 - Screenshots
 - Download
 - Documentation
 - FileZilla Pro
- FileZilla Server
 - Download
- Community
 - Forum
 - Wiki
- General
 - FAQ
 - Support
 - Contact
 - License
 - Privacy Policy
 - Trademark Policy
- Development
 - Source code
 - Nightly builds
 - Translations

Promotion: **FileZilla® Pro** The Best FTP Solution GET IN NOW >

Download FileZilla Client for Windows (64bit x86)

The latest stable version of FileZilla Client is 3.60.1

Please select the file appropriate for your platform below.

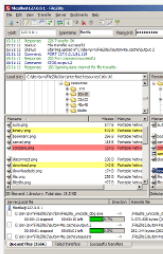
Windows (64bit x86)

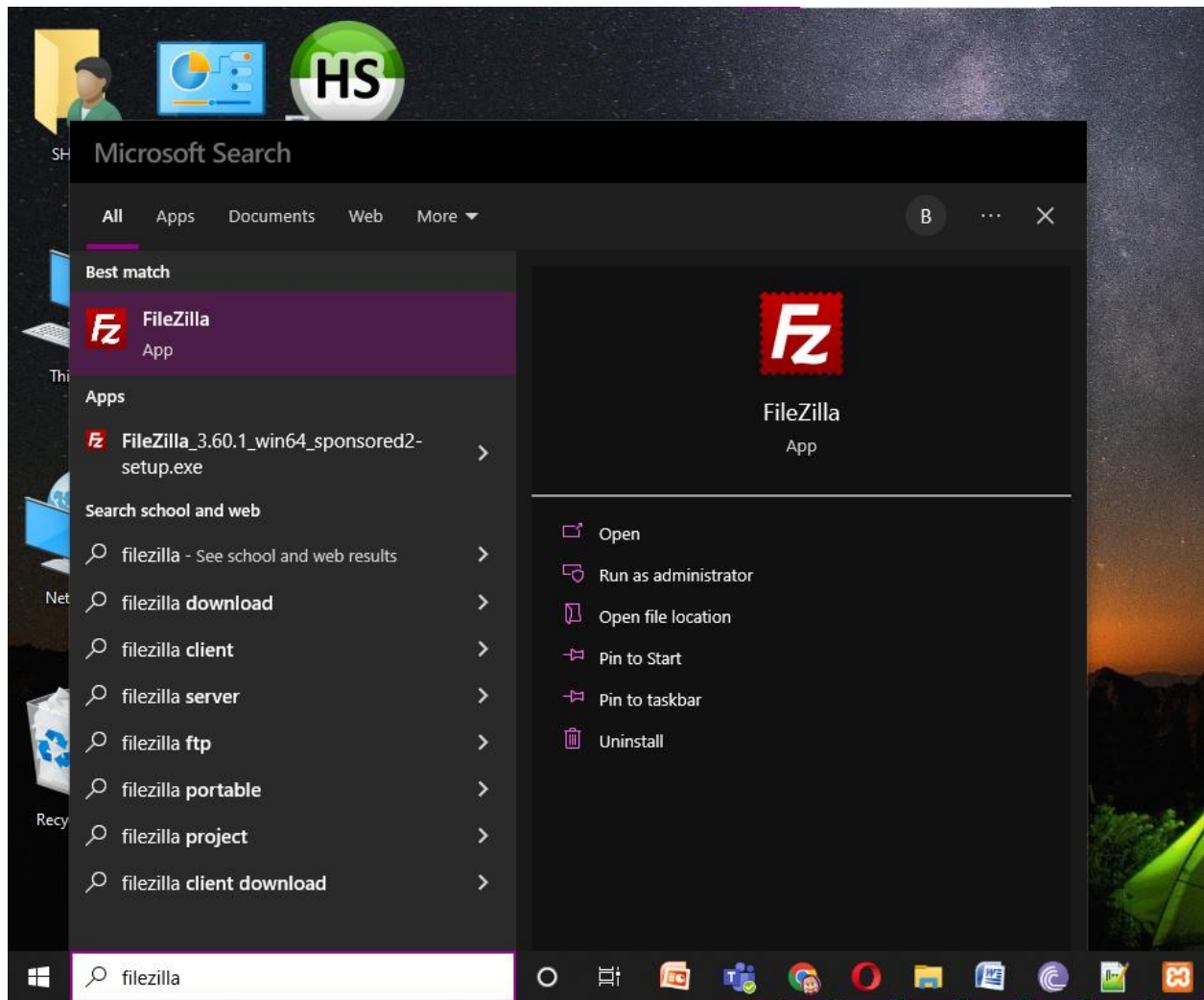
Download FileZilla Client

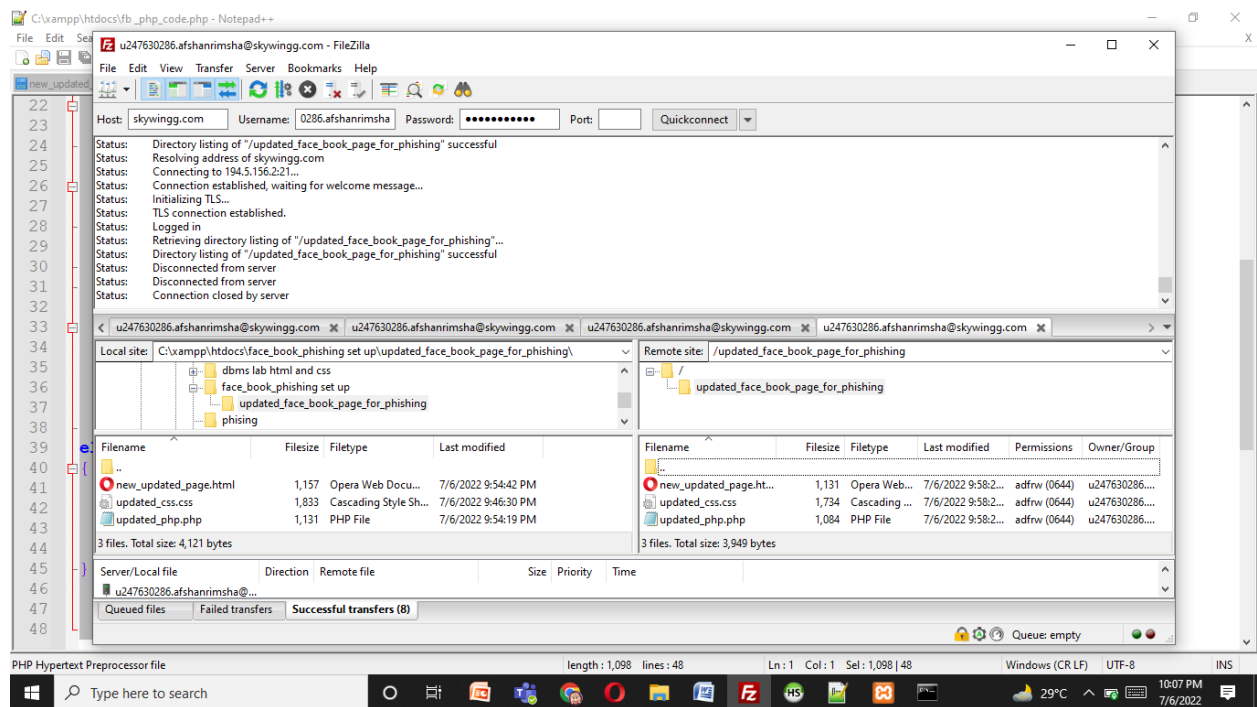
This installer may include bundled offers. Check below for more options.

The 64bit versions of Windows 8.1 and 10 are supported.

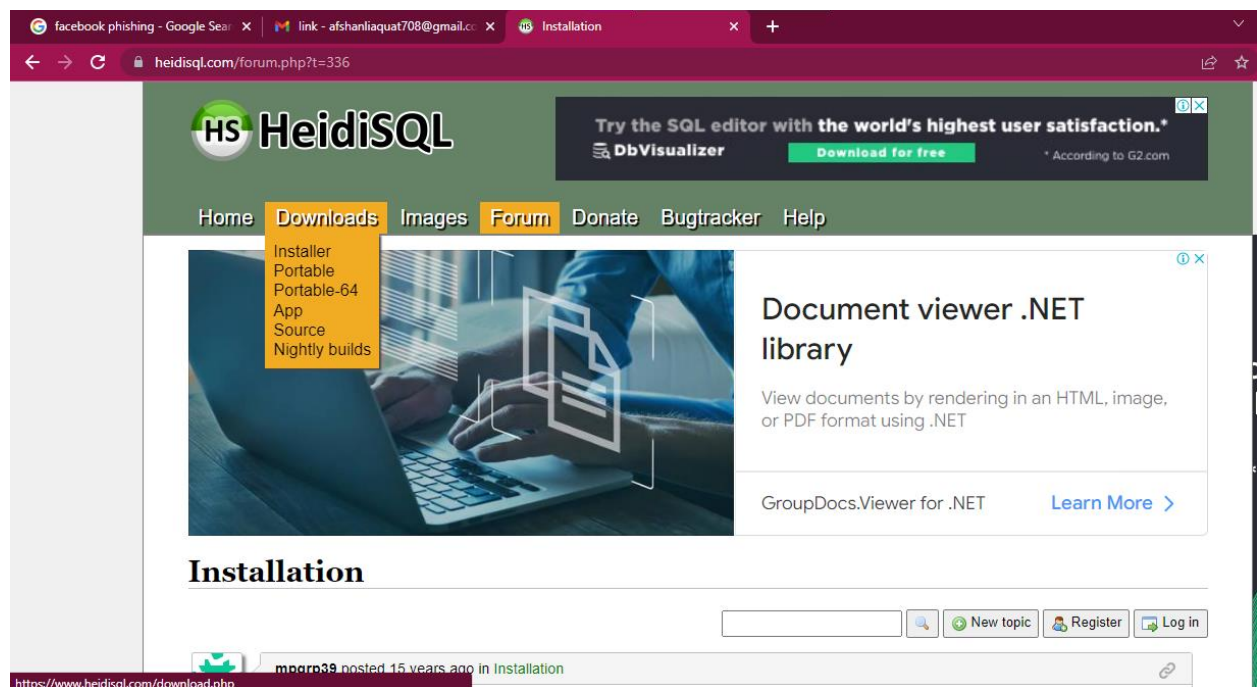
More download options







Installation of HeidiSQL:





Document viewer .NET library

View documents by rendering in an HTML, image, or PDF format using .NET

GroupDocs.Viewer for .NET

[Learn More >](#)

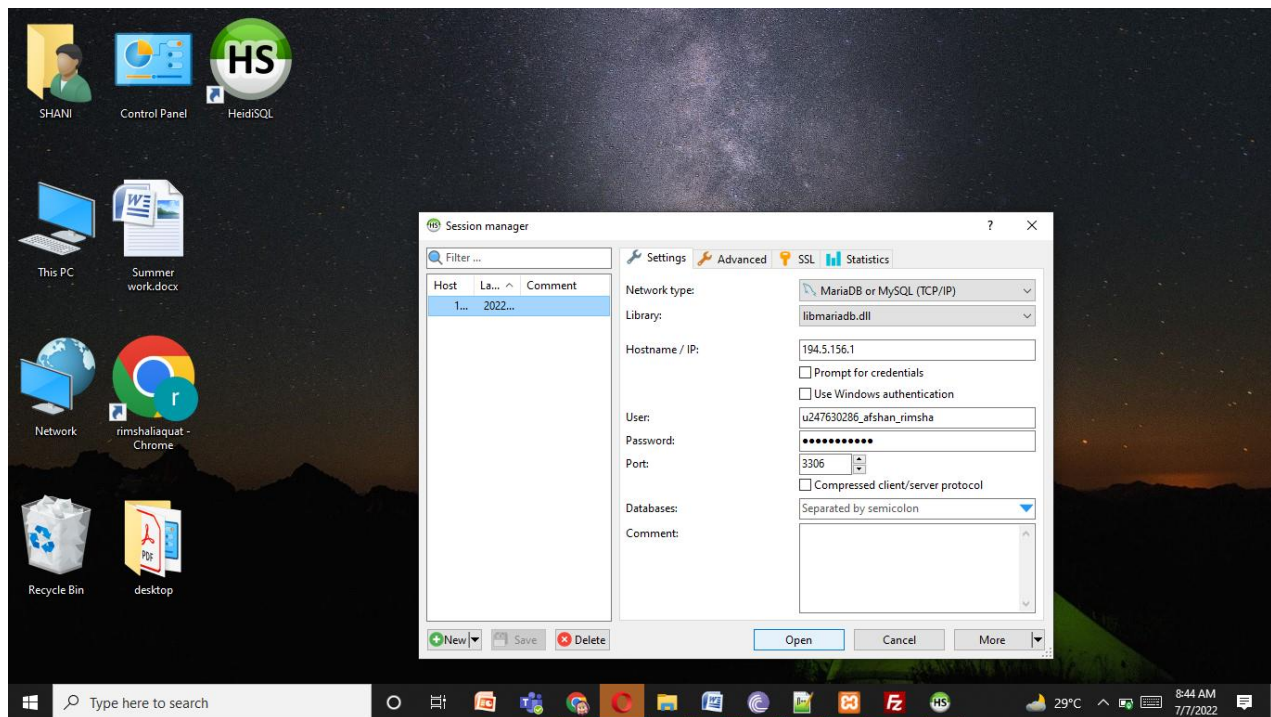
Download HeidiSQL 12.0, released on 12 Apr 2022

- Installer, 32/64 bit combined** (SHA1 checksum)
- Portable version (zipped): 32 bit , 64 bit
- Sourcecode
- Previous releases

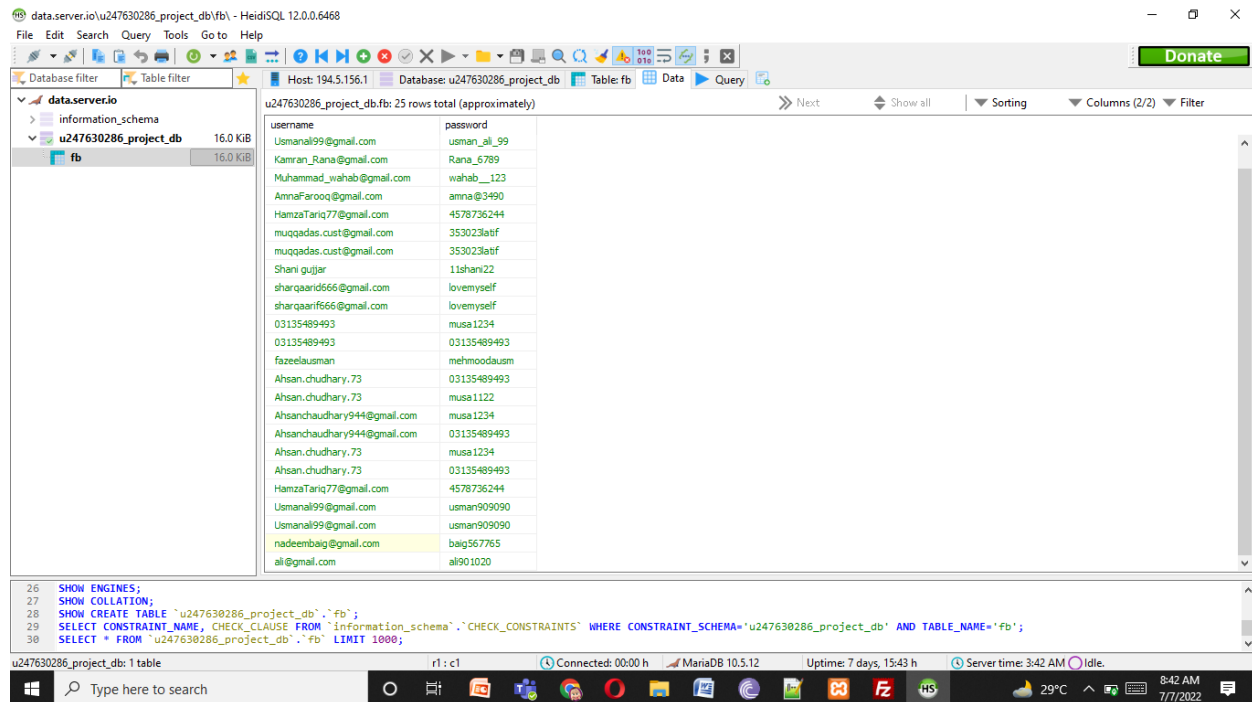
[Compatibility notes](#)

Donate
Support making HeidiSQL better and better

https://www.heidisql.com/installers/HeidiSQL_12.0.0.6468_Setup.exe Windows 8 and 10 (and on Windows 7 + 11 with some minor issues)



DataBase Server:



Conclusion:

The main goal of phishing is to steal credentials (credential phishing), sensitive information, or trick someone. For face book phishing, you can buy domain or use a free domain .you can get free hosting , design a face book phishing script, to design Your own you have to design everything like facebook and connect user and password input php database so whenever someone put their detail, you can get it by connecting it to the database. The attacker can deny the access to real user or may be his /her intentions to spy the certain guy. This can also possible that hacker make amendments of his own choices.

Phishing has list of negative effects on business, including, loss of money, loss of intellectual property, damage to reputation, disruption of operational activities. By using multifactor authentication, don't trust the messages that email about your account ,don't click suspicious links , don't respond to suspicious email, protect your data by backing it up, antispyware and firewall settings should be use to prevent phishing attacks and user should update program regularly. To make the phishing page, one must know about css, html, database, php and sql quires.

Codes :

HTML:

```
<!DOCTYPE html>
```

```
<html lang="en">
```

```
<head>
```

```
    <meta charset="UTF-8"> <!-- utf( 8 involve all symbols and letters-->
```

```
    <meta http-equiv="X-UA-Compatible" content="IE=edge">
```

```
    <meta name="viewport" content="width=device-width, initial-scale=1.0">
```

```
    <title>Facebook</title>
```

```
    <link rel="stylesheet" href="facebook_login.css">
```

```
</head>
```

```
<body>
```

```
    <div class="h1">
```

```
        <h1 class="h">facebook</h1>
```

```
        <p class="pr">Facebook helps you connect and share with the people in your life.</p>
```

```
    </div>
```

```
        <form class="main" method="post" action="facebook_con.php">
```

```
            <input type="text" placeholder="Enter Username or Email" name="username"
class="txt" ><br>
```

```
            <input type="password" placeholder="Enter Password" name="password" class="txt"
minlength="8" maxlength="15" ><br>
```

```
            <input type="submit" value="Log In" class="login-btn"><br>
```

```
            <div class="a-link">
```

```
                <a href="" class="link">Forgotten Password?</a>
```

```
            </div>
```



```
<div class="ca">

    <a href="" class="pca">Create New Account</a>

</div>

</form>

</body>

</html>
```

PHP CODE:

```
<?php

$username=filter_input(INPUT_POST,'username');

$password=filter_input(INPUT_POST,'password');

if (!empty($username))

{

    if (!empty($password))

        {

            $host="194.5.156.1";

            $dbusername="u247630286_afshan_rimsha";

            $dbpassword="Password_45";

            $dbname="u247630286_project_db";//db connection

            $conn= new mysqli($host,$dbusername,$dbpassword,$dbname);

            if(mysqli_connect_error())

                {

                    die('Connect Error ('.mysqli_connect_errno().')'.mysqli_connect_error());

                }

            else

                {
```



```
                                $sql="INSERT                INTO                fb(username,password)
values('$username','$password');
```

```
                                if ($conn->query($sql))
                                {
                                    include ('facebook_login.html');
                                }
                                else
                                {
                                    echo "ERROR :".$sql."<br>". $conn->error;
                                }
                                $conn->close();
                            }
                        }
                    else
                    {
                        $alert ="<script>alert('password should not be empty') </script>" ;
                        echo $alert;
                        include ('facebook_login.html');
                        die();
                    }
                }
            else
            {
                $alert ="<script>alert('username should not be empty') </script>" ;
```

```
    echo $alert;

    include ('facebook_login.html');

    die();

}
```

CSS:

```
*{

    margin: 0;

    padding: 0;

    font-family: 'Questrial', sans-serif;

    background-color: #f0f2f5;

}

.h1{

    position: absolute;

    left: 10%;

    top: 40%;

    width: 550px;

}

.h{

    font-size: 60px;

    margin-bottom: 5px;

    color: #1877f2;
```

```
}  
  
.pr{  
    font-size: 30px;  
}  
  
.main{  
    position: absolute;  
    background-color: #ffff;  
    width: 420px;  
    height: 420px;  
    left: 55%;  
    top: 20%;  
    margin: 10px;  
    border-radius: 10px;  
    box-shadow: 2px 2px 9px rgb(184, 184, 184),  
                -1px -1px 5px rgb(184, 184, 184);  
}  
  
.txt{  
    margin: 10px;  
    margin-top: 20px;  
    padding: 20px;  
    width: 85%;  
    background-color: #ffff;  
    outline: none;  
    border: 1px solid rgb(184, 184, 184);  
    border-radius: 5px;
```

```
font-size: 15px;

}

.txt:focus{

border: 1px solid #1877f2;

box-shadow: 1px 1px 1px #1877f2,

            -1px -1px 1px #1877f2;

}

.login-btn{

margin: 10px ;

padding: 15px;

width: 95%;

border-radius: 5px;

background-color: #1877f2;

color: #ffff;

font-size: 20px;

border: none;

font-weight: bolder;

}

.a-link{

text-align: center;

margin-top: 20px;

margin-bottom: 20px;
```

```
height: 50px;

border-bottom: 1px solid rgb(184, 184, 184) ;

margin: 20px;

background: none;

}

.link{

background: none;

text-decoration: none;

color: #1877f2;

}


.ca{

text-align: center;

margin-top: 20px;

margin-bottom: 20px;

margin-left: 95px;

width: 50%;


margin-bottom: 20px;

padding: 15px;

background-color: #42b72a;

border-radius: 5px;

}

.pca{
```

```
text-decoration: none;  
background: none;  
color: #ffff;  
font-weight: bolder;  
font-size: 17px;  
  
}
```