

PRESENCE INSIGHTS

91.83%

Presence %

10.00%

WFH %

1.10%
SL %

Apr, 22

May, 22

Jun, 22

Presence % by Date

Presence %

100%

80%

Apr 2022

May 2022

Jun 2022

93.59%

97.44%

78.38%

77.92%

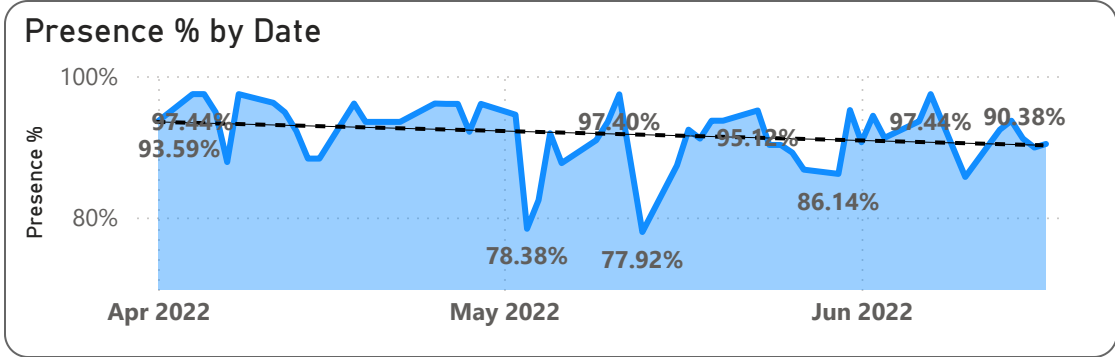
97.40%

95.12%

86.14%

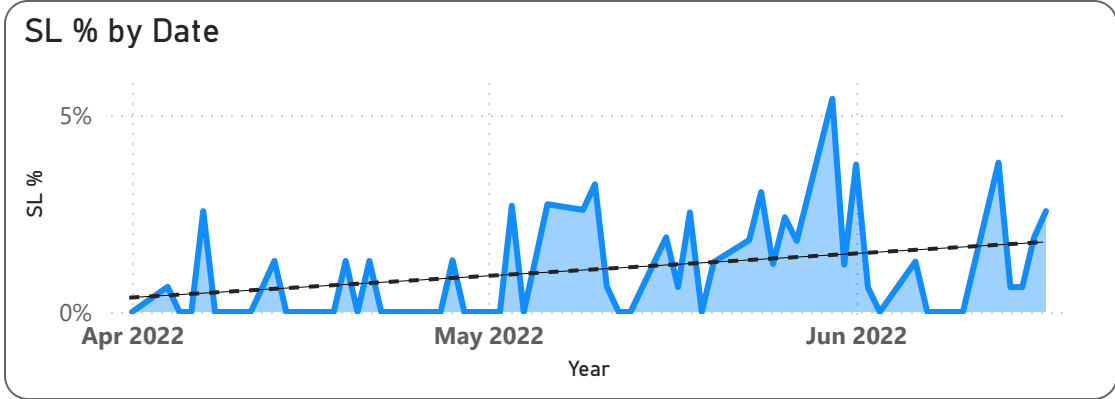
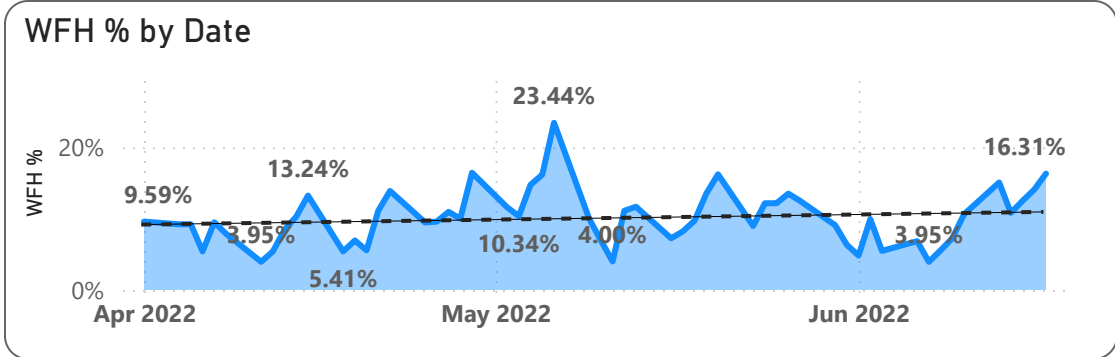
97.44%

90.38%



WFH % by Date

| Date | WFH % |
|------------------|--------|
| Apr 2022 (Start) | 9.59% |
| Apr 2022 | 3.95% |
| Apr 2022 | 13.24% |
| Apr 2022 | 5.41% |
| May 2022 | 10.34% |
| May 2022 | 23.44% |
| May 2022 | 4.00% |
| Jun 2022 | 3.95% |
| Jun 2022 (End) | 16.31% |



| Name | Presence % | WFH % | SL % |
|----------------|---------------|---------------|--------------|
| Ayanna Atkins | 58.93% | 9.09% | 10.71% |
| Emma Freeman | 82.14% | 8.70% | 6.25% |
| Mckayla Parker | 91.07% | 1.96% | 5.36% |
| Madelynn Gray | 75.00% | 11.11% | 5.21% |
| Kenley Marsh | 87.50% | 16.33% | 4.46% |
| Ryann Guerrero | 88.39% | 1.01% | 4.46% |
| Rey Novak | 94.64% | 3.77% | 3.57% |
| Total | 91.83% | 10.00% | 1.10% |

| Name | 01 April 2022 | 04 April 2022 | 05 April 2022 | 06 Apr |
|----------------|---------------|---------------|---------------|--------|
| Zaiden Wheeler | | | | |
| Xiomara Ruiz | P | P | P | P |
| Will Mahoney | P | P | P | P |
| Weston Horton | P | P | P | P |
| Tucker Austin | P | P | P | P |
| Trystan Ortega | P | P | P | P |
| Tori Shannon | P | P | P | P |
| Titus Andersen | P | P | P | P |
| Total | HML | HPL | HPL | HPL |

| Day of Week | Presence % |
|--------------|---------------|
| Wed | 92.11% |
| Tue | 93.03% |
| Thu | 90.72% |
| Mon | 93.21% |
| Fri | 90.19% |
| Total | 91.83% |

| Day of Week | WFH % |
|--------------|---------------|
| Wed | 8.43% |
| Tue | 8.11% |
| Thu | 11.51% |
| Mon | 8.77% |
| Fri | 13.01% |
| Total | 10.00% |

| Day of Week | SL % |
|--------------|--------------|
| Wed | 0.93% |
| Tue | 1.22% |
| Thu | 1.05% |
| Mon | 1.62% |
| Fri | 0.70% |
| Total | 1.10% |