



Ecommerce Sales Report

Year

Select all

2011

2012

2013

2014

Total Sales

12.64M

Total Quantity

178K

Total Profit

1.47M

Total Shipping Cost

1.35M

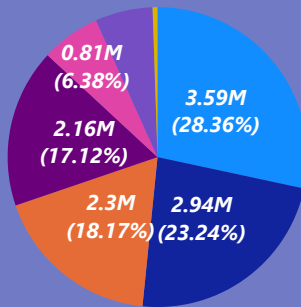
Regionwise Sales



Sales by Market

Market

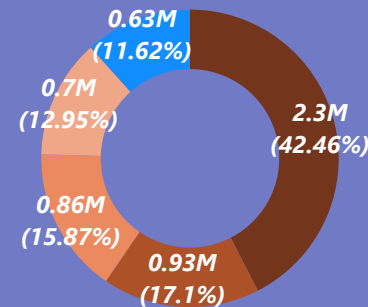
- APAC
- EU
- US
- LATAM
- EMEA
- Africa
- Canada



Sales by Country

Country

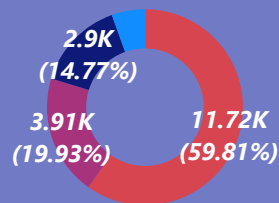
- United States
- Australia
- France
- China
- Germany



Percentage of Shipping based on ship mode

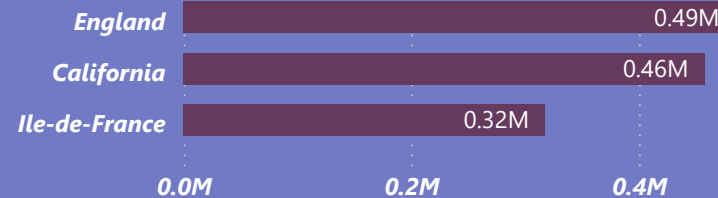
Country

- Standard Class
- Second Class
- First Class
- Same Day



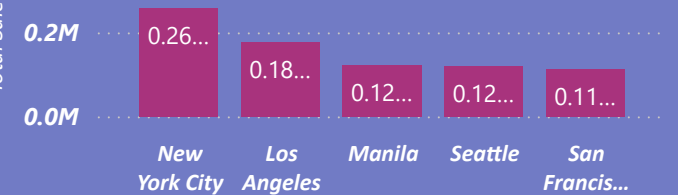
Top 5 States by Sales

State



Top 5 Cities by Sales

Total Sales



Next

Market	Sum of Sales
Africa	783,773.21
APAC	3,585,744.13
Canada	66,928.17
EMEA	806,161.31
EU	2,938,089.06
LATAM	2,164,605.17
US	2,297,200.86
Total	12,642,501.91

Region	Sum of Sales
Africa	783,773.21
Canada	66,928.17
Caribbean	324,280.86
Central America	2,822,302.52
Total	12,642,501.91

City	Sum of Sales
Aachen	3,803.15
Aalen	979.70
Aalst	387.33
Aba	1,064.12
Abadan	1,354.95
Abakaliki	34.33
Abbeville	217.83
Abbotsford	295.74
Abeokuta	106.76
Aberdeen	1,573.35
Abha	1,603.50
Abidjan	16,191.72
Abilene	1.39
Abreu e Lima	928.26
Abu Kabir	486.54
Total	12,642,501.91

Country
Afghanistan
Albania
Algeria
Angola
Argentina
Armenia
Australia
Austria
Azerbaijan
Bahrain
Bangladesh
Barbados
Belarus
Belgium
Benin
Total

State	Sum of Sales
Abia	1,064.12
Abruzzi	6,723.75
Abuja Capital Territory	38.02
Aceh	337.51
Acre	701.98
Ad Dawhah	6,049.80
Adamaoua	774.09
Adamawa	186.11
Adana	5,463.72
Adiyaman	502.50
Afyonkarahisar	43.10
Aichi	1,596.72
'Ajman	209.99
Aksaray	110.20
Akwa Ibom	281.40
Total	12,642,501.91

