

Hello Ripaldo

DASHBOARD SALES

SALE TYPE

All

PAYMENT MODE

All

TOP
PRODUCT

132 Ft

22.95K

TOP
CATEGORY

95.27K

Year

☐ 2021

☐ 2022

TOTAL SALES

401.41K

TOTAL PROFIT

69K

PROFIT %

21%

Month Na...

☐ January

☐ February

☐ March

☐ April

☐ May

☐ June

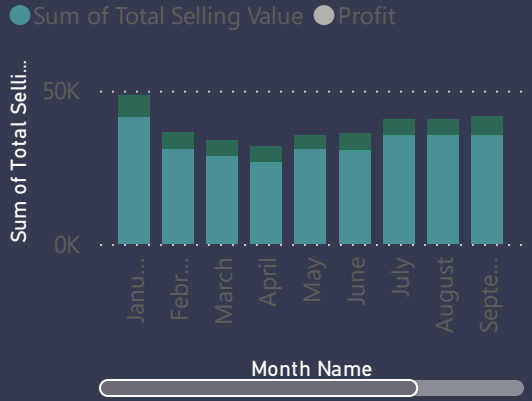
☐ July

☐ August

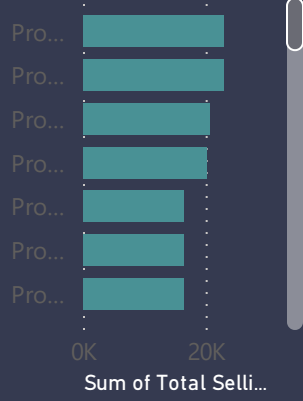
☐ September

☐ October

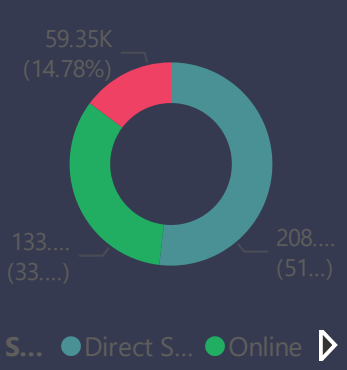
MOUNTLY



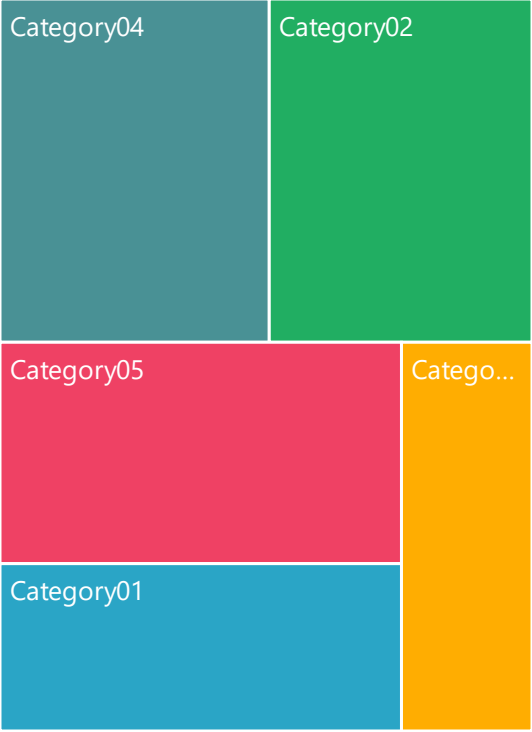
PRODUCT



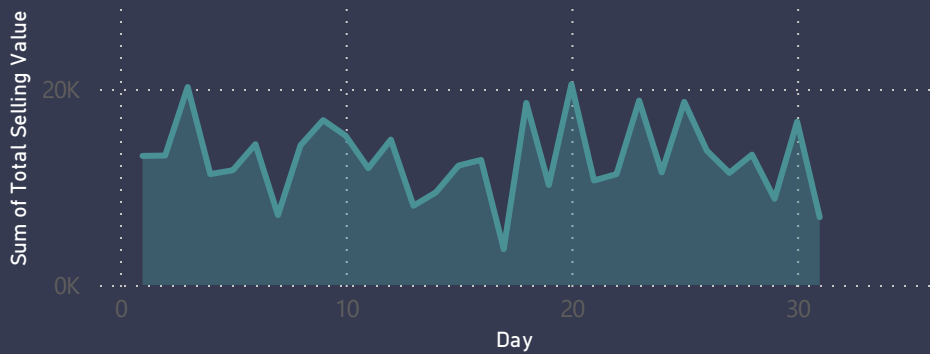
TYPE SALES



CATEGORY



DAYS



PAYMENT MODE

