

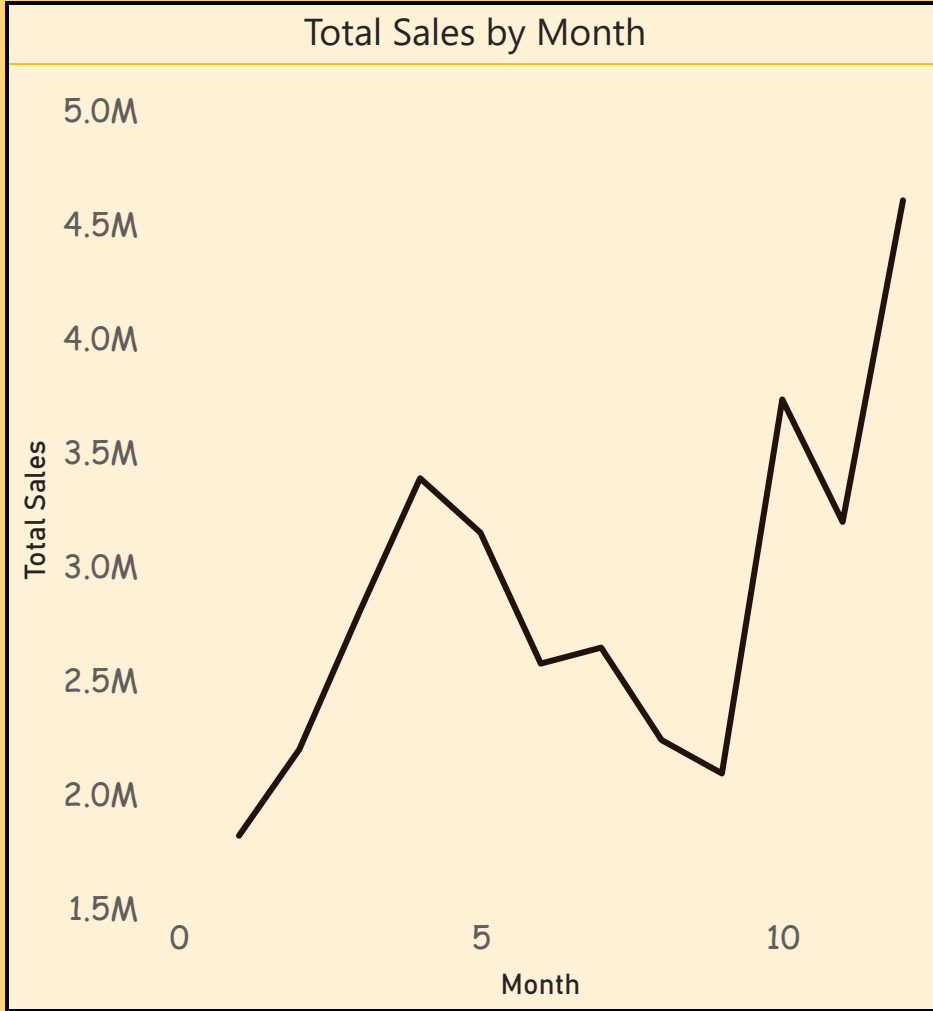
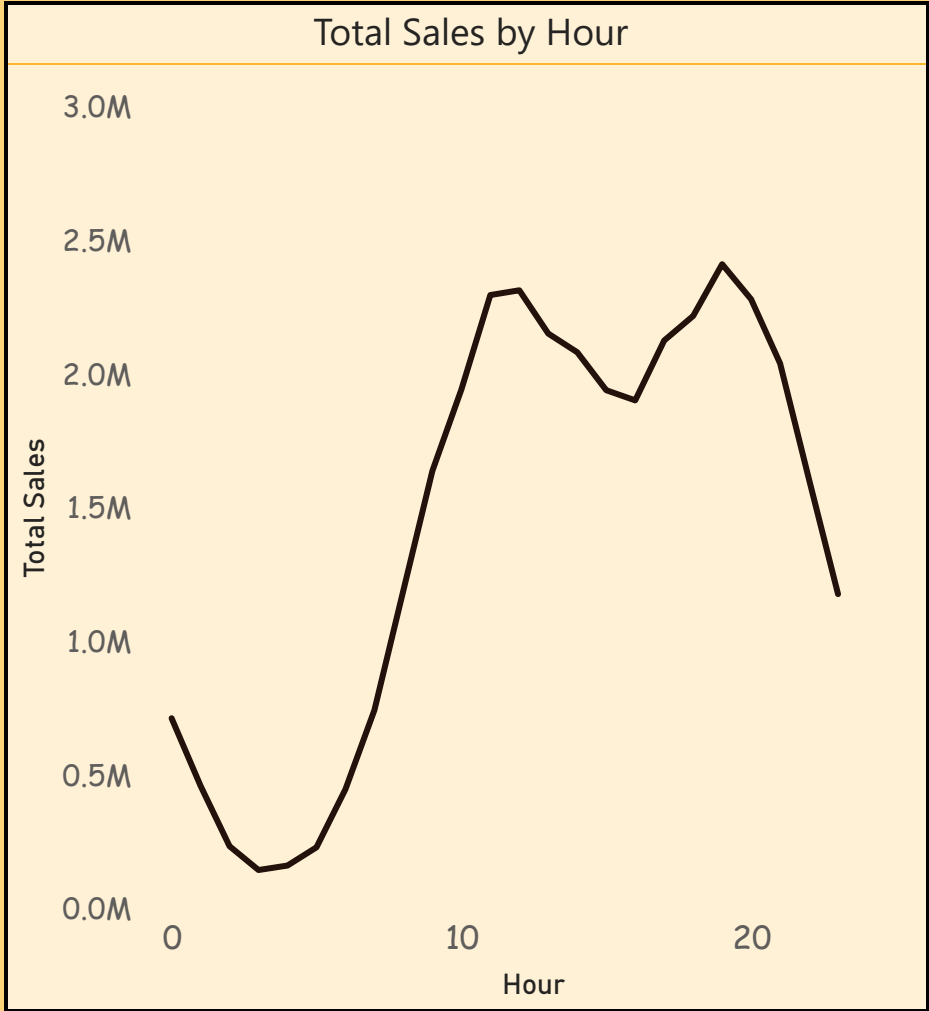


Total Sales
34.47M

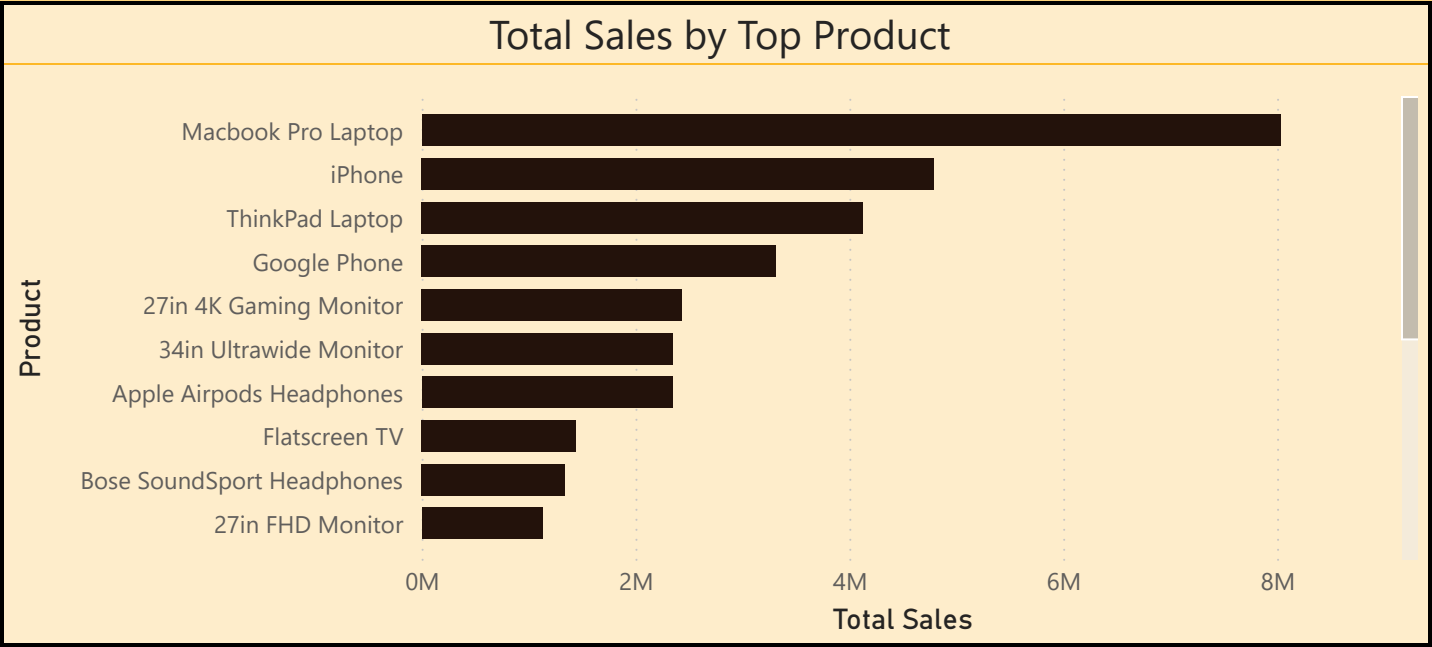
Average Sales
185.61

Maximum Sales
3.40K

Minimum Sales
2.99



Month for Sales	
Month	Total Sales
1	18,21,413.16
2	22,00,078.08
3	28,04,973.35
4	33,89,217.98
5	31,50,616.23
6	25,76,280.15
7	26,46,461.32
8	22,41,083.37
9	20,94,465.69
10	37,34,777.86
11	31,97,875.05
12	46,08,295.70
Total 3,44,65,537.94	



City	Total Sales
Atlanta	27,94,199.07
Austin	18,18,044.33
Boston	36,58,627.65
Dallas	27,65,373.96
Los Angeles	54,48,304.28
New York City	46,61,867.14
Portland	23,19,331.94
San Francisco	82,54,743.55
Total	3,44,65,537.94

Product Frequency	
Order ID	Count Occurence
160873	5
Apple AirPods Headphones	5
Google Phone	5
iPhone	5
Lightning Charging Cable	5
Wired Headphones	5
165665	4
193511	4
194253	4
196615	4
212334	4
235798	4
242936	4
263918	4
277875	4
289117	4
295681	4
Total	5