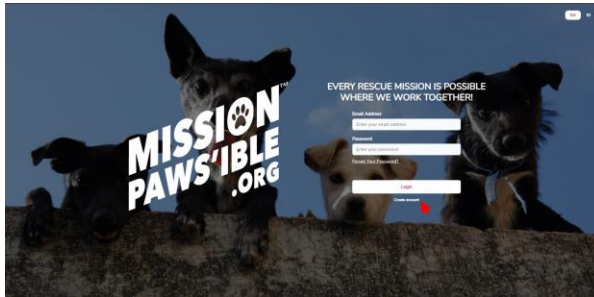


## 1. Registrasi

- a. Klik tombol "create account"



- b. Isi formulir registrasi, seperti *first name*, *last name*, *email address*, nomor Whatsapp, *Password*, *Confirm Password*.

Lalu klik tombol "Register"

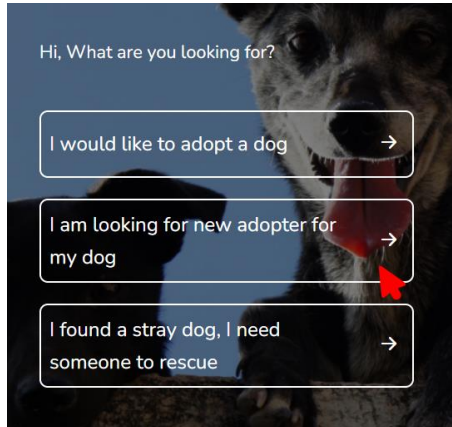
A detailed view of the registration form on the Mission Paws'ible .org website. The form is titled "EVERY RESCUE MISSION IS POSSIBLE WHERE WE WORK TOGETHER!". It contains the following fields: "First Name" (with placeholder "Enter your first name"), "Last Name" (with placeholder "Enter your last name"), "Email Address" (with placeholder "Enter your email address"), "WhatsApp" (with placeholder "Enter your Whatsapp number"), "Password" (with placeholder "Enter your password" and a note "Input minimal 8 character"), and "Confirm Password" (with placeholder "Confirm your Password"). Below these fields is a "Register" button, which is highlighted with a red arrow. At the bottom of the form, there is a link that says "Already have account".

## 2. Cara Mencari Adopter

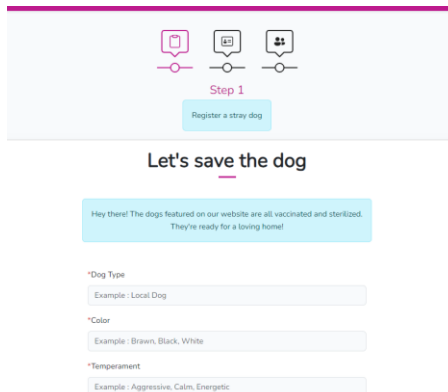
### a. Login

Login dengan memasukkan *email* dan *password*, lalu klik tombol "**Login**"

### b. Pilih *role* nomor 2



### c. Isi formulir *Step 1* mengenai anjing yang akan dihibahkan, lalu klik "**Submit**"



Hi, What are you looking for?

I would like to adopt a dog →

I am looking for new adopter for my dog →

I found a stray dog, I need someone to rescue →

Step 1

Register a stray dog

Let's save the dog

Hey there! The dogs featured on our website are all vaccinated and sterilized. They're ready for a loving home!

\*Dog Type  
Example : Local Dog

\*Color  
Example : Brown, Black, White

\*Temperament  
Example : Aggressive, Calm, Energetic

- d. Isi formulir *Step 2* mengenai profil pribadi, lalu klik **"save"**

The screenshot shows a progress bar at the top with three icons: a document, a person, and a group. The second icon, representing a person, is highlighted in pink and labeled 'Step 2'. Below the progress bar is a light blue box with the text 'Check your contact and ensure you are easily reachable'. The main content area is a white box with the title 'My Profile' and a pink underline.

- e. Menunggu calon *adopter* pada *Step 3*

The screenshot shows a progress bar at the top with three icons: a document, a person, and a group. The third icon, representing a group, is highlighted in pink. Below the progress bar is the text 'Waiting for Potential Adopter'. The main content area is a light blue box with the title 'Monitor your dog's status' and the text: 'You can promote your dog on various social media platforms, and we strongly recommend directing interested individuals to submit an adoption application through our website for security purposes.'

- f. *Accept* calon *adopter*, dengan cara klik **"See detail"**,

The screenshot shows a section titled 'Adopters' with the subtitle 'We found 1 Potential adopters'. Below this is a yellow warning icon and text: 'All those who register as adopters have agreed to the terms and have permission from their family or those around them'. A list of adopters is shown, with the first one highlighted in pink. The adopter's name is 'Art Milinia' and their profile picture is a pink circle with the text '100% Verified'. The profile information includes: Email: artmasmilinia@gmail.com, WhatsApp: 087858470817, Facebook: not set, Instagram: \_milinia, Location: Jl. Ahmad Yani Utara 539, Peguyangan Kaja, Kec. Denpasar Utara, Denpasar, Age: 24 years old. At the bottom of the profile card is a pink button labeled 'See detail'.

lalu klik **"Accept Adopter"**

**Job**

Full Time

We recommend adopters who are already employed. However, what's crucial is that the adopter you choose is responsible and capable.

**Pet Experience**

Have experience with vaccinated dog

Accept adopter

g. Chat *adopter* via Whatsapp untuk berkordinasi

Please coordinate among yourselves for the pickup of the dog. Congratulations!

We recommend monitoring your dog's condition during the first 2 weeks to ensure a smooth adjustment to the new environment. Support monitoring can be done through private chat.

**New Adopter**

All those who register as adopters have agreed to the above and have permission from their family or those around them.

**Adopter**

Name: [Redacted]  
Email: [Redacted]  
WhatsApp: [Redacted]  
Facebook: not set  
Instagram: [Redacted]  
Location: [Redacted]  
Age: 24 years old

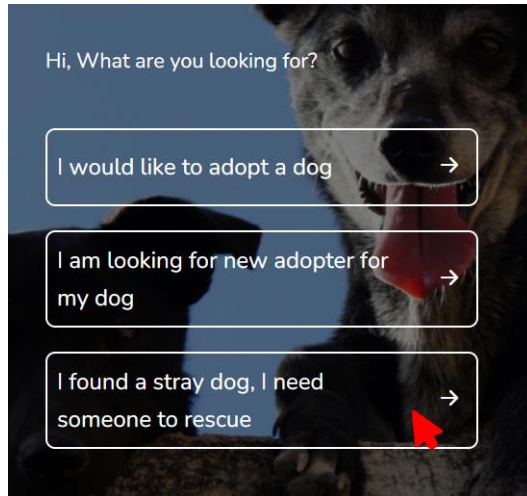
See detail

3. Cara Mengajukan Penyelamatan

a. *Login*

*Login* dengan memasukkan *email* dan *password*,  
lalu klik tombol **"Login"**

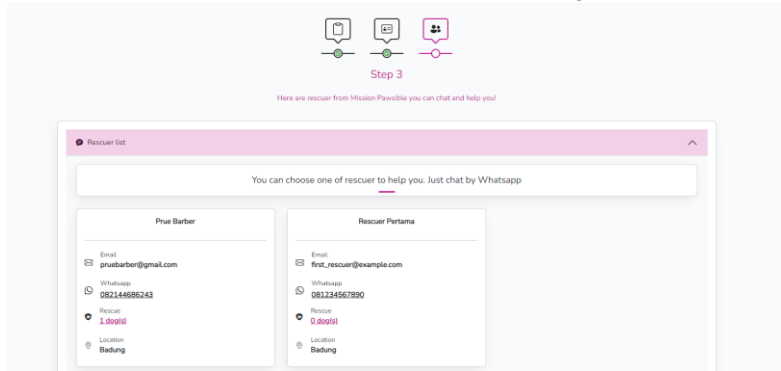
- b. Pilih *role* nomor 3



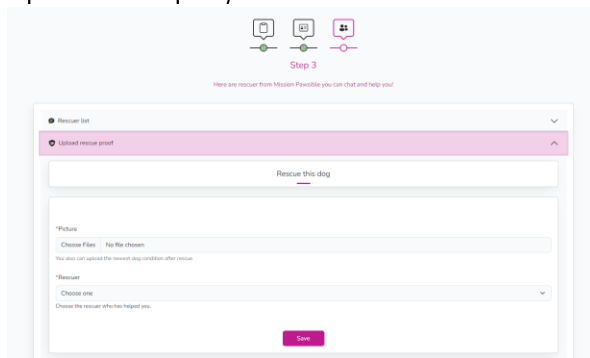
- c. Isi formulir *Step 1* mengenai anjing yang akan dihibahkan, lalu klik "**Submit**"

- d. Isi formulir *Step 2* mengenai profil pribadi, lalu klik "**save**"

- e. Pilih *Solo Rescuer* dan chat via Whatsapp untuk berkordinasi melakukan penyelamatan anjing



- f. Upload bukti penyelamatan

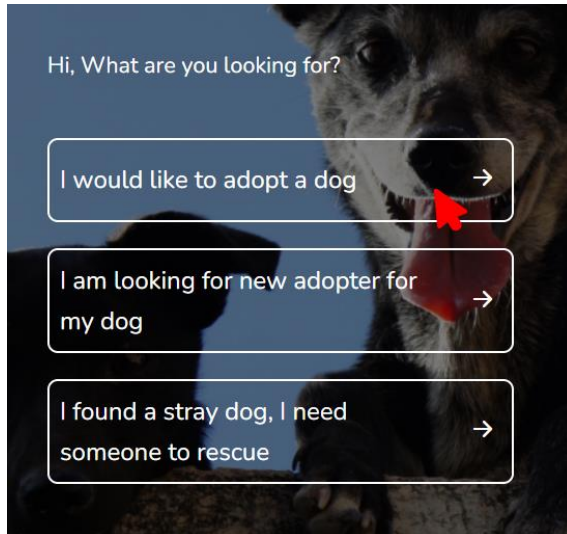


#### 4. Cara Mengadopsi Anjing

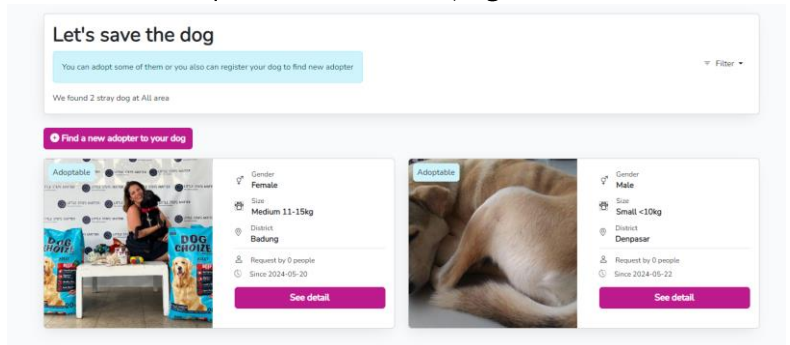
##### a. Login

Login dengan memasukan *email* dan *password*, lalu klik tombol "**Login**"

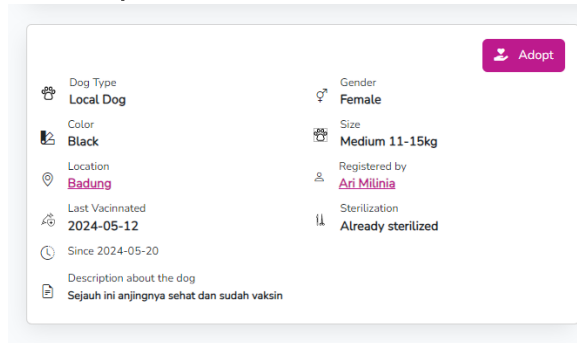
b. Pilih *role* nomor 1



c. Klik "**See detail**" pada salah satu anjing



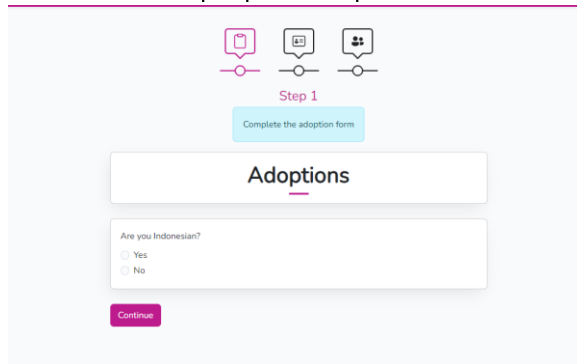
d. Klik **"Adopt"**



A screenshot of a dog's profile page. The page is divided into two columns of information. On the left, it lists: Dog Type (Local Dog), Color (Black), Location (Badung), Last Vaccinated (2024-05-12), and a description (Sejauh ini anjingnya sehat dan sudah vaksin). On the right, it lists: Gender (Female), Size (Medium 11-15kg), Registered by (Ari Milinia), and Sterilization (Already sterilized). A purple 'Adopt' button is in the top right corner.

Dog Type	Local Dog	Gender	Female
Color	Black	Size	Medium 11-15kg
Location	Badung	Registered by	Ari Milinia
Last Vaccinated	2024-05-12	Sterilization	Already sterilized
Since	2024-05-20		
Description about the dog	Sejauh ini anjingnya sehat dan sudah vaksin		

e. Isi formulir adopsi pada **Step 1**



A screenshot of the 'Step 1' adoption form. At the top, there are three icons: a document, a calendar, and a group of people. Below them is a progress bar with 'Step 1' highlighted. A blue button says 'Complete the adoption form'. The main title is 'Adoptions'. Below it is a form with the question 'Are you Indonesian?' and two radio buttons: 'Yes' and 'No'. A purple 'Continue' button is at the bottom.

Step 1

Complete the adoption form

### Adoptions

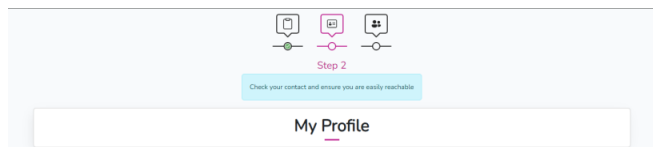
Are you Indonesian?

☐ Yes

☐ No

Continue

f. Isi formulir **Step 2** mengenai profil pribadi, lalu klik **"save"**



A screenshot of the 'Step 2' profile form. At the top, there are three icons: a document, a calendar, and a group of people. Below them is a progress bar with 'Step 2' highlighted. A blue button says 'Check your contact and ensure you are easily reachable'. The main title is 'My Profile'.

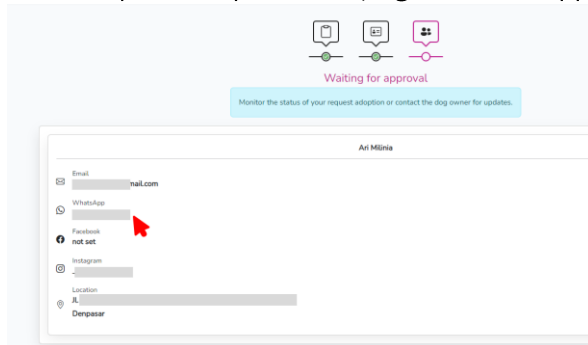
Step 2

Check your contact and ensure you are easily reachable

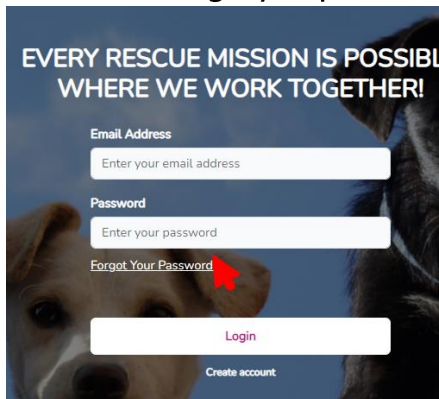
### My Profile



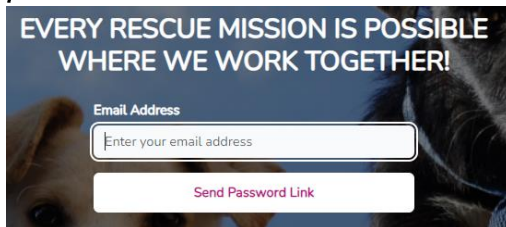
- g. Pada *Step 3*, chat pemilik anjing via Whatsapp



5. Lupa *Password / Reset Password*  
a. Klik tombol "***Forgot your password***"



- b. Masukkan *email address*, lalu klik tombol "***send password link***"



- c. Buka *email* Anda dan klik *link* yang dikirimkan untuk membuat *password* baru.