

# ONLINE BANKING SYSTEM

BATCH 8 GROUP 6



# Table of Contents

- Project Overview
- Functionalities
- Application architecture
- Database Schema
- Technologies used
- Endpoints
- ValidationS
- User Interface
- Challenges faced
- Custom error handling
- Future perspectives

# Project Overview

An online banking system, also known as internet banking or e-banking, is a digital platform that allows customers to conduct various financial transactions and manage their accounts over the internet. It has become an integral part of modern banking, offering convenience, accessibility, and a wide range of services.

## Key features:

- JWT Authentication

- Custom Exception Handling

- Pagination

- Unit Testing

- Search Functionality

- Limited unauthorised Login attempts allowed

- Protected Routes

- Frontend and Backend validations

- Used Toastify for showing custom notifications

# Functionalities

Dashboard with user details, balance and transaction history

New user registration with all sorts of validation

Admin approval for account creation

Fund transfer to registered users with necessary validations



# Functionalities


Secure Login with  
JWT  
authentication

Functionalities  
Smooth navigation  
between  
pages on the frontend

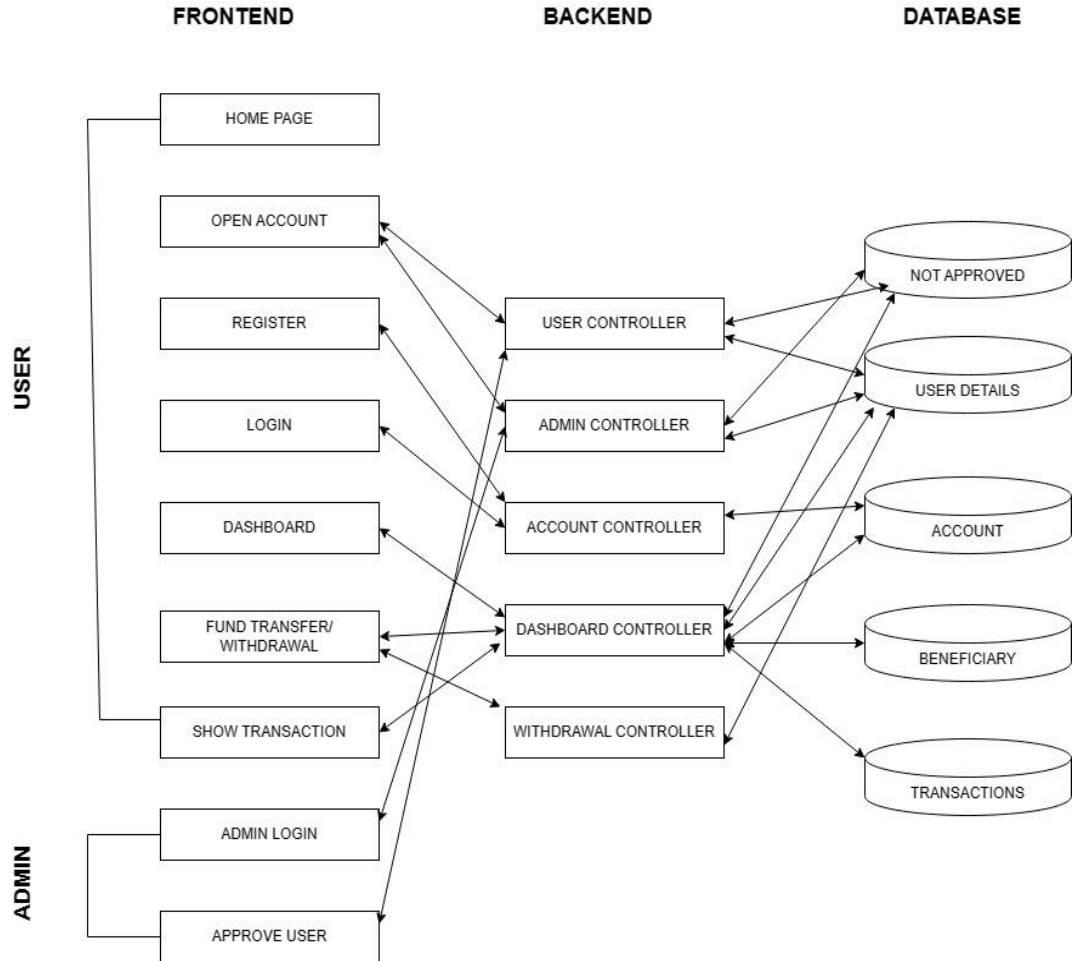
Unit and  
Integration testing

Error handling with  
custom  
exceptions at Backend

# Database Schema



# Application Architecture




# TECHNOLOGIES USED

## FRONTEND:

- React
- React Router
- Yup
- Javascript
- Axios
- Material UI
- React Hot  
Toast
- Tailwind CSS

**AXIOS**



  
**Tailwind CSS**

  
**REACT ROUTER**



# TECHNOLOGIES USED

## BACKEND:

- Spring Boot
- Maven
- Hibernate
- Java
- MariaDB
- Spring Security
- Lombok
- Spring REST API
- Spring Data JPA



# Endpoints

## User

-> [/api/openaccount](#)

POST : Post details to not approved table

## Admin

-> [/api/admin/userlist\\_requested](#)

GET : List of user account that needs approval.

-> [/api/admin/userlist\\_approved](#)

GET : List of user account that are approved.

-> [/api/admin/userlist\\_requested](#)

POST : List of user account that needs approval.

-> [/api/admin/userlist\\_requested/{userId}](#)

DELETE : Delete the user record of given userId.

# Endpoints

## Account

-> /api/login

-> /api/register

POST: Post details to user details table.

## User Dashboard

-> /api/userDashboard/{userId}

GET: To get the details of user.

-> /api/userDashboard/fundTransfer/{userId}

POST: Fund transfer detail to table .

-> /api/userDashboard/showTransactions/{userId}

GET : To get the transactions details.

-> /api/userDashboard/addBeneficiary/{userId}

POST: To beneficiary table.

-> /api/userDashboard/showBeneficiary/{userId}

GET: To get beneficiary details.

# Validations



FRONTEND

- Password at least 8 characters with one special character
- Email regex to match the format abc@mail.com
- Mobile number validation
- Aadhar number validation
- Pan Card number validation



BACKEND

- Null and type checks in database
- Valid request check for all the endpoints
- Balance and account checks for transactions

# User UI

Internet Banking System



LOGIN TO YOUR ACCOUNT

Enter User ID \*

Enter Login Password \*

LOGIN

First time User? Register  
Forgot UserID?  
Forgot Password?

Internet Banking System



REGISTER FOR NET BANKING

Account Number \*

Set User ID \*

Set Login Password \*

Confirm Login Password \*

Set Transaction Password \*

Confirm Transaction Password \*

☐ I Agree to MyBank Terms and Privacy Policy \*

REGISTER

Activate Windows  
Go to Settings to activate Windows.

Internet Banking System



OPEN A NEW ACCOUNT

First Name \*

Last Name \*

Mobile Phone \*  
+91

Email \*

Aadhar Number \*

PAN Number \*

dd-mm-yyyy



OPEN

Activate Windows  
Go to Settings to activate Windows.

Internet Banking System

Hello! Rishab@123

₹ SHOW BALANCE



## Account Information

Full Name: Rishab Purkayastha  
User ID: Rishab@123  
Account Bal: 430  
Account Number: 2  
Aadhar Number: 1123456789123456  
Mobile Number: 08787507415  
Email: abc@gmail.com  
PAN Number: GPEPP67890

Activate Windows  
Go to Settings to activate Windows.



# User UI

≡ Hello! Rishab@123

₹ SHOW BALANCE

≡ Hello! Rishab@123

₹ SHOW BALANCE

Payer	Payee	Mode of Payment	Transaction ID	Amount Transferred
2	1	NEFT	1	100
1	2	RTGS	2	11
1	2	NEFT	52	10
1	2	NEFT	53	100
1	2	NEFT	54	9



## ADD NEW BENEFICIARY

Your Account Number \*

2

Beneficiary Name \*

Beneficiary Account Number \*

Re-enter Account Number \*

ADD BENEFICIARY

SHOW BENEFICIARIES


Activate Windows  
Go to Settings to activate Windows

≡ Hello! Rishab@123

₹ SHOW BALANCE

Beneficiary Name	Beneficiary Account Number	Reference ID
Rudra Pujara	1	1

# User UI

 FUND TRANSFER

From Account Number \*  
2


To Account Number \*

Amount to be transferred \*

Mode of Transfer \* ▾

TRANSFER


Activate Windows

 WITHDRAW AMOUNT

User Account Number \*  
2

Amount to be withdrawn \*

WITHDRAW

 FUND TRANSFER

From Account Number \*  
2

**Transaction Successful**

Transaction ID: 55

Mode of Transfer: RTGS

Paid to Account Number: 1

Amount Transferred: 19

From Account Number: 2

On (Date): 30/8/2023

Activate Windows  
Go to Settings to activate Windows

# Admin UI



Internet Banking System



LOGIN AS ADMIN

Enter Admin User ID \*

Enter Login Password \*

LOGIN



Bank Admin Dashboard



## Show Pending Requests

These users have not been approved by the admin yet.

SHOW



## Show Approved Users

These users have been approved and have a account in our bank

SHOW

# Admin UI

≡ Bank Admin Dashboard

Search by Account No.



Account Number	First Name	Last Name	Acc Balance
1	Rudra	Pujara	178
2	Rishab	Purkayastha	411
3	Kapil	Dev	500

≡ Bank Admin Dashboard

Search by Account No.



Account Number	First Name	Last Name	Opening Acc Balance		
54	Brad	Pitt	500	✓	🗑

# Admin UI

≡ Bank Admin Dashboard

Search by Account No.



Account Number

1

2

3

Acc Balance

178

411

500



Success

Matching User Found!

**Account Number:** 2

**First Name:** Rishab

**Last Name:** Purkayastha

**Account Bal:** 411

**Aadhar Number:** 1123456789123456

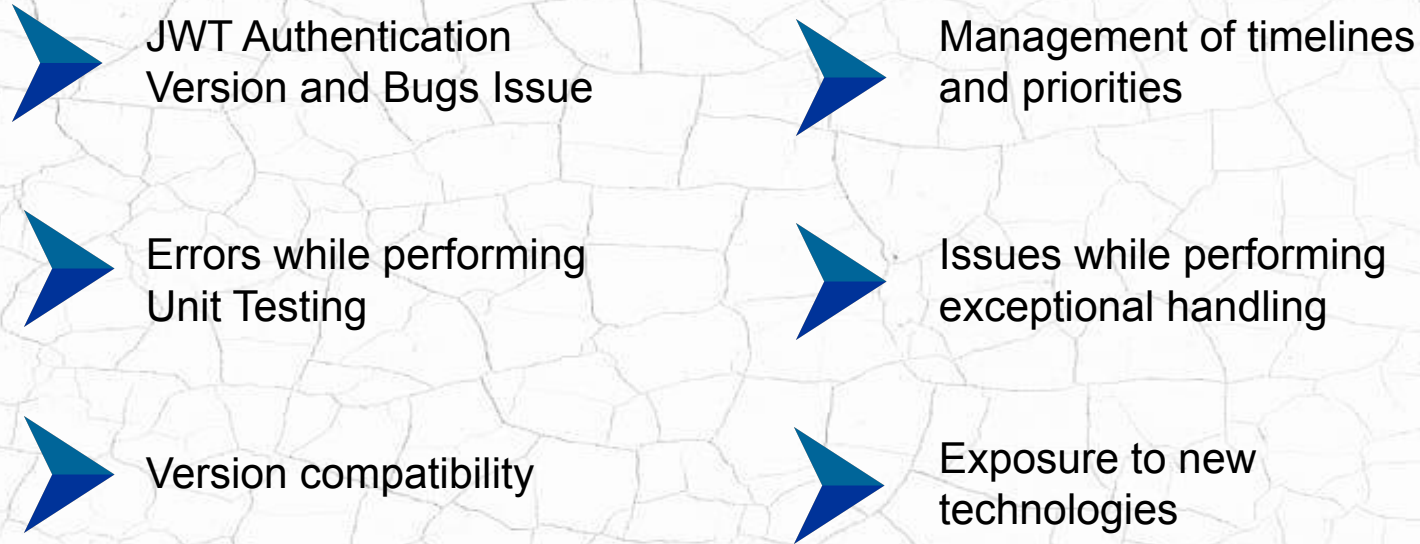
**PAN Number:** GPEPP67890

**Email:** abc@gmail.com

**Mobile:** 08787507415



# Challenges Faced



## ● Custom Error Exception Handling

1. Not able to register if account number previously exists.
2. You cannot make transaction unless you add it in your beneficiary and added beneficiary must be admin approved.
3. Aadhar card , user id , mobile number , pan number , email should be unique and not present previously .
4. For a successful transaction the  $\text{Acc Balance} \geq \text{transaction amount}$ .

# FUTURE PERSPECTIVE

Cybersecurity advancements and practices to protect customer data.

Enhanced Security by using authentication methods like biometrics, multi-factor authentication and blockchain technology.

Cybersecurity  
Advancements

Cross-Channel  
Integration

Enhanced  
Security

Personalization

seamless experience when moving between online, mobile, and in-person banking channels

Usage of data analytics and AI to provide highly personalized financial advice and product recommendations to customers based on their transaction history and financial goals.