

Super Store Sales Dashboard

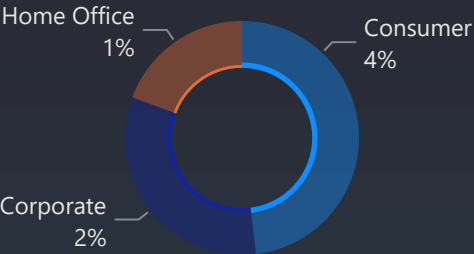
Central

East

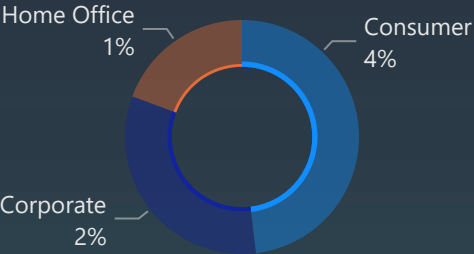
South

West

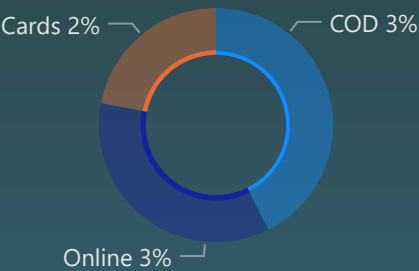
Sum of Sales by Regions



Sum of Sales by Segment



Sum of Sales by Payment Mode



Sales

116.3K

Quantity

2158

Profit

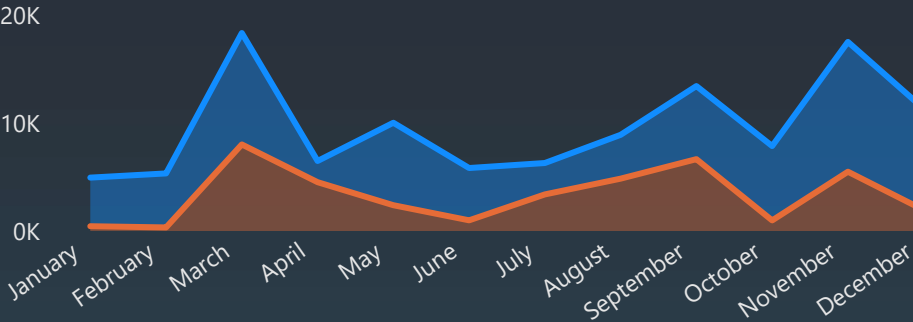
-14K

Avg Del

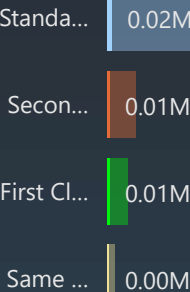
4

Monthly Sales by YOY

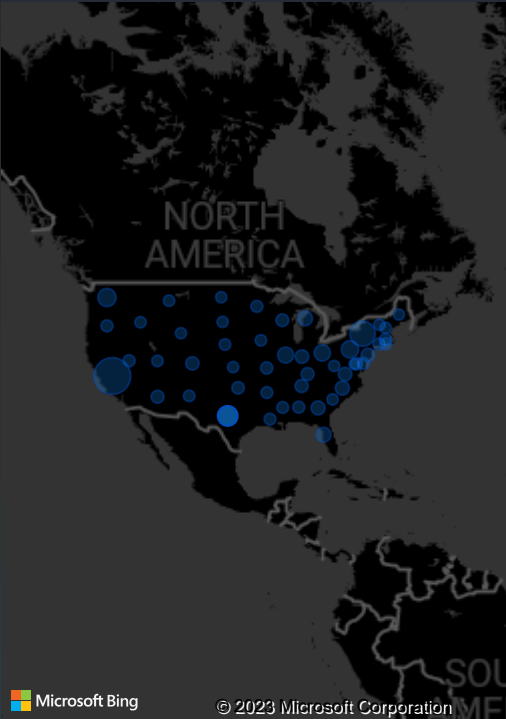
Year ● 2019 ● 2020



Sales by Sip Mode

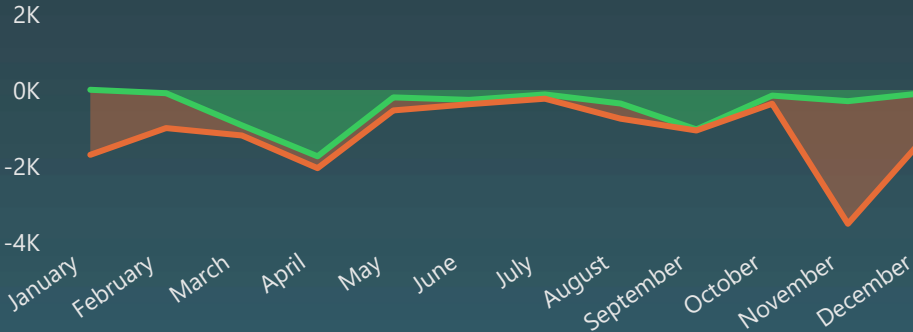


Sum of Sales and Sum of Profit by State

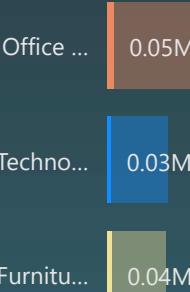


Monthly Profit by YOY

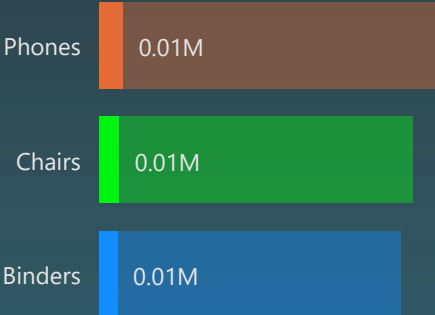
Year ● 2019 ● 2020



Sales by Category

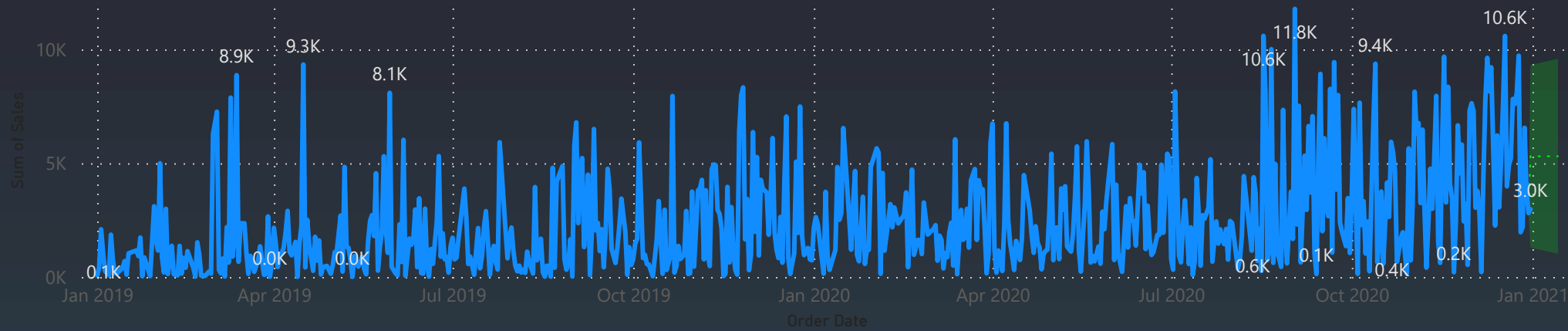


Sales by Sub Category

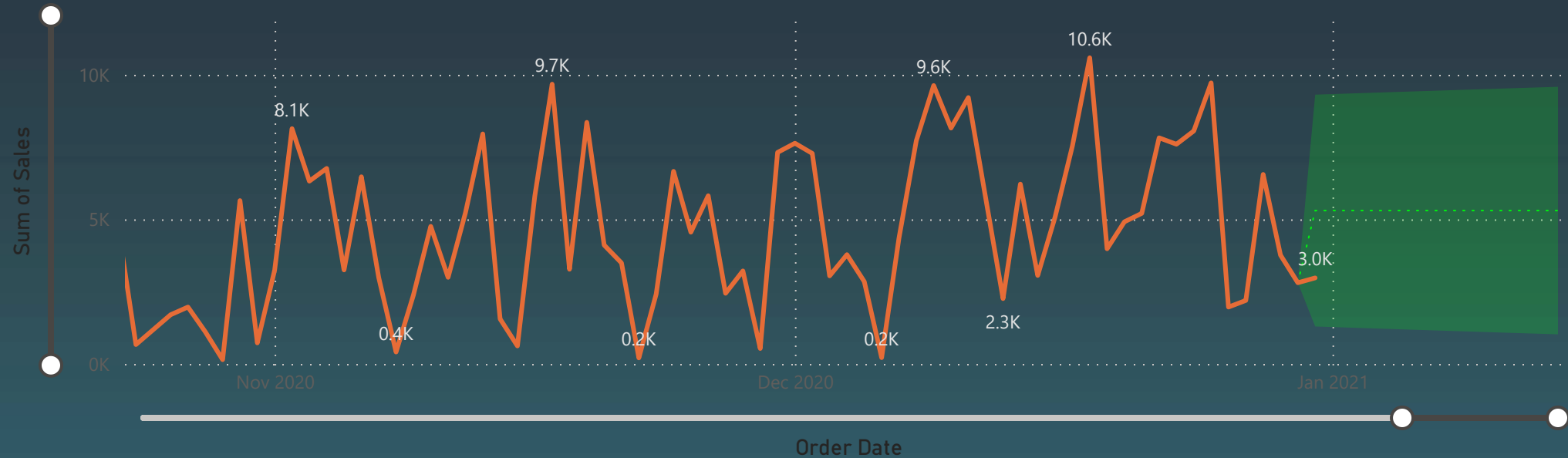


SuperStore Sales Forecast- 15 Days Forecast

Sum of Sales by Order Date



15 days Forecast



Sales by Sub Category

Califor...	0.17M
New Y...	0.11M
Texas	0.06M
Washi...	0.05M
Penns...	0.05M
Illinois	0.04M
Michi...	0.03M
Ohio	0.03M
Florida	0.03M
Georgia	0.02M
North ...	0.02M
Indiana	0.02M
Kentu...	0.02M
Colora...	0.01M
Wisco...	0.01M
New J...	0.01M
Arizona	0.01M
Tenne...	0.01M
Oklah...	0.01M
Virginia	0.01M
Conne...	0.01M
Minne...	0.01M
Arkan...	0.01M
Nevada	0.01M
Maryl...	0.01M
Oregon	0.01M
Alaba...	0.01M
Massa...	0.01M
Rhode...	0.01M
Misso...	0.00M