

Filter by City

All

Filter by Room type

All

May 22

Jun 22

Jul 22

W 19

W 20

W 21

W 22

W 23

W 24

W 25

W 26

W 27

W 28

W 29

W 30

W 31

W 32

Revenue

1.71bn

↓ -81.7

RevPar

7,347

↑ 27.8%

DSRN

2,528

→ 0.0%

ADR

12.7K

↓ -0.2%

Occupancy %

58%

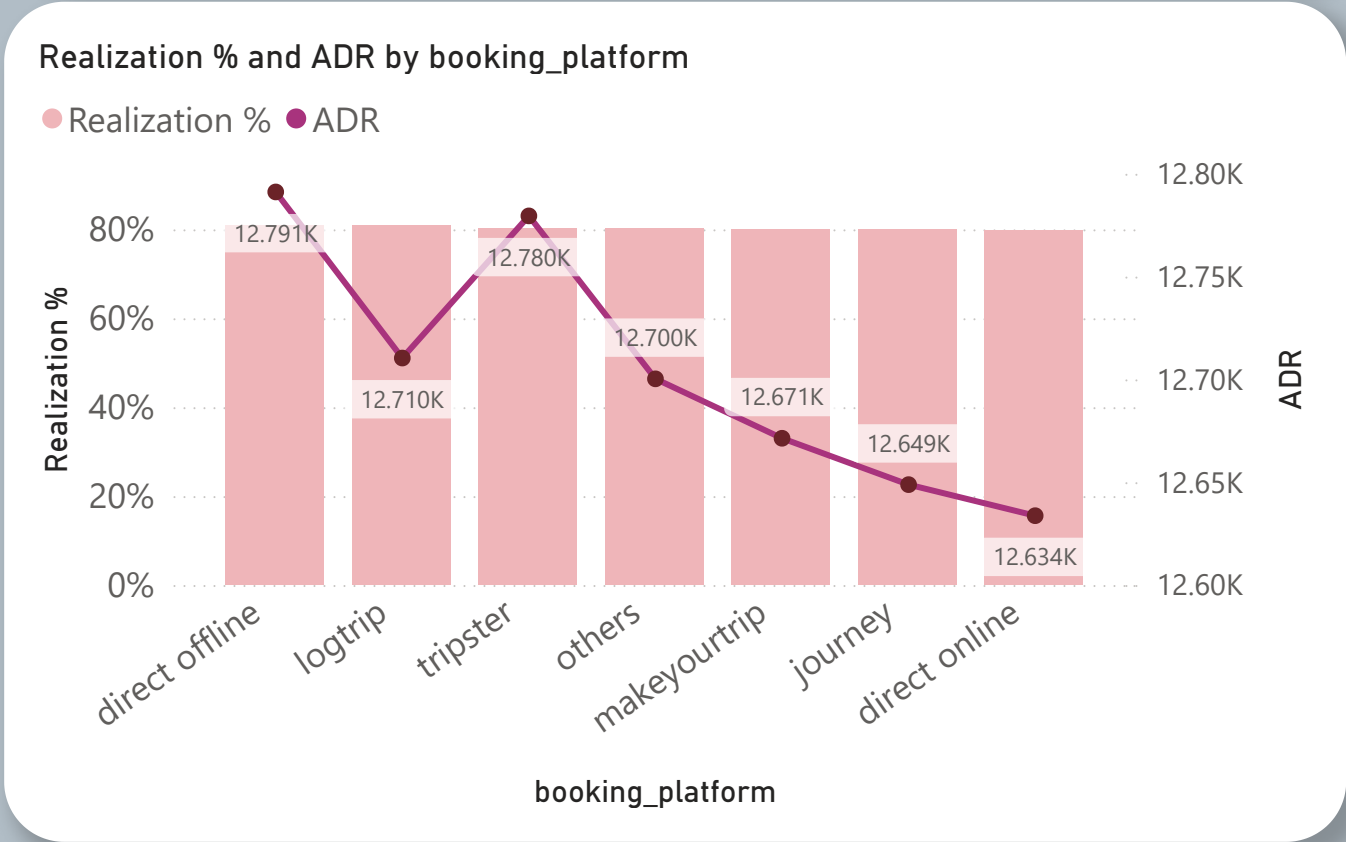
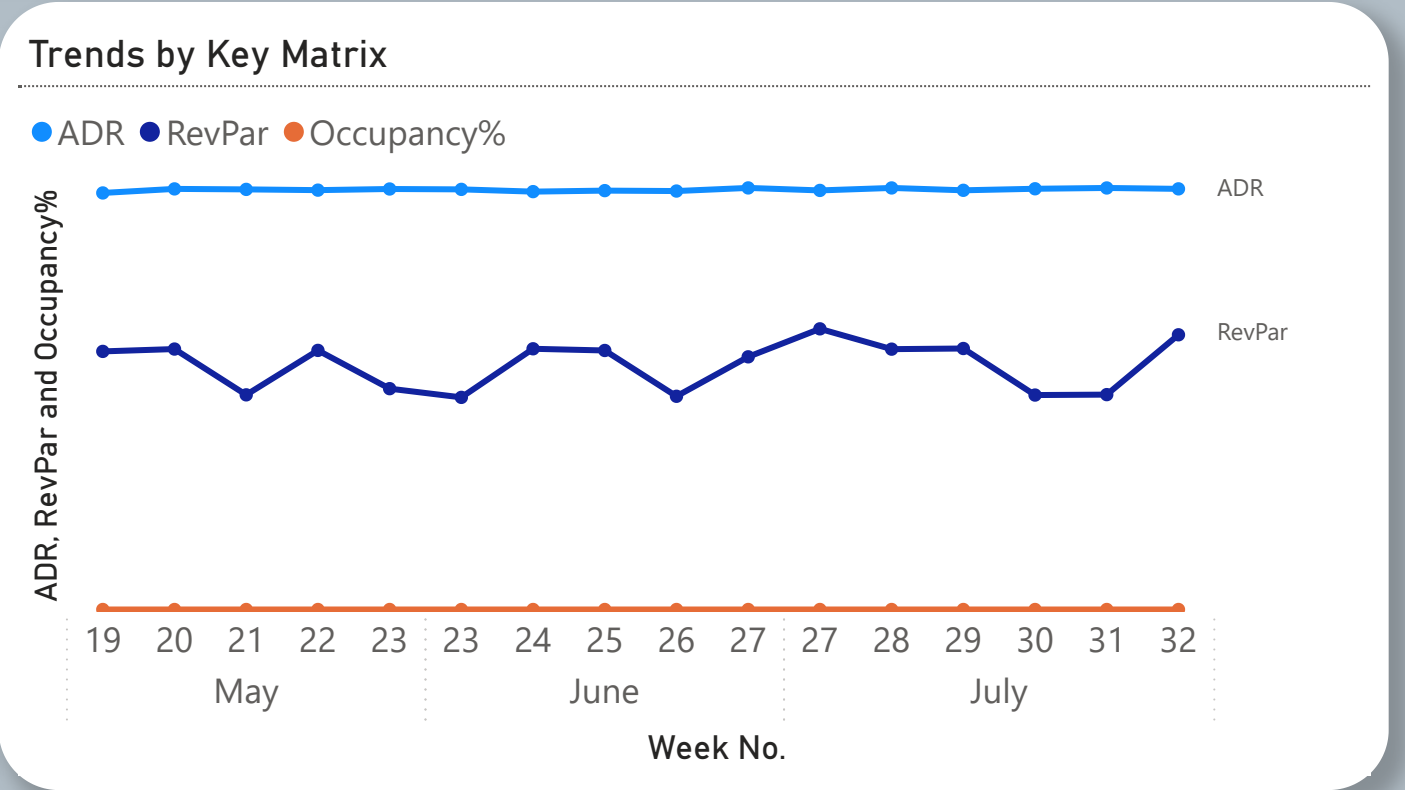
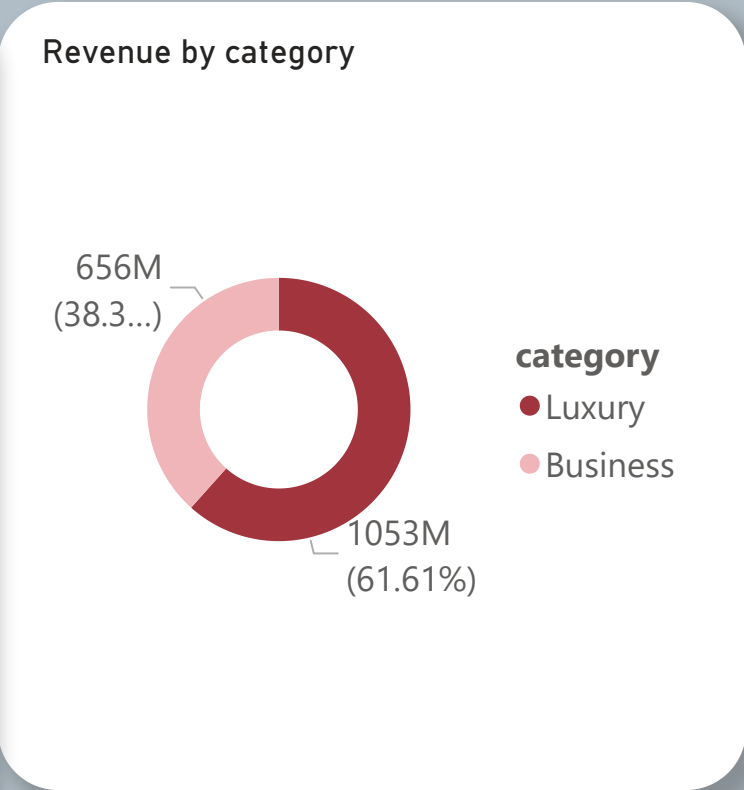
↑ 28.1%

Realisation %

80%

↑ 0.2%

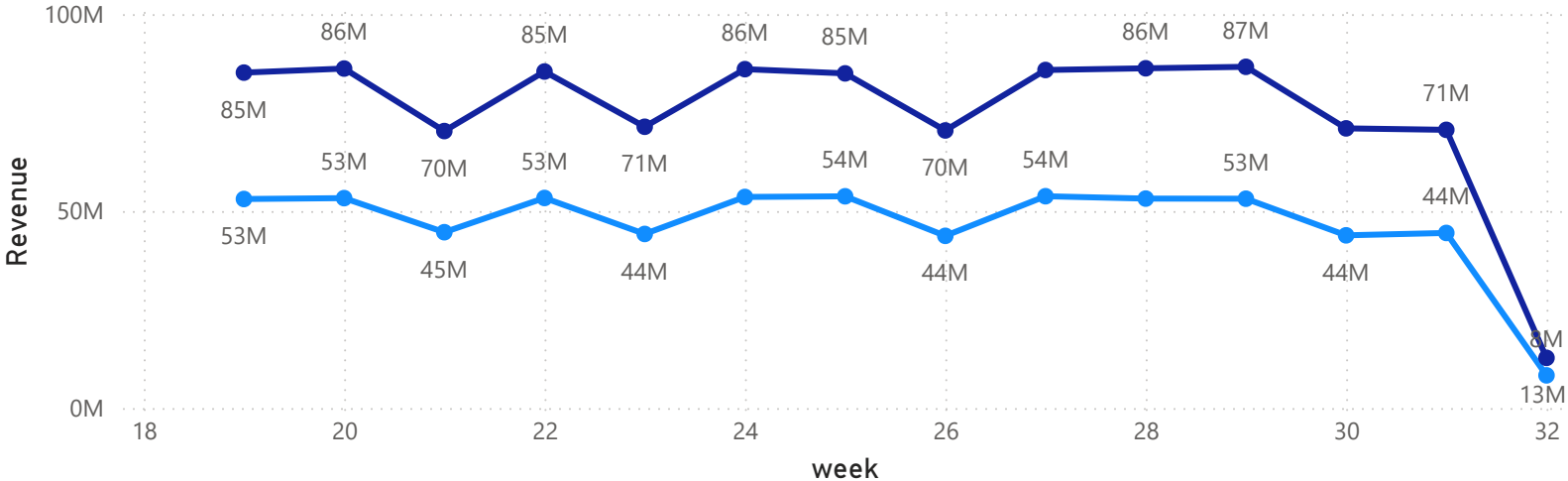
day_type	RevPar	Occupancy%	ADR	Realization %
Weekday	7,101.15	56%	12,683.18	80%
Weekend	7,971.63	63%	12,725.49	80%
Total	7,347.15	58%	12,696.12	80%



property_id	property_name	Revenue	RevPar	Occupancy%	ADR	DBRN	DSRN	DURN	Realization %	Cancellation %	Average_rating
17564	Atliq Seasons	66M	7,410	45%	16,606	43	97	31	80%	25%	2.2
18559	Atliq Exotica	48M	4,063	45%	9,103	57	128	40	81%	24%	2.3
19558	Atliq Grands	54M	5,536	44%	12,467	48	107	33	81%	25%	2.3
17562	Atliq Bay	52M	6,799	45%	15,162	37	83	26	79%	25%	2.3
16560	Atliq City	55M	6,285	54%	11,705	51	95	36	81%	24%	3.0
19563	Atliq Palace	69M	6,778	53%	12,672	59	110	41	80%	25%	3.0
17560	Atliq City	88M	7,776	53%	14,634	65	123	45	80%	25%	3.0
19559	Atliq Exotica	60M	6,868	54%	12,757	51	95	36	80%	24%	3.0
17558	Atliq Grands	75M	7,964	54%	14,839	55	102	38	79%	26%	3.0
16562	Atliq Bay	56M	6,260	53%	11,709	52	98	36	80%	25%	3.0
18558	Atliq Grands	46M	5,524	53%	10,334	49	91	34	80%	25%	3.0
18563	Atliq Palace	45M	5,025	53%	9,484	51	97	36	78%	26%	3.0
19561	Atliq Blu	73M	6,778	53%	12,720	62	117	44	81%	25%	3.0
18561	Atliq Blu	56M	5,693	66%	8,678	70	107	49	81%	24%	4.2
16558	Atliq Grands	36M	7,538	66%	11,437	34	52	24	80%	25%	4.2
18560	Atliq City	61M	6,084	66%	9,191	72	109	51	81%	24%	4.2
Total		1709M	7,347	58%	12,696	1,463	2,528	1,026	80%	25%	3.6

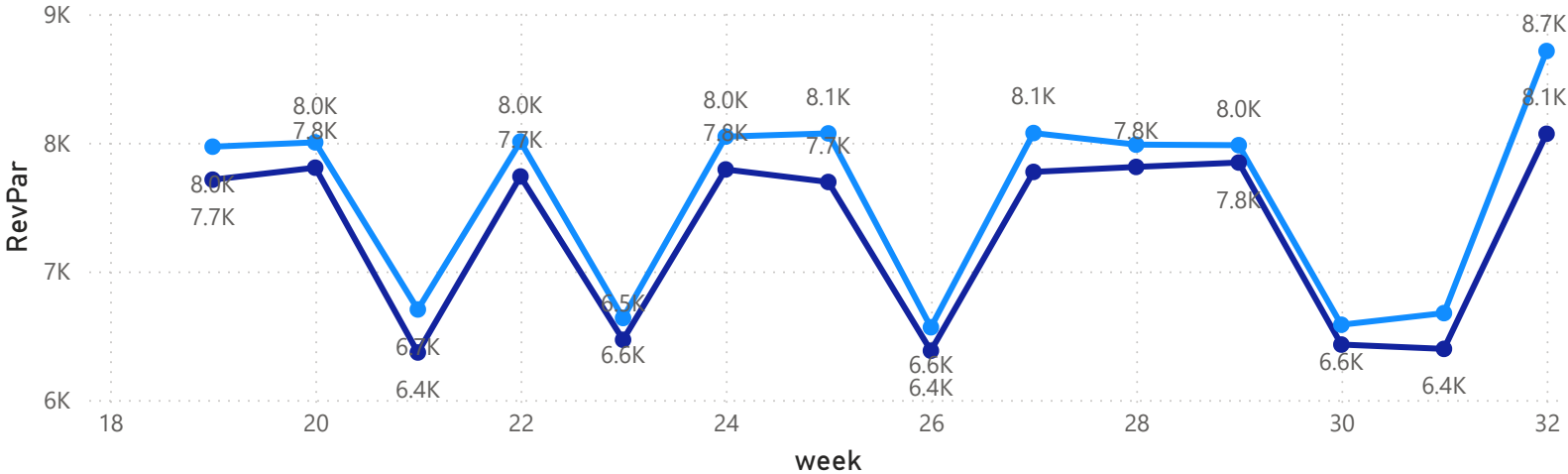
Revenue by week and category

category ● Business ● Luxury



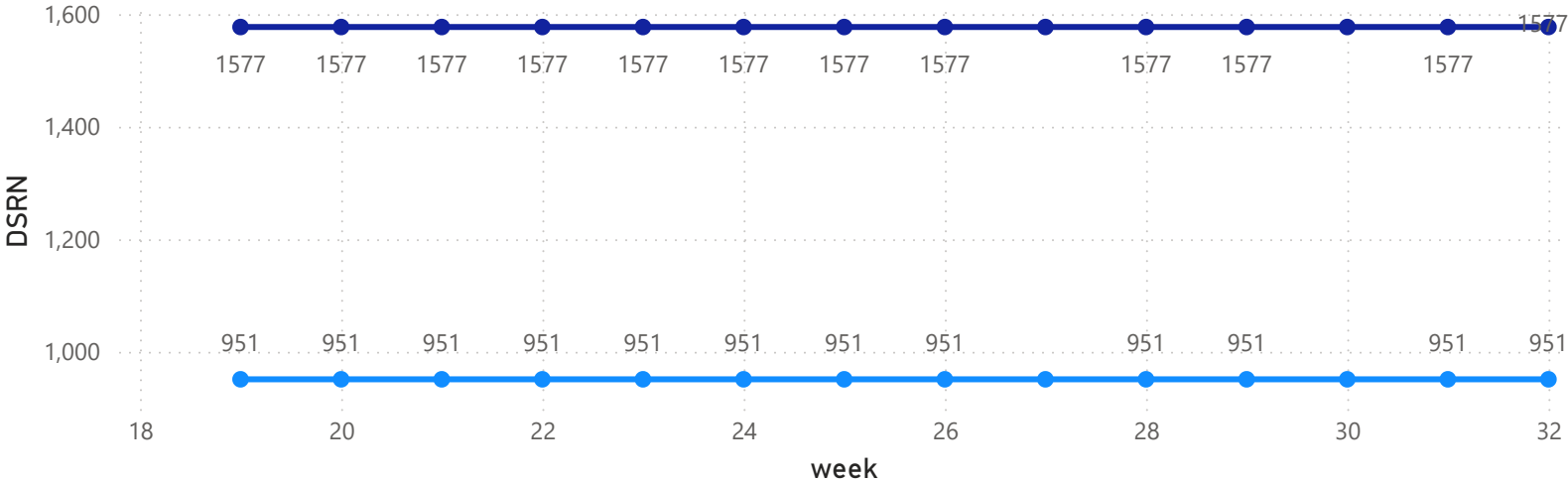
RevPar by week and category

category ● Business ● Luxury



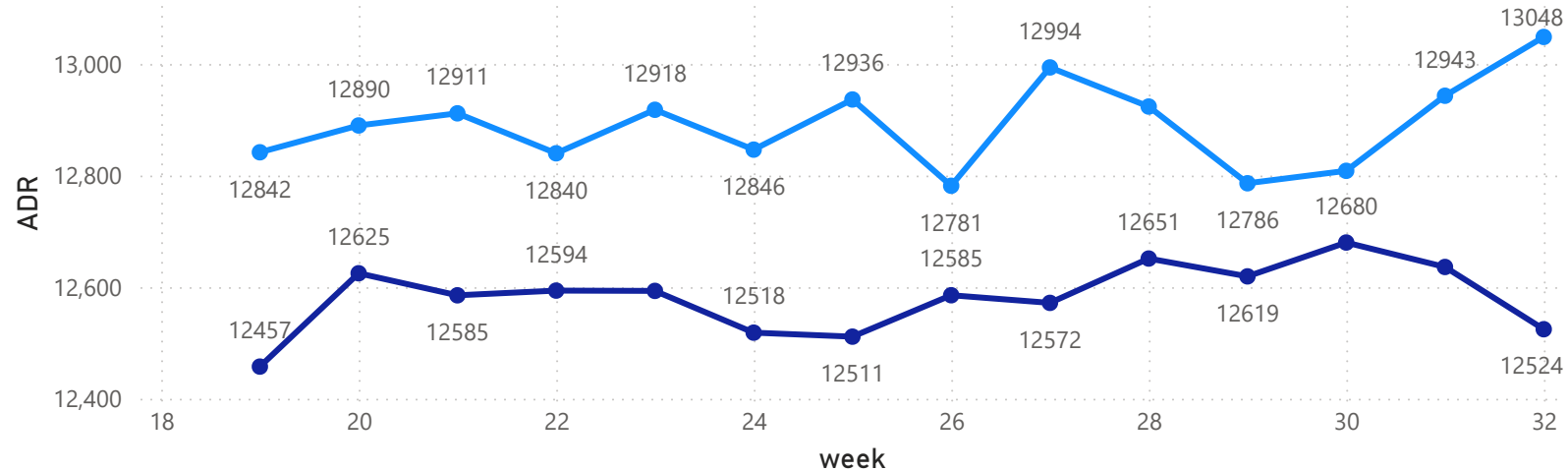
DSRN by week and category

category ● Business ● Luxury



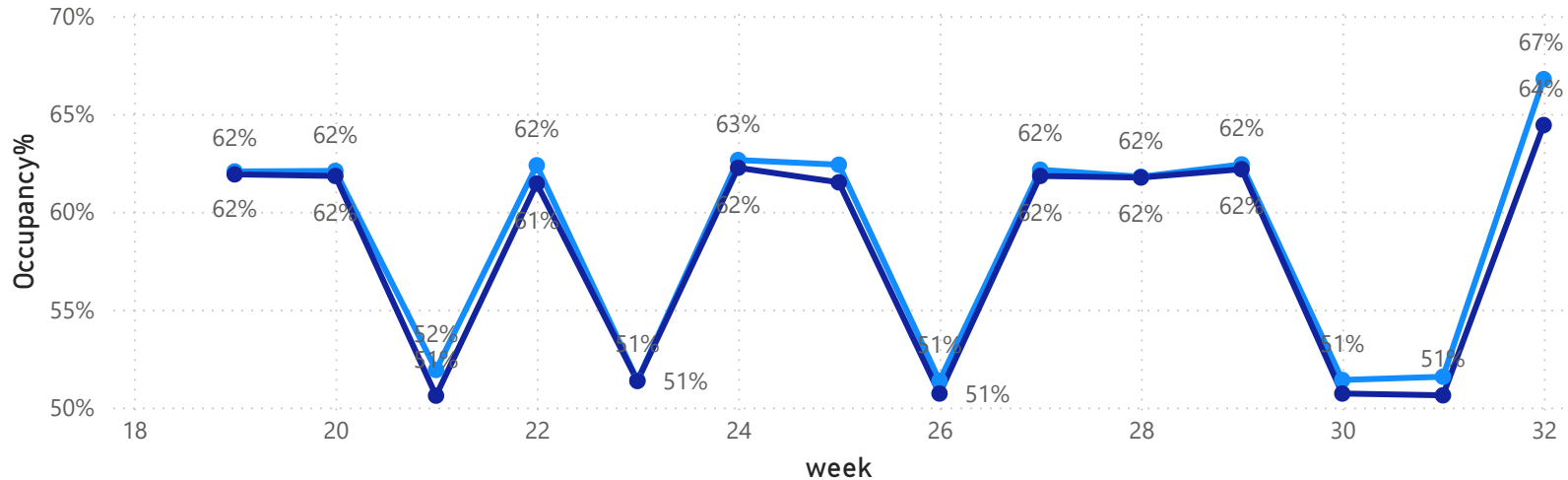
ADR by week and category

category ● Business ● Luxury



Occupancy% by week and category

category ● Business ● Luxury



Realization % by week and category

category ● Business ● Luxury

