

VISVESVARAYA TECHNOLOGICAL UNIVERSITY



BELAGAVI – 590018, Karnataka

INTERNSHIP REPORT

ON

“FITNESS FUSION”

Submitted in partial fulfilment for the award of degree(18EC185)

BACHELOR OF ENGINEERING IN ELECTRONICS AND COMMUNICATION ENGINEERING

Submitted by:

NAME: RISHABH JAISWAL

USN: 1BY20EC136



Conducted at
VARCONS TECHNOLOGIES



BMS INSTITUTE OF TECHNOLOGY AND MANAGEMENT

Electronics And Communication Engineering

Visvesvaraya Technological University, Belagavi

Bangalore, Karnataka

BMS INSTITUTE OF TECHNOLOGY AND MANAGEMENT

Electronics And Communication Engineering

Visvesvaraya Technological University, Belagavi
Bangalore, Karnataka



CERTIFICATE

This is to certify that the Internship titled “**Fitness Fusion**” carried out by **Mr. Rishabh Jaiswal**, a bonafide student of BMS Institute of Technology and Management, in partial fulfillment for the award of **Bachelor of Engineering**, in **Electronics and Communication Engineering** under Visvesvaraya Technological University, Belagavi, during the year 2022-2023. It is certified that all corrections/suggestions indicated have been incorporated in the report.

The project report has been approved as it satisfies the academic requirements in respect of Internship prescribed for the course Internship / Professional Practice (18ECI85)

Signature of Guide

Signature of HOD

Signature of Principal

External Viva:

Name of the Examiner

Signature with Date

1) _____

2) _____

D E C L A R A T I O N

I, **Rishabh Jaiswal**, final year student of Electronics and Communication Engineering, BMS Institute of Technology and Management, declare that the Internship has been successfully completed, in **VARCONS TECHNOLOGIES**. This report is submitted in partial fulfillment of the requirements for award of Bachelor Degree in Electronics and Communication Engineering, during the academic year 2023-2024.

Date : 12 -Aug -2023

:

Place : Bangalore

USN : 1BY20EC136

NAME : Rishabh Jaiswal

OFFER LETTER PROVIDED BY THE COMPANY



Date: 11th August, 2023

Name: **Rishabh Jaiswal**

USN: **1BY20EC136**

Placement ID: **1408AUGB3194**

Dear Student,

We would like to congratulate you on being selected for the **Full Stack Web Development** Internship position with **Varcons Technologies**, effective Start Date **11th August, 2023**, All of us are excited about this opportunity provided to you!

This internship is viewed as being an educational opportunity for you, rather than a part-time job. As such, your internship will include training/orientation and focus primarily on learning and developing new skills and gaining a deeper understanding of concepts of **Full Stack Web Development** through hands-on application of the knowledge you learn while you train with the senior developers. You will be bound to follow the rules and regulations of the company during your internship duration.

Again, congratulations and we look forward to working with you!

Sincerely,

Spoorthi H C

Director

VARCONS TECHNOLOGIES

213, 2nd Floor, 18 M G Road, Ulsoor,

Bangalore-560001

A C K N O W L E D G E M E N T

This Internship is a result of accumulated guidance, direction and support of several important persons. We take this opportunity to express our gratitude to all who have helped us to complete the Internship.

We express our sincere thanks to our Principal, for providing usadequate facilities to undertake this Internship.

We would like to thank our Head of Dept, for providing us an opportunity to carry out Internship and for his valuable guidance and support.

We express our deep and profound gratitude to our guide, Assistant/Associate Prof, for her keen interest and encouragement at every step in completing the Internship.

We would like to thank all the faculty members of our department for the support extended during the course of Internship.

We would like to thank the non-teaching members of our dept, for helping us during the Internship.

Last but not the least, we would like to thank our parents and friends without whose constant help, the completion of Internship would have not been possible.

RISHABH JAISWAL

1BY20EC136

ABSTRACT

The purpose of Gym Website is to automate the existing manual system by the help of computerized equipments and full-fledged computer software, fulfilling their requirements, so that their valuable data/information can be stored for a longer period with easy accessing and manipulation of the same. The required software and hardware are easily available and easy to work with.

Gym Website, as described above, can lead to error free, secure, reliable and fast management system. It can assist the user to concentrate on their other activities rather to concentrate on the record keeping. Thus it will help organization in better utilization of resources. The organization can maintain computerized records without redundant entries. That means that one need not be distracted by information that is not relevant, while being able to reach the information.

The aim is to automate its existing manual system by the help of computerized equipments and full-fledged computer software, fulfilling their requirements, so that their valuable data/information can be stored for a longer period with easy accessing and manipulation of the same. Basically the project describes how to manage for good performance and better services for the clients.

TABLE OF CONTENTS

Sl no	Description	Page no
1	Company Profile	8
2	About the Company	9-11
3	Introduction	12-13
4	System Analysis	14-15
5	Requirement Analysis	16-17
6	Design Analysis	18-20
7	Implementation	21-23
8	Snapshots	24-26
9	Conclusion	27
10	References	28

CHAPTER 1

COMPANY PROFILE

A Brief History of Varcons

Varcons, was incorporated with a goal "To provide high quality and optimal Technological Solutions to business requirements of our clients". Every business is a different and has a unique business model and so are the technological requirements. They understand this and hence the solutions provided to these requirements are different as well. They focus on clients requirements and provide them with tailor made technological solutions. They also understand that Reach of their Product to its targeted market or the automation of the existing process into e-client and simple process are the key features that our clients desire from Technological Solution they are looking for and these are the features that we focus on while designing the solutions for their clients.

Varcons is a Technology Organization providing solutions for all web design and development, MYSQL, PYTHON Programming, HTML, CSS, ASP.NET and LINQ. Meeting the ever increasing automation requirements, Sarvamoola Software Services. specialize in ERP, Connectivity, SEO Services, Conference Management, effective webpromotion and tailor-made software products, designing solutions best suiting clients requirements.

Varcons, strive to be the front runner in creativity and innovation in software development through their well-researched expertise and establish it as an out of the box software development company in Bangalore, India. As a software development company, they translate this software development expertise into value for their customers through their professional solutions.

They understand that the best desired output can be achieved only by understanding the clients demand better. Varcons Technologies work with their clients and help them to define their exact solution requirement. Sometimes even they wonder that they have completely redefined their solution or new application requirement during the brainstorming session, and here they position themselves as an IT solutions consulting group comprising of high caliber consultants.

They believe that Technology when used properly can help any business to scale and achieve new heights of success. It helps Improve its efficiency, profitability, reliability; to put it in one sentence "Technology helps you to Delight your Customers" and that is what we want to achieve.

CHAPTER 2

ABOUT THE COMPANY

Varcons is a Technology Organization providing solutions for all web design and development, MYSQL, PYTHON Programming, HTML, CSS, ASP.NET and LINQ. Meeting the ever increasing automation requirements, Varcons Technologies specialize in ERP, Connectivity, SEO Services, Conference Management, effective webpromotion and tailor-made software products, designing solutions best suiting clients requirements. The organization where they have a right mix of professionals as a stakeholders to help us serve our clients with best of our capability and with at par industry standards. They have young, enthusiastic, passionate and creative Professionals to develop technological innovations in the field of Mobile technologies, Web applications as well as Business and Enterprise solution. Motto of our organization is to “Collaborate with our clients to provide them with best Technological solution hence creating Good Present and Better Future for our client which will bring a cascading a positive effect in their business shape as well”. Providing a Complete suite of technical solutions is not just our tag line, it is Our Vision for Our Clients and for Us, We strive hard to achieve it.

Products of Company

Android Apps

It is the process by which new applications are created for devices running the Android operating system. Applications are usually developed in Java (and/or Kotlin; or other such option) programming language using the Android software development kit (SDK), but other development environments are also available, some such as Kotlin support the exact same Android APIs (and bytecode), while others such as Go have restricted API access.

The Android software development kit includes a comprehensive set of development tools. These include a debugger, libraries, a handset emulator based on QEMU, documentation, sample code, and tutorials. Currently supported development platforms include computers running Linux (any modern desktop Linux distribution), Mac OS X 10.5.8 or later, and Windows 7 or later. As of March 2015, the SDK is not available on Android itself, but software development is possible by using specialized Android applications.

Web Application

It is a client-server computer program in which the client (including the user interface and client-side logic) runs in a web browser. Common web applications include web mail, online

retail sales, online auctions, wikis, instant messaging services and many other functions. web applications use web documents written in a standard format such as HTML and JavaScript, which are supported by a variety of web browsers. Web applications can be considered as a specific variant of client-server software where the client software is downloaded to the client machine when visiting the relevant web page, using standard procedures such as HTTP. The Client web software updates may happen each time the web page is visited. During the session, the web browser interprets and displays the pages, and acts as the universal client for any web application. The use of web application frameworks can often reduce the number of errors in a program, both by making the code simpler, and by allowing one team to concentrate on the framework while another focuses on a specified use case. In applications which are exposed to constant hacking attempts on the Internet, security-related problems can be caused by errors in the program.

Frameworks can also promote the use of best practices such as GET after POST. There are some who view a web application as a two-tier architecture. This can be a “smart” client that performs all the work and queries a “dumb” server, or a “dumb” client that relies on a “smart” server. The client would handle the presentation tier, the server would have the database (storage tier), and the business logic (application tier) would be on one of them or on both. While this increases the scalability of the applications and separates the display and the database, it still doesn’t allow for true specialization of layers, so most applications will outgrow this model. An emerging strategy for application software companies is to provide web access to software previously distributed as local applications. Depending on the type of application, it may require the development of an entirely different browser-based interface, or merely adapting an existing application to use different presentation technology. These programs allow the user to pay a monthly or yearly fee for use of a software application without having to install it on a local hard drive. A company which follows this strategy is known as an application service provider (ASP), and ASPs are currently receiving much attention in the software industry.

Security breaches on these kinds of applications are a major concern because it can involve both enterprise information and private customer data. Protecting these assets is an important part of any web application and there are some key operational areas that must be included in the development process. This includes processes for authentication, authorization, asset handling, input, and logging and auditing. Building security into the applications from the beginning can be more effective and less disruptive in the long run.

Web design

It encompasses many different skills and disciplines in the production and maintenance of websites. The different areas of web design include web graphic design; interface design; authoring, including standardized code and proprietary software; user experience design; and

search engine optimization. The term web design is normally used to describe the design process relating to the front-end (client side) design of a website including writing mark up. Web design partially overlaps web engineering in the broader scope of web development. Web designers are expected to have an awareness of usability and if their role involves creating mark up then they are also expected to be up to date with web accessibility guidelines. Web design partially overlaps web engineering in the broader scope of web development.

Departments and services offered

Varcons plays an essential role as an institute, the level of education, development of student's skills are based on their trainers. If you do not have a good mentor then you may lag in many things from others and that is why we at Varcons Technologies gives you the facility of skilled employees so that you do not feel unsecured about the academics. Personality development and academic status are some of those things which lie on mentor's hands. If you are trained well then you can do well in your future and knowing its importance of Varcons Technologies always tries to give you the best.

They have a great team of skilled mentors who are always ready to direct their trainees in the best possible way they can and to ensure the skills of mentors we held many skill development programs as well so that each and every mentor can develop their own skills with the demands of the companies so that they can prepare a complete packaged trainee.

Services provided by the Company

- Core Java and Advanced Java
- Web services and development
- Dot Net Framework
- Python
- Selenium Testing
- Conference / Event Management Service
- Academic Project Guidance
- On The Job Training
- Software Training

CHAPTER 3

INTRODUCTION

Introduction to Web Apps

Web applications are similar to the traditional applications you'd install on your Information, such as Microsoft Office. They are able to perform the same kinds of tasks, they look the same and they feel the same but there is one key difference - the application itself is not installed on your phone or Information, but lives in the cloud. Web apps are not new, but it used to be that they were often unable to compete with more traditional applications for business critical functions or where rich user interaction was required. This is no longer the case. With the power of modern web technologies, we are able to design and build performing, secure, and feature rich applications that live in the cloud and bring with them a huge number of benefits.

1. They can be accessed from anywhere.

- Because web applications are built with web technologies and they run in a web browser Internet Explorer, Google Chrome, Mozilla Firefox – this allows them to be accessed from every web enabled tool. As long as you have an internet connection you can use them.
- It allows for remote working, it allows for rapid publishing of content, it allows for real time collaboration between teams. If you have web access, you have the ability to access your business tools.

2. They are cost effective.

- Web applications are cheaper to produce and maintain than traditional applications. No matter how many platforms your business uses (Mac, Linux, Windows) web application build can be used across them all.

3. They benefit from more rapid update cycles.

- A huge benefit of web applications is that when an update is released, all of your users are immediately using that version. This doesn't happen with installed applications, especially in large organizations with IT policies that restrict administrator access.

4. They are secure.

- Web developers have had to become experts in security – the web is a platform designed to share everything with everyone! As such, the types and levels of security included in web applications are often far greater than those seen in traditional applications.

They also benefit from the ability to launch updates in real-time – the application on the servers is the application people are using. The applications on people's laptops however is the version last installed. And when those laptops get left on a train it's not a concern, as nothing is stored locally.

5. They enable more computing with fewer Information.

- Web applications push all of the hard work to the servers, and act as intermediaries between the user interface and the calculations happening behind the scenes. This means you can accomplish terrifyingly complex work on a tablet, or your phone.
- We've built web applications that allow people to understand the complex relationships between 250,000 pieces of art on their phones, and applications that run the business systems of one of the largest solar energy providers in the world. Often these products are not financially viable to build using traditional application processes.

Problem Statement as mentioned in the proposal

Develop an application which facilitates creation of web pages having a need to install any HTML editor based software and also which can be used by any novice user (no HTML knowledge needed) that is developing web pages on the online. This module is designed to reduce the process involved in managing the activity of customers and business where the business can sell their services and the customers can buy those.

CHAPTER 4

SYSTEM ANALYSIS

1. Existing System

- In computer system the person has to fill the various forms & number of copies of the forms can be easily generated at a time.
- In computer system, it is not necessary to create the manifest but we can directly print it, which saves our time.
- To assist the staff in capturing the effort spent on their respective working areas.
- To utilize resources in an efficient manner by increasing their productivity through automation.
- The system generates types of information that can be used for various purposes.
- It satisfy the user requirement
- Be easy to understand by the user and operator
- Be easy to operate
- Have a good user interface
- Be expandable
- Delivered on schedule within the budget

2. Proposed System

- System needs store information about new entry of Gym.
- System needs to help the internal staff to keep information of Trainer and find them as per various queries.
- System need to maintain quantity record.
- System need to keep the record of Memeber.
- System need to update and delete the record.
- System also needs a search area.
- It also needs a security system to prevent data.

3. Objective of the System

Objective of Project on Gym Website:

The main objective of the Project on Gym Website is to manage the details of Gym, Trainer, Memeber, Facility, Fitness Class. It manages all the information about Gym, Time Slot, Fitness Class, Gym. The project is totally built at administrative end and thus only the administrator is guaranteed the access. The purpose of the project is to build an application program to reduce the manual work for managing the Gym, Trainer, Time Slot, Memeber. It tracks all the details about the Memeber, Facility, Fitness Class.

CHAPTER 5

REQUIREMENT ANALYSIS

Hardware Requirement Specification

- MySQL
- NODE JS
- Notepad++ Editor
- Processor: Intel core i5 processor
- Memory: 15.6 GB
- Hard Disk: 40 GB

Software Requirement Specification

A] Functional Requirements

- Provides the searching facilities based on various factors. Such as Gym, Member, Facility, Fitness Class
- Gym Website also manage the Time Slot details online for Facility details, Fitness Class details, Gym.
- It tracks all the information of Trainer, Time Slot, Facility etc
- Manage the information of Trainer
- Shows the information and description of the Gym, Memeber
- To increase efficiency of managing the Gym, Trainer
- It deals with monitoring the information and transactions of Facility.
- Manage the information of Gym
- Editing, adding and updating of Records is improved which results in proper resource management of Gym data.
- Manage the information of Facility
- Integration of all records of Fitness Class.

B] Non-Functional Requirements

- **Availability**

The online registration system shall permit backing up of the registration database while other registration activities are going on.

- **Accessibility**

The system shall be accessible by people with specific vision needs to the extent that a user shall be able to display whole user interface in a larger font without truncating displayed text or other values.

- **Security**

The access permissions for system data may only be changed by the system's data administrator. Passwords shall never be viewable at the point of entry or any other time.

CHAPTER 6

DESIGN ANALYSIS

In this phase, a logical system is built which fulfils the given requirements. Design phase of software development deals with transforming the clients's requirements into a logically working system. Normally, design is performed in the following in the following two steps:

1. Primary Design Phase:

In this phase, the system is designed at block level. The blocks are created on the basis of analysis done in the problem identification phase. Different blocks are created for different functions emphasis is put on minimising the information flow between blocks. Thus, all activities which require more interaction are kept in one block.

2. Secondary Design Phase:

In the secondary phase the detailed design of every block is performed.

The general tasks involved in the design process are the following:

1. Design various blocks for overall system processes.
2. Design smaller, compact and workable modules in each block.
3. Design various database structures.
4. Specify details of programs to achieve desired functionality.
5. Design the form of inputs, and outputs of the system.
6. Perform documentation of the design.
7. System reviews.

User Interface Design

User Interface Design is concerned with the dialogue between a user and the computer. It is concerned with everything from starting the system or logging into the system to the eventually presentation of desired inputs and outputs. The overall flow of screens and messages is called a dialogue.

The following steps are various guidelines for User Interface Design:

1. The system user should always be aware of what to do next.
2. The screen should be formatted so that various types of information, instructions and messages always appear in the same general display area.

3. Message, instructions or information should be displayed long enough to allow the system user to read them.
4. Use display attributes sparingly.
5. Default values for fields and answers to be entered by the user should be specified.
6. A user should not be allowed to proceed without correcting an error.
7. The system user should never get an operating system message or fatal error.

Preliminary Product Description:

The first step in the system development life cycle is the preliminary investigation to determine the feasibility of the system. The purpose of the preliminary investigation is to evaluate project requests. It is not a design study nor does it include the collection of details to describe the business system in all respect. Rather, it is the collecting of information that helps committee members to evaluate the merits of the project request and make an informed judgment about the feasibility of the proposed project.

Analysts working on the preliminary investigation should accomplish the following objectives:

- Clarify and understand the project request
- Determine the size of the project.
- Assess costs and benefits of alternative approaches.
- Determine the technical and operational feasibility of alternative approaches.
- Report the findings to management, with recommendations outlining the acceptance or rejection of the proposal.

• Benefit to Organization

The organization will obviously be able to gain benefits such as savings in operating cost, reduction in paperwork, better utilization of human resources and more presentable image increasing goodwill.

• The Initial Cost

The initial cost of setting up the system will include the cost of hardware software (OS, add-on software, utilities) & labour (setup & maintenance). The same has to bear by the organization.

• Running Cost

Besides, the initial cost the long term cost will include the running cost for the system including the AMC, stationary charges, cost for human resources, cost for

update/renewal of various related software.

• **Need for Training**

The users along with the administrator need to be trained at the time of implementation of the system for smooth running of the system. The client will provide the training site.

We talked to the management people who were managing a the financial issues of the center, the staff who were keeping the records in lots of registers and the reporting manager regarding their existing system, their requirements and their expectations from the new proposed system. Then, we did the system study of the entire system based on their requirements and the additional features they wanted to incorporate in this system.

Reliable, accurate and secure data was also considered to be a complex task without this proposed system. Because there was no such record for keeping track of all the activities, which was done by the Gym Website on the daily basis.

The new system proposed and then developed by me will ease the task of the organization in consideration. It will be helpful in generating the required reports by the staff, which will help them to track their progress and services.

Thus, it will ease the task of Management to a great extent as all the major activities to be performed, are computerized through this system

CHAPTER 7

IMPLEMENTATION

Implementation Methodology:

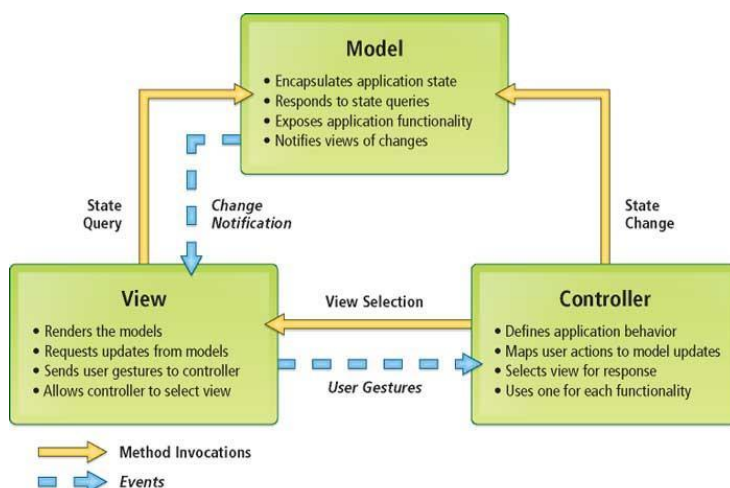
Model View Controller or MVC as it is popularly called, is a software design pattern for developing web applications. A Model View Controller pattern is made up of the following three parts:

- **Model** - The lowest level of the pattern which is responsible for maintaining data.
- **View** - This is responsible for displaying all or a portion of the data to the user.
- **Controller** - Software Code that controls the interactions between the Model and View.

MVC is popular as it isolates the application logic from the user interface layer and supports separation of concerns. Here the Controller receives all requests for the application and then works with the Model to prepare any data needed by the View. The View then uses the data prepared by the Controller to generate a final presentable response. The MVC abstraction can be graphically represented as follows.

MVC (Model View Controller Flow) Diagram

DATA FLOW DIAGRAMS



Project Planning:

Software project plan can be viewed as the following:

- 1) **Within the organization:** How the project is to be implemented? What are various constraints (time, cost, staff)? What is market strategy?
- 2) **With respect to the customer:** Weekly or timely meetings with the customer

with presentation on status reports. Customers feedback is also taken and further modification and developments are done. Project milestones and deliverables are also presented to the customer.

For a successful software project, the following steps can be followed:

- Select a project
 - Identifying project's aims and objectives
 - Understanding requirements and specification
 - Methods of analysis, design and implementation
 - Testing techniques
 - Documentation
- Project milestones and deliverables
- Budget allocation
 - Exceeding limits within control
- Project Estimates
 - Cost
 - Time
 - Size of code
- Duration
- Resource Allocation
 - Hardware
 - Software
 - Previous relevant project information
 - Digital Library
- Risk Management
 - Risk avoidance
 - Risk detection

Implementation is the stage where the theoretical design is turned into a working system. The most crucial stage in achieving a new successful system and in giving confidence on the new system for the users that it will work efficiently and effectively.

The system can be implemented only after thorough testing is done and if it is found to work according to the specification. It involves careful planning, investigation of the current

system and its constraints on implementation, design of methods to achieve the change over and an evaluation of change over methods as a part from planning.

Two major tasks of preparing the implementation are education and training of the users and testing of the system. The more complex the system being implemented, the more involved will be the system analysis and design effort required just for implementation.

The implementation phase comprises of several activities. The required hardware and software acquisition is carried out. The system may require some software to be developed. For this, programs are written and tested. The user then changes over to his new fully tested system and the old system is discontinued.

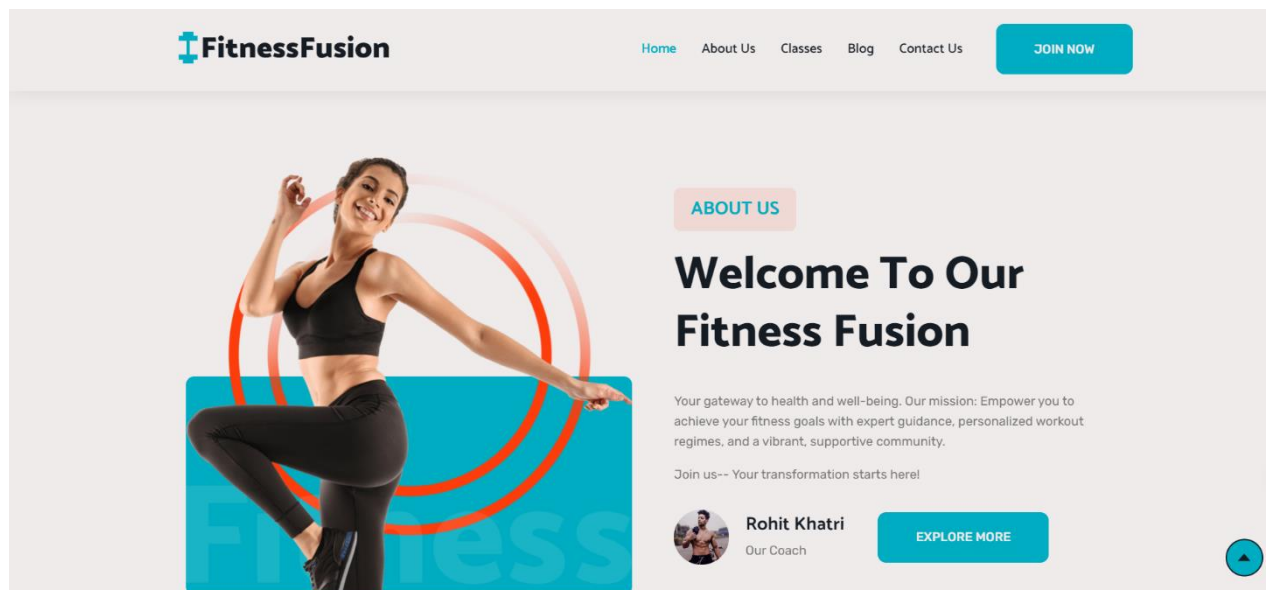
TESTING

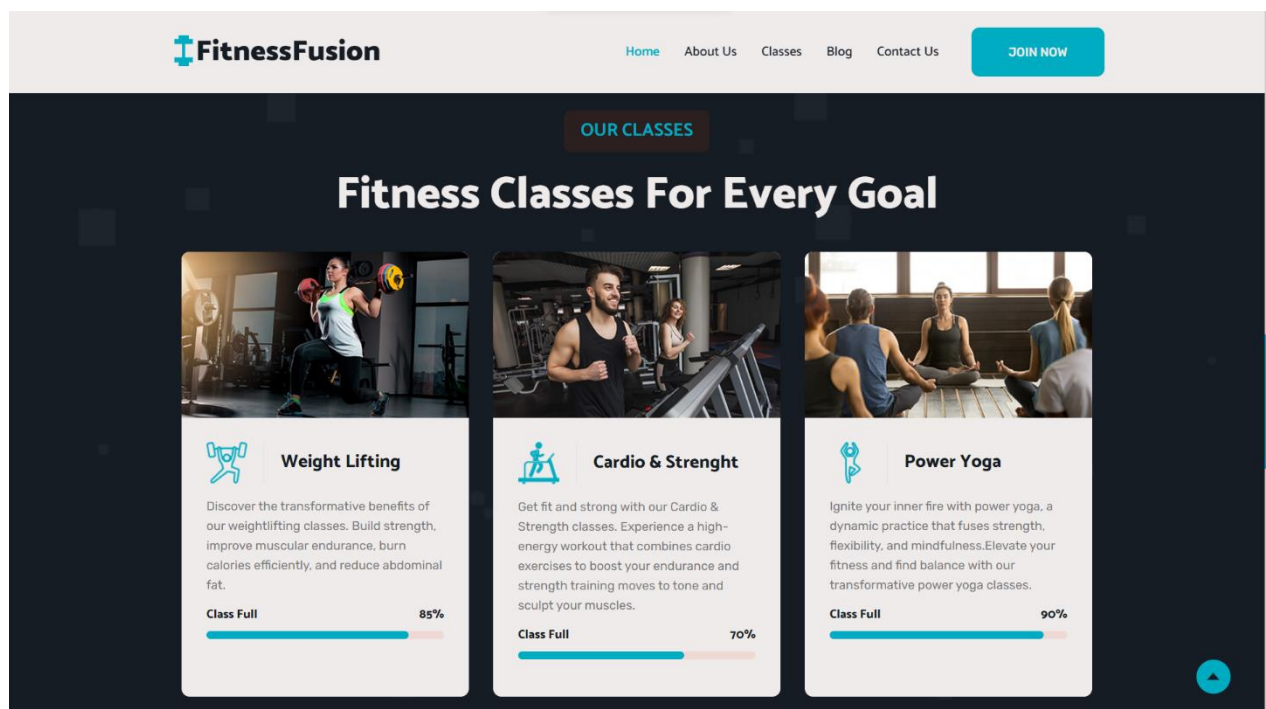
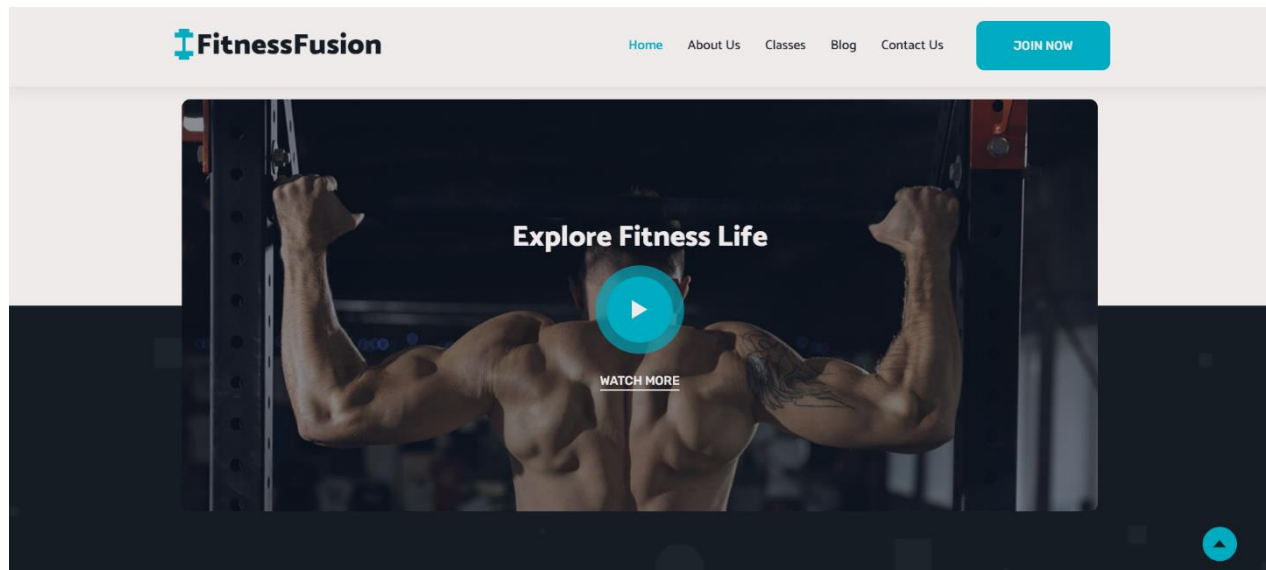
The testing phase is an important part of software development. It is the Information zed system will help in automate process of finding errors and missing operations and also a complete verification to determine whether the objectives are met and the user requirements are satisfied. Software testing is carried out in three steps:

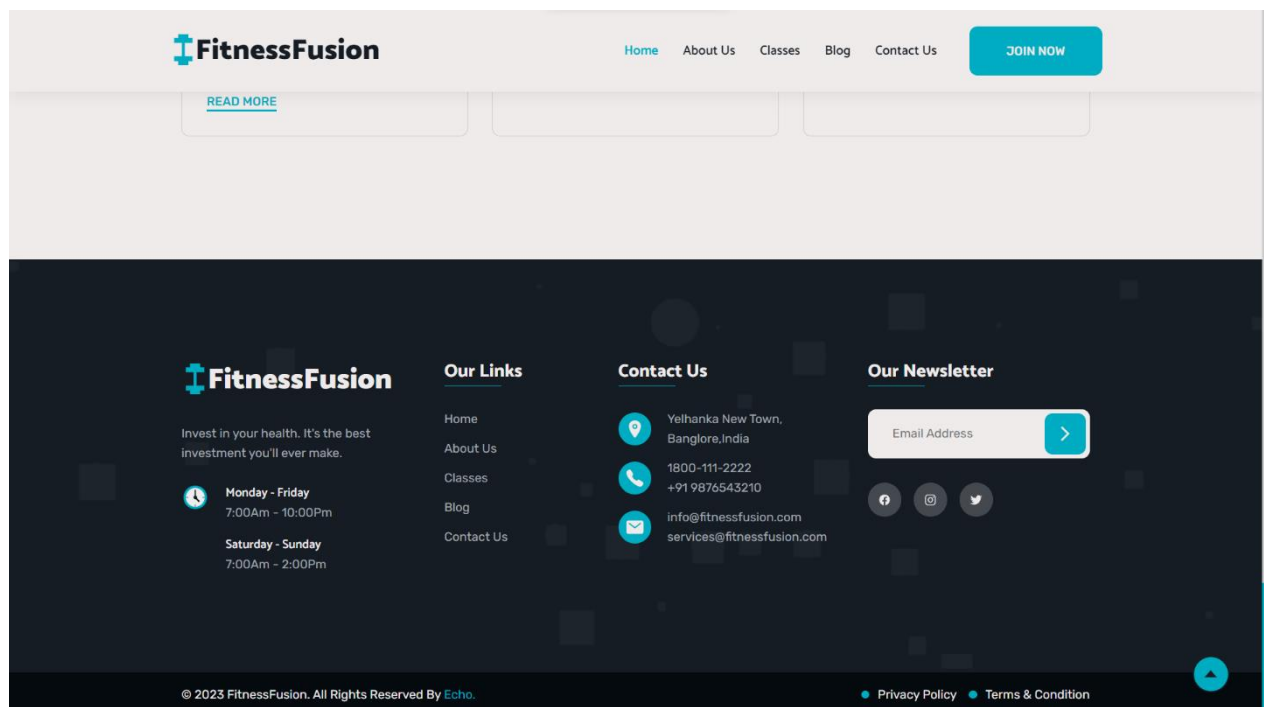
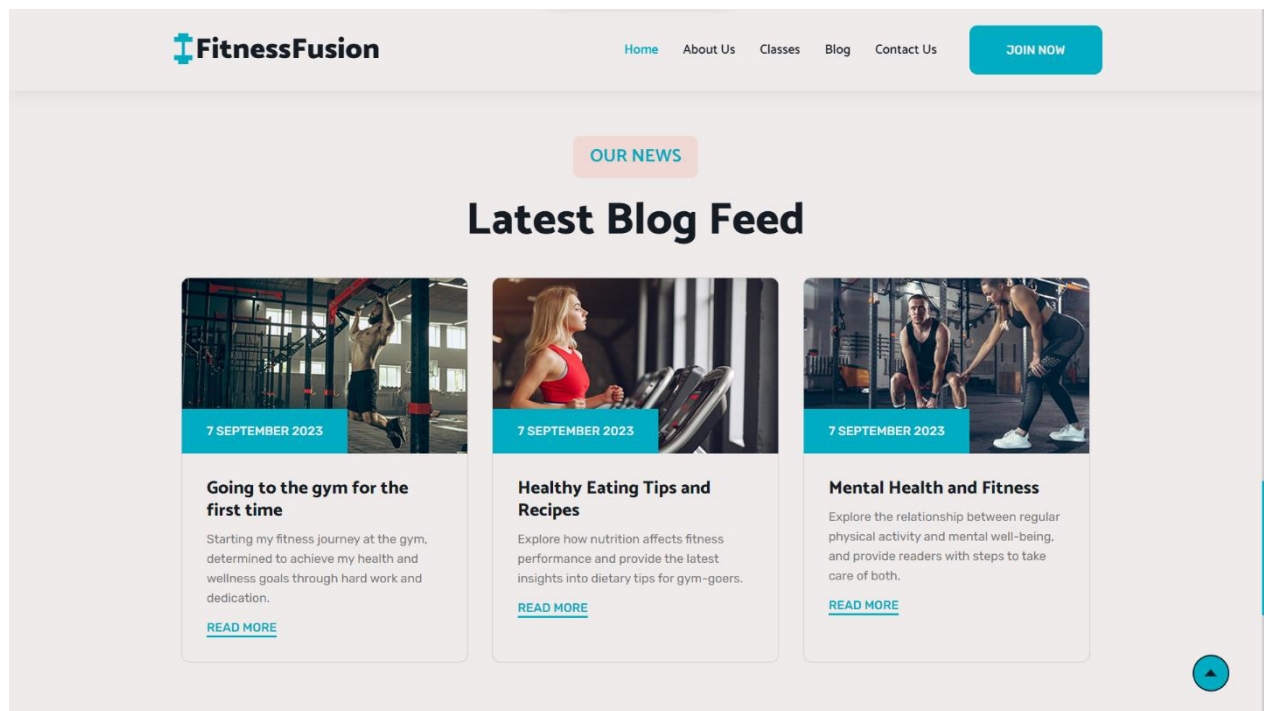
1. The first includes unit testing, where in each module is tested to provide its correctness, validity and also determine any missing operations and to verify whether the objectives have been met. Errors are noted down and corrected immediately.
2. Unit testing is the important and major part of the project. So errors are rectified easily in particular module and program clarity is increased. In this project entire system is divided into several modules and is developed individually. So unit testing is conducted to individual modules.
3. The second step includes Integration testing. It need not be the case, the software whose modules when run individually and showing perfect results, will also show perfect results when run as a whole.

CHAPTER 8

SNAPSHOTS







CHAPTER 9

CONCLUSION

The package was designed in such a way that future modifications can be done easily. The following conclusions can be deduced from the development of the project:

- ❖ Automation of the entire system improves the efficiency
- ❖ It provides a friendly graphical user interface which proves to be better when compared to the existing system.
- ❖ It gives appropriate access to the authorized users depending on their permissions.
- ❖ It effectively overcomes the delay in communications.
- ❖ Updating of information becomes so easier
- ❖ System security, data security and reliability are the striking features.
- ❖ The System has adequate scope for modification in future if it is necessary.

8. REFERENCES

- Google for problem solving
- <http://www.javaworld.com/javaworld/jw-01-1998/jw-01-Credentialreview.html>
- Database Programming with JDBC and Java by O'Reilly
- Head First Java 2nd Edition
- <http://www.jdbc-tutorial.com/>
- Java and Software Design Concepts by Apress
- <https://www.tutorialspoint.com/java/>
- <http://www.javatpoint.com/java-tutorial>
- <https://docs.oracle.com/javase/tutorial/>
- <http://www.wampserver.com/en/>
- <http://www.JSP.net/>
- <http://www.tutorialspoint.com/mysql/>
- <http://d.apache.org/docs/2.0/misc/tutorials.html>