

Credit Card Customer Report

Q2

Q3

Q1

Q4

Week Start Date

All

55.32M

Total Revenue

7.84M

Total Interest Earned By ...

3.19

Customer Satisfaction Score

576M

Total Income

Blue

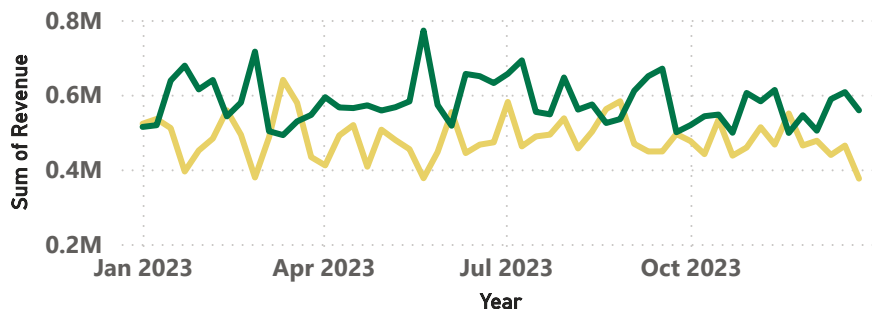
9.21K

Sil...

0.64K

Customer Job	Income Group	Sum of Revenue	Sum of Income
Blue-collar	high income	31,03,211.12	39211488
Businessman	high income	1,43,22,887.86	159332091
Govt	high income	44,72,443.76	55299137
Retirees	high income	19,73,325.82	25449233
Selfemployed	high income	21,50,846.84	27209615
Total		5,53,15,410.23	575914439

Sum of Revenue by Year, Quarter, Month, Day and Gender



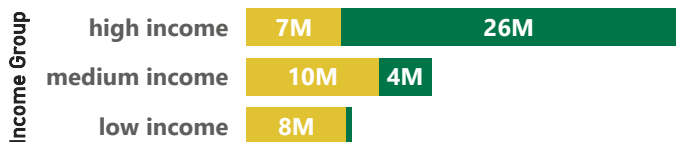
Swipe

Chip

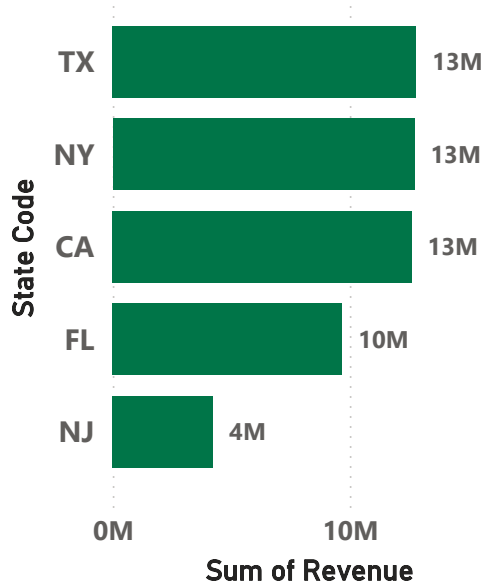
Sum of Revenue by d_Gender



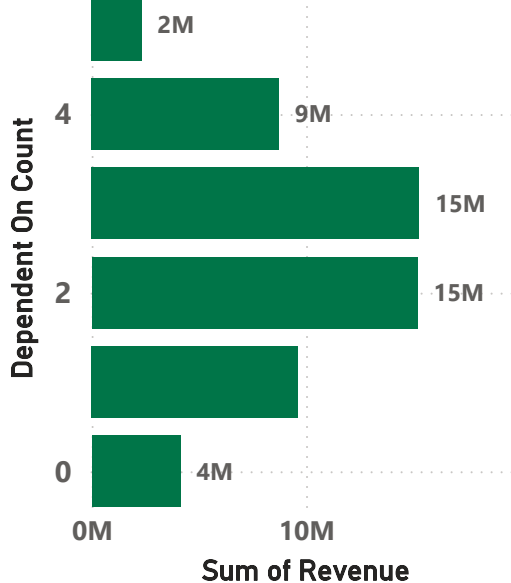
Revenue by Income Group and Gender



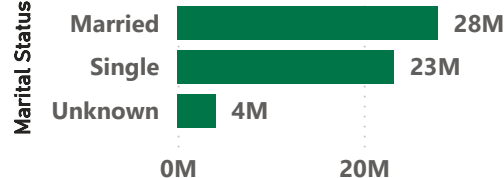
Sum of Revenue by State



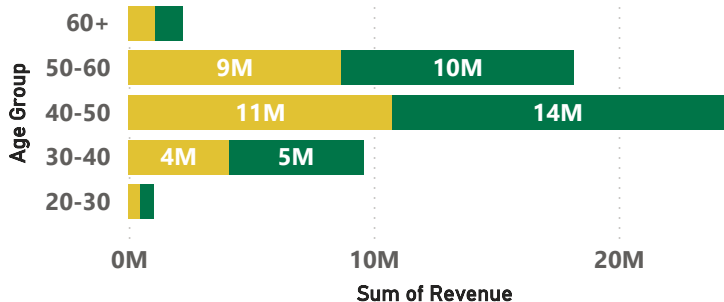
Revenue by Dependent Count



Revenue by Marital Status



Revenue by Age Group and Gender



Revenue by Education Level

