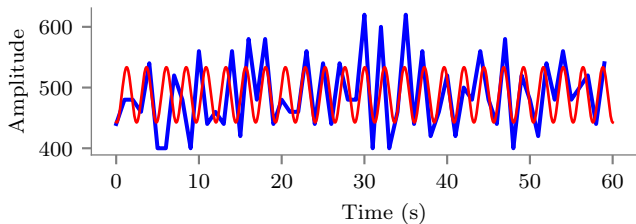


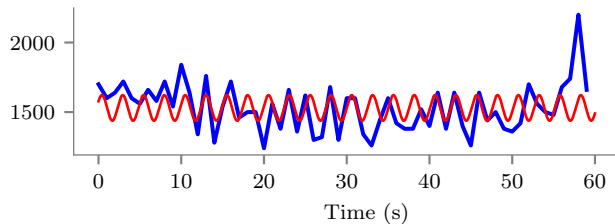
— Raw CO₂ Data — Sine Fit □ Exhalations

Frequency = 0.42, Breathing Rate = 25.0



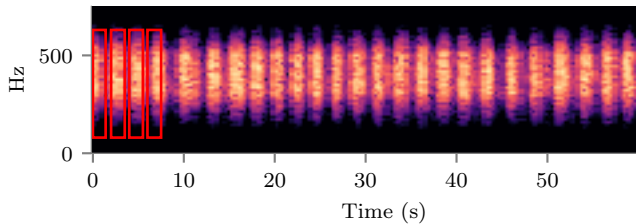
(A)

Frequency = 0.40, Breathing Rate = 23.0



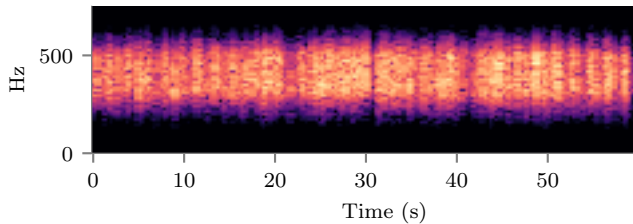
(B)

Spectrogram of a audio signal
with discernable exhalations
(First four exhalations are marked)



(C)

Spectrogram of a audio signal
where exhalations are not discernable



(D)