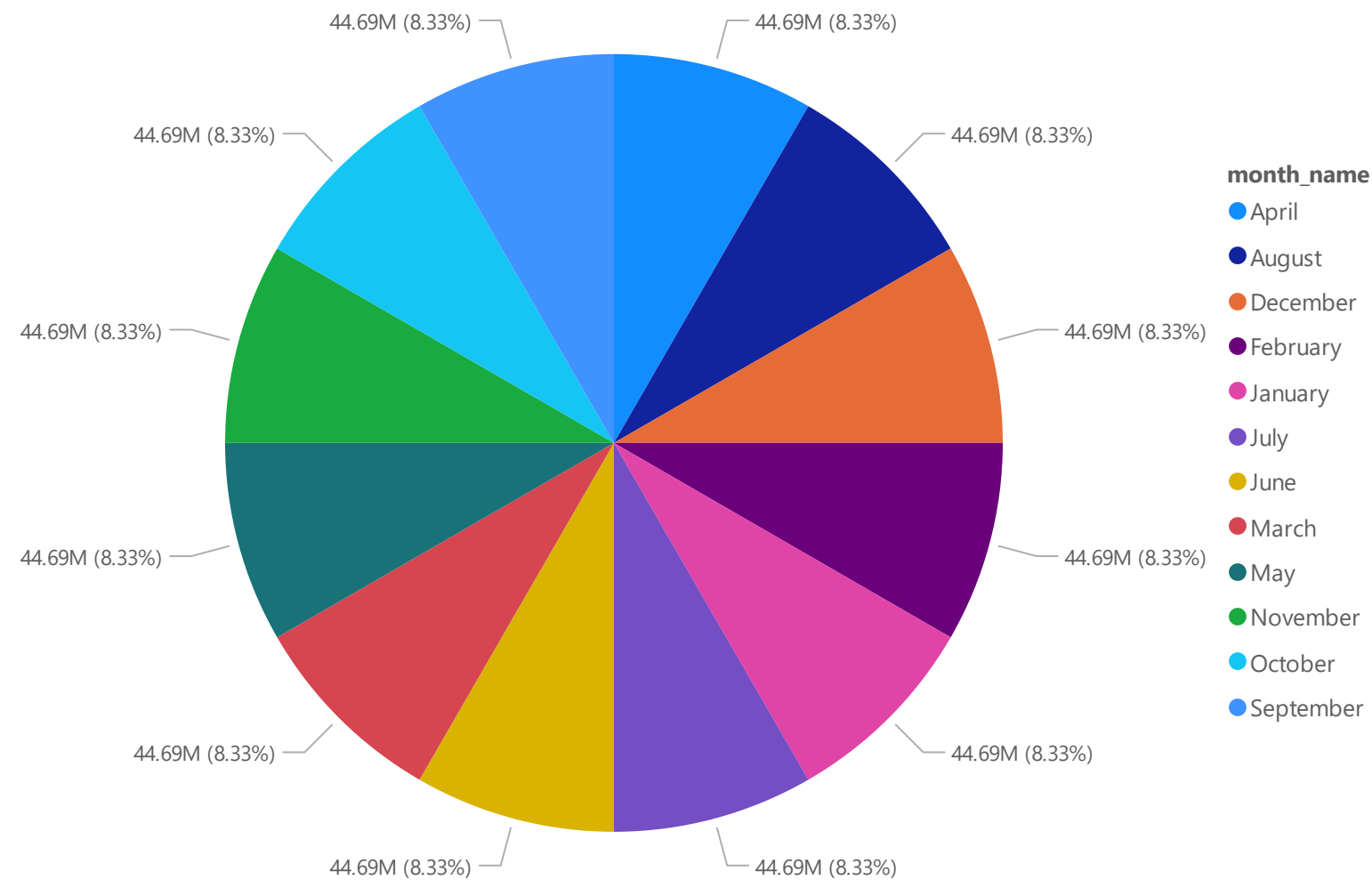


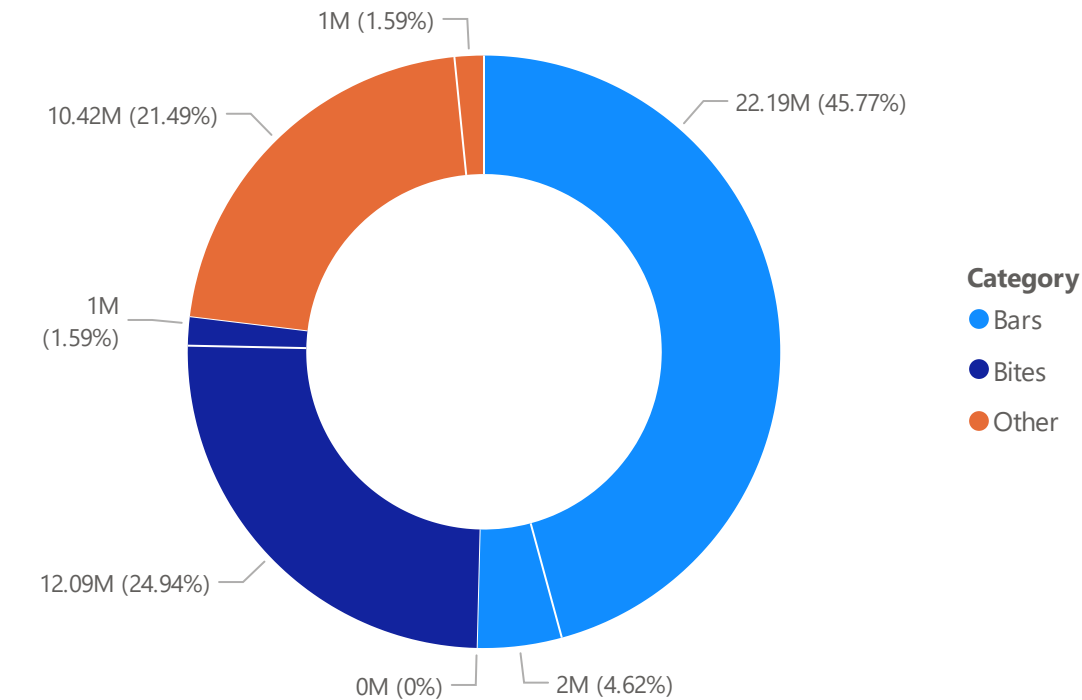
Sum of Amount by month\_name



month_name	Sum of Amount
April	4,46,92,389.00
August	4,46,92,389.00
December	4,46,92,389.00
February	4,46,92,389.00
January	4,46,92,389.00
July	4,46,92,389.00
June	4,46,92,389.00
March	4,46,92,389.00
May	4,46,92,389.00
November	4,46,92,389.00
October	4,46,92,389.00
September	4,46,92,389.00
Total	4,46,92,389.00

Team	Sum of Amount	Sum of Boxes	Category	Product
Delish	31,46,692.50	410814	Bars	85% Dark Bars
Delish	28,46,004.75	143680	Bars	99% Dark & Pure
Delish	21,57,543.00	321149	Bars	Mint Chip Choco
Delish	32,83,098.75	480157	Bars	Raspberry Choco
Delish	7,13,364.75	27667	Bites	Eclairs
Delish	23,19,192.00	89457	Other	Drinking Coco
Delish	18,13,655.25	114599	Other	White Choc
Jucies	20,20,992.75	232395	Bars	Caramel Stuffed Bars
Jucies	6,55,830.00	31885	Bars	Orange Choco
Jucies	18,35,129.25	187482	Bars	Smooth Silky Salty
Jucies	12,61,723.50	47042	Bites	70% Dark Bites
Jucies	29,81,648.25	214547	Bites	Spicy Special Slims
Jucies	34,95,795.75	393313	Other	Manuka Honey Choco
Jucies	27,87,086.25	175698	Other	Organic Choco Syrup
Tempo	18,10,901.25	203282	Bites	Choco Coated Almonds
Tempo	37,45,316.25	188698	Bites	Peanut Butter Cubes
Yummies	5,79,559.50	53553	Bars	Almond Choco
Yummies	9,95,901.75	53512	Bars	Baker's Choco Chips
Yummies	23,73,918.75	160126	Bars	Fruit & Nut Bars
Yummies	22,93,260.75	165889	Bars	Milk Bars
Yummies	3,80,517.75	25443	Bites	50% Dark Bites
Yummies	11,95,256.25	63614	Bites	After Nines
Total	4,46,92,389.00	3784002		

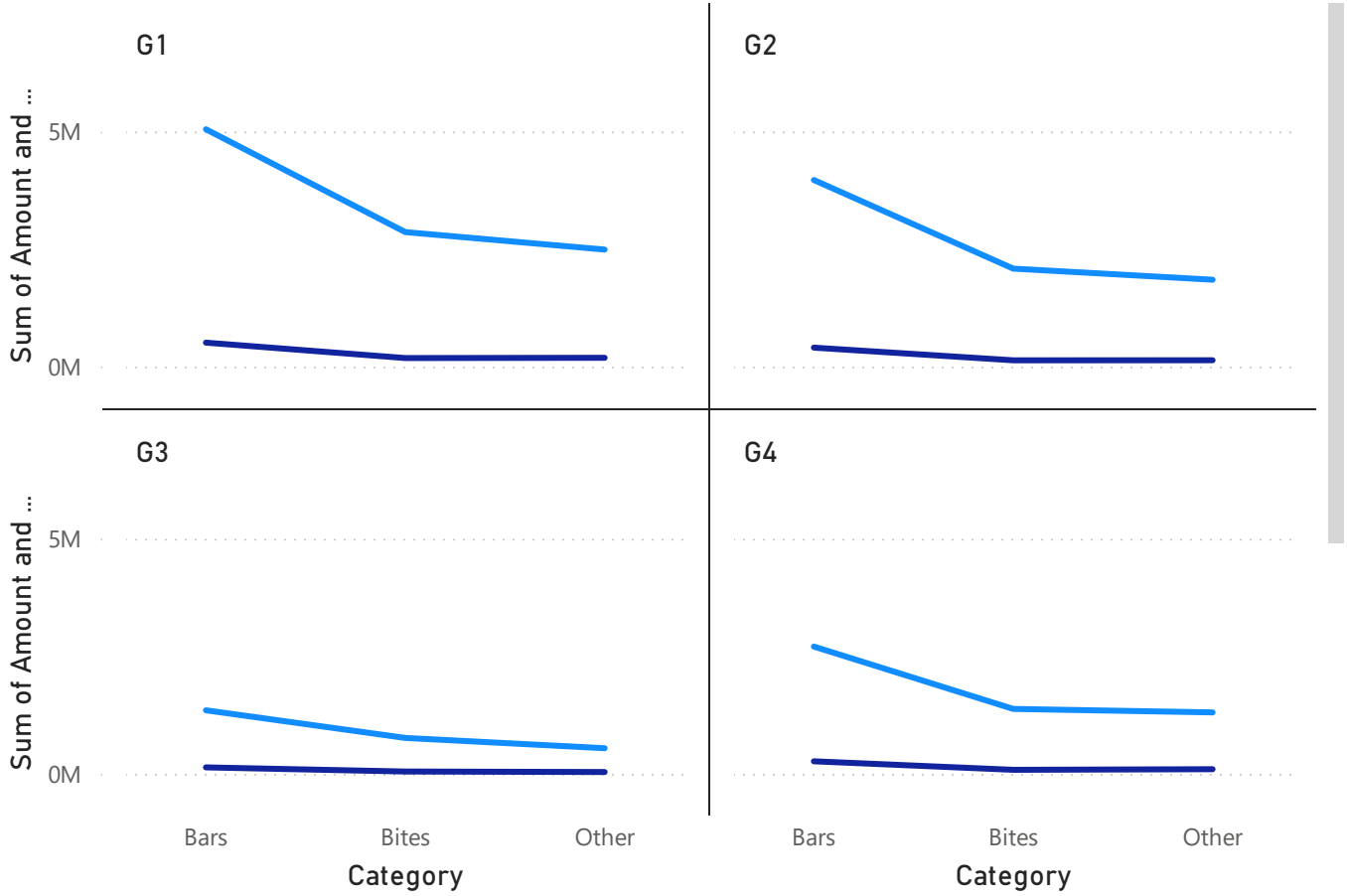
Sum of Amount, Sum of Boxes and Sum of Cost\_per\_box by Category



Sum of Amount	Sum of Boxes	GID	Category
50,46,513.75	508191	G1	Bars
28,59,444.00	180539	G1	Bites
24,87,719.25	185992	G1	Other
39,67,078.50	401991	G2	Bars
20,82,539.25	132588	G2	Bites
18,46,631.25	134229	G2	Other
13,51,005.75	136976	G3	Bars
7,63,141.50	48685	G3	Bites
5,44,455.00	38195	G3	Other
27,06,383.25	266278	G4	Bars
13,80,228.75	85044	G4	Bites
13,06,208.25	98239	G4	Other
38,81,515.50	392983	G5	Bars
21,87,166.50	135189	G5	Bites
17,40,552.75	135945	G5	Other
52,35,435.00	534223	G6	Bars
28,16,208.00	188248	G6	Bites
24,90,162.75	180467	G6	Other
4,46,92,389.00	3784002		

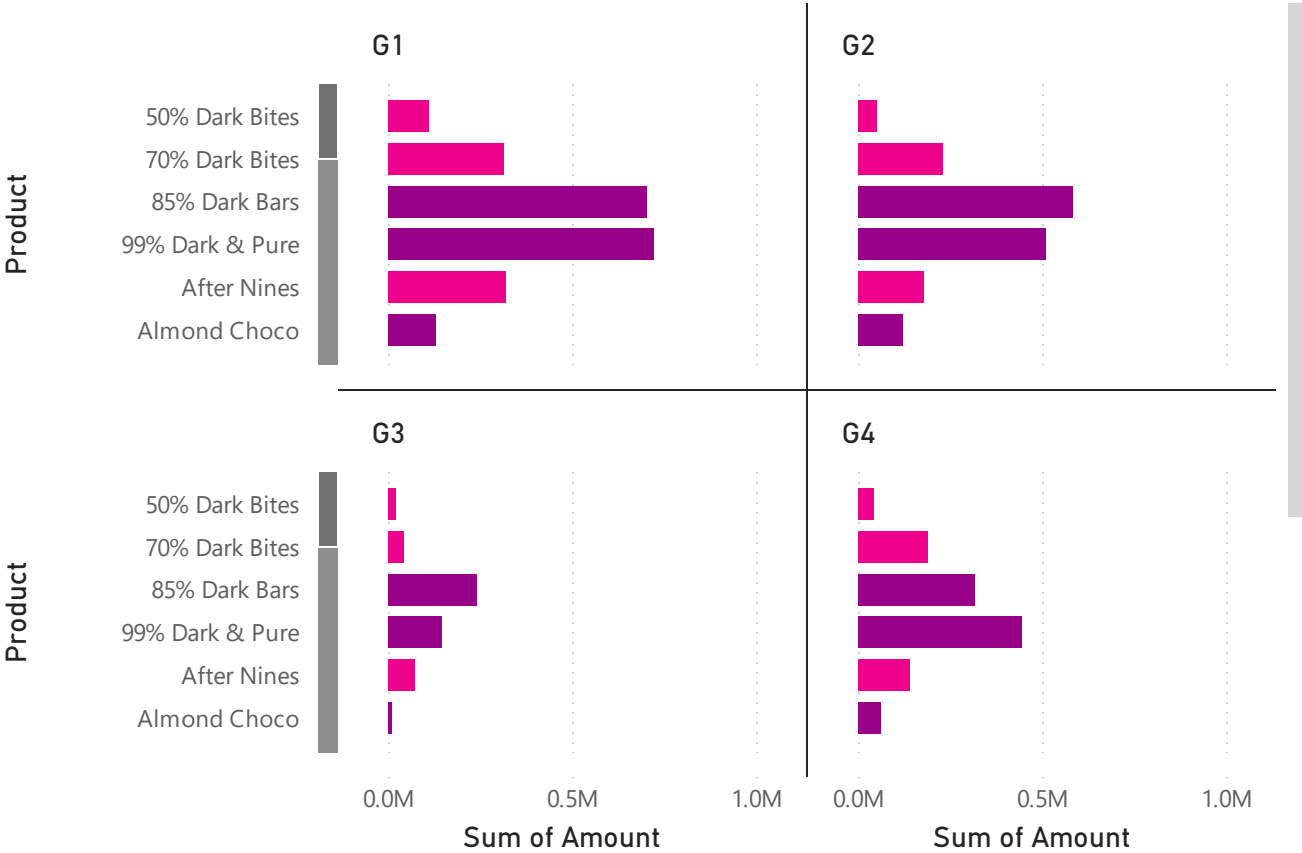
Sum of Amount and Sum of Boxes by Category and GID

● Sum of Amount ● Sum of Boxes



Sum of Amount by Product, Category and GID

Category ● Bars ● Bites ● Other



GID	Sum of Amount	Category	Product
G6	8,37,393.75	Bites	Peanut Butter Cubes
G6	7,62,421.50	Bites	Spicy Special Slims
G6	7,58,214.00	Bars	Raspberry Choco
G6	7,53,120.00	Bars	85% Dark Bars
G1	7,40,040.75	Bars	Raspberry Choco
G6	7,36,425.00	Other	Manuka Honey Choco
G1	7,21,323.00	Bars	99% Dark & Pure
G5	7,14,586.50	Bites	Peanut Butter Cubes
G6	7,07,521.50	Other	Organic Choco Syrup
G1	7,03,759.50	Bars	85% Dark Bars
G2	6,84,524.25	Bites	Peanut Butter Cubes
G5	6,66,456.75	Other	Manuka Honey Choco
G1	6,40,401.75	Bites	Spicy Special Slims
G1	6,31,354.50	Other	Organic Choco Syrup
G2	6,09,360.75	Bars	Raspberry Choco
G6	6,07,113.00	Bars	99% Dark & Pure
G2	5,90,843.25	Other	Manuka Honey Choco
G2	5,81,953.50	Bars	85% Dark Bars
G6	5,52,165.75	Bars	Caramel Stuffed Bars
G1	5,51,127.50	Bars	Milk Bars
4,46,92,389.00			