

Pizza Sales Analysis Dashboard

Size

All

Category

All

21K

no of order

2

average pizzas in an order

60

average order in a day

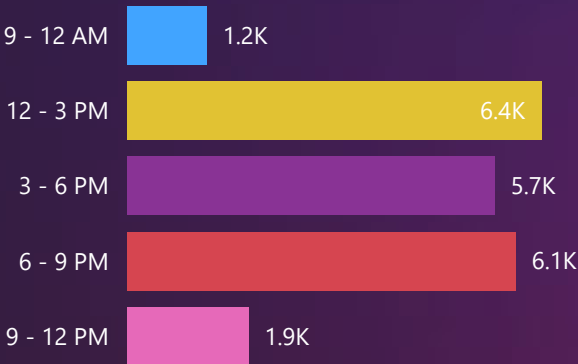
21K

no of order

817.86K

total sales

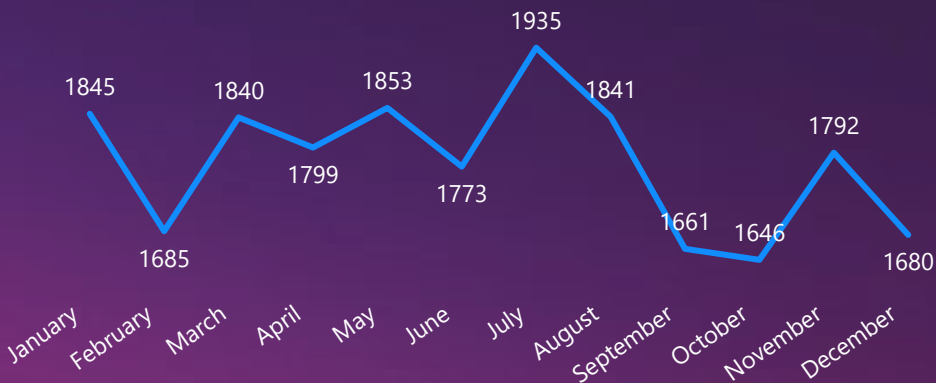
no of order by time slot



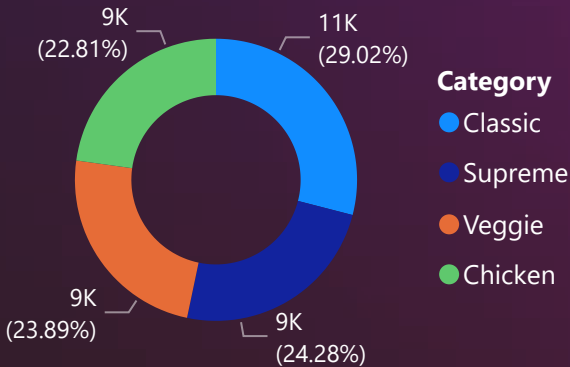
no of order by day



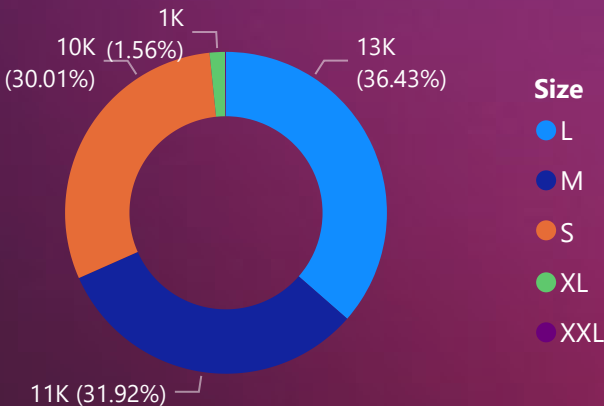
no of order by Month



no of order by Category



no of order by Size



Top 5 Pizzas

Category	Name	total sales
Chicken	The Thai Chicken Pizza	43,434.25
Chicken	The Barbecue Chicken Pizza	42,768.00
Chicken	The California Chicken Pizza	41,409.50
Classic	The Classic Deluxe Pizza	38,180.50
Supreme	The Spicy Italian Pizza	34,831.25