



# COVID DASHBOARD

IND

STATE

TESTS

COVID 19 :  
CASES

Avg Confirmed

2bn

Avg Foreign confirmed

1.50

Avg Indian confirmed

5436

DEATHS

34M

CURED

2bn

CONFIRMED

2bn



Date

30-01-2020

16-04-2021



Ask a question about your data



Try one of these to get started

total sno over time

how many state/UnionTerritories are there

Andaman and  
Nicobar Islands

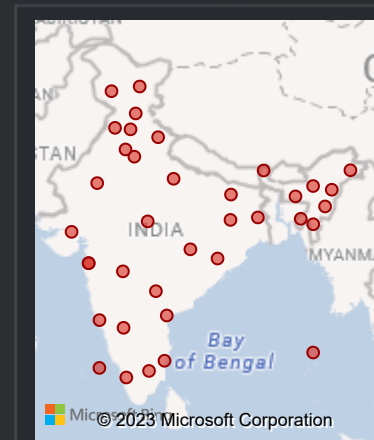
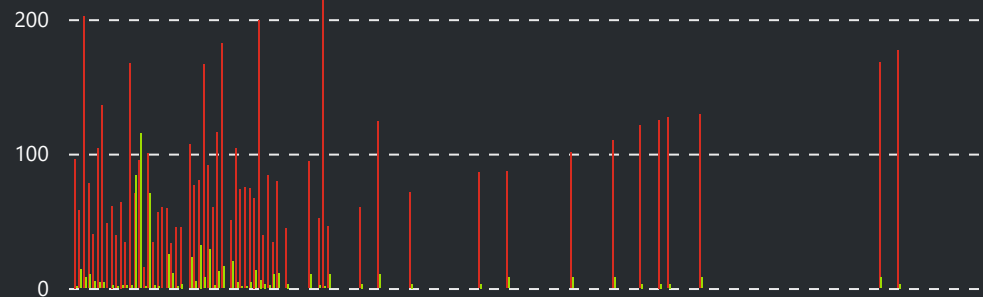
DATE

January,  
2020

HELP

INFO

Sum of ConfirmedIndianNational Sum of ConfirmedForeignNational





# COVID DASHBOARD

IND

STATE


TESTS

## VACCINE STATEWISE

Updat...

16-01-2021

09-08-2021



UPDATED ON

January, 2021

HELP

INFO

SITES

17M

AEFI

6.20M

SESSIONS

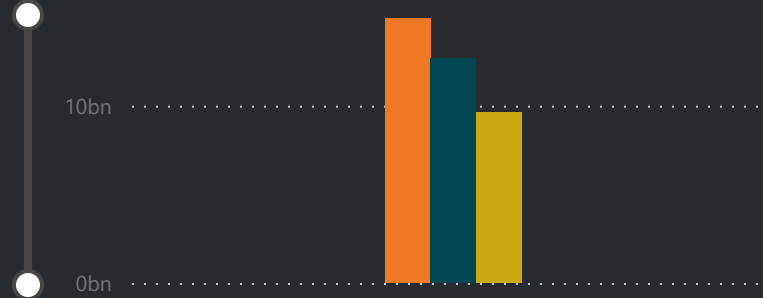
4bn

### VACCINATED

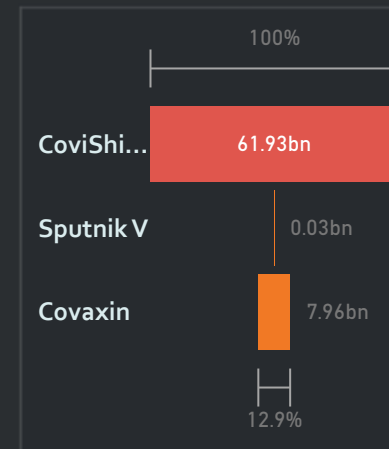
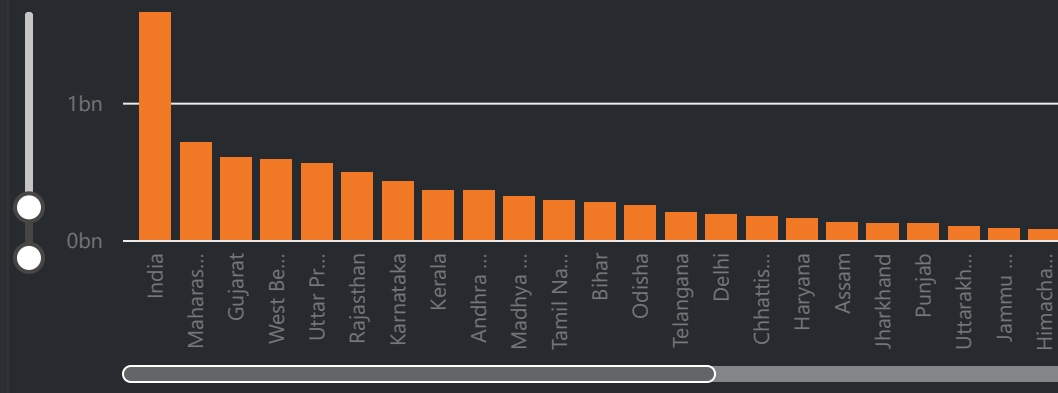
7,13,86,98,858.00	6,32,16,28,736.00
Male	Female
19,79,287.00	9,81,08,76,107.00
Transgender	60+ Years
10,89,02,66,225....	5,21,08,74,302.00
45-60 Years	18-44 Years Vaccinated

### Doses Administered

18-44 Years 45-60 Years 60+ Years



### Sum of Second Dose Administered by State



FIRST DOSE

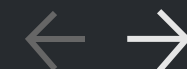
57bn

SECOND DOSE

14bn

TOTAL DOSES

70bn



# COVID DASHBOARD

IND

STATE

TESTS

## STATEWISE TESTING

INDIA

State

SAMPLES

49bn

NEGATIVE

8.53bn

Date

01-04-2020

12-05-2021



DATE

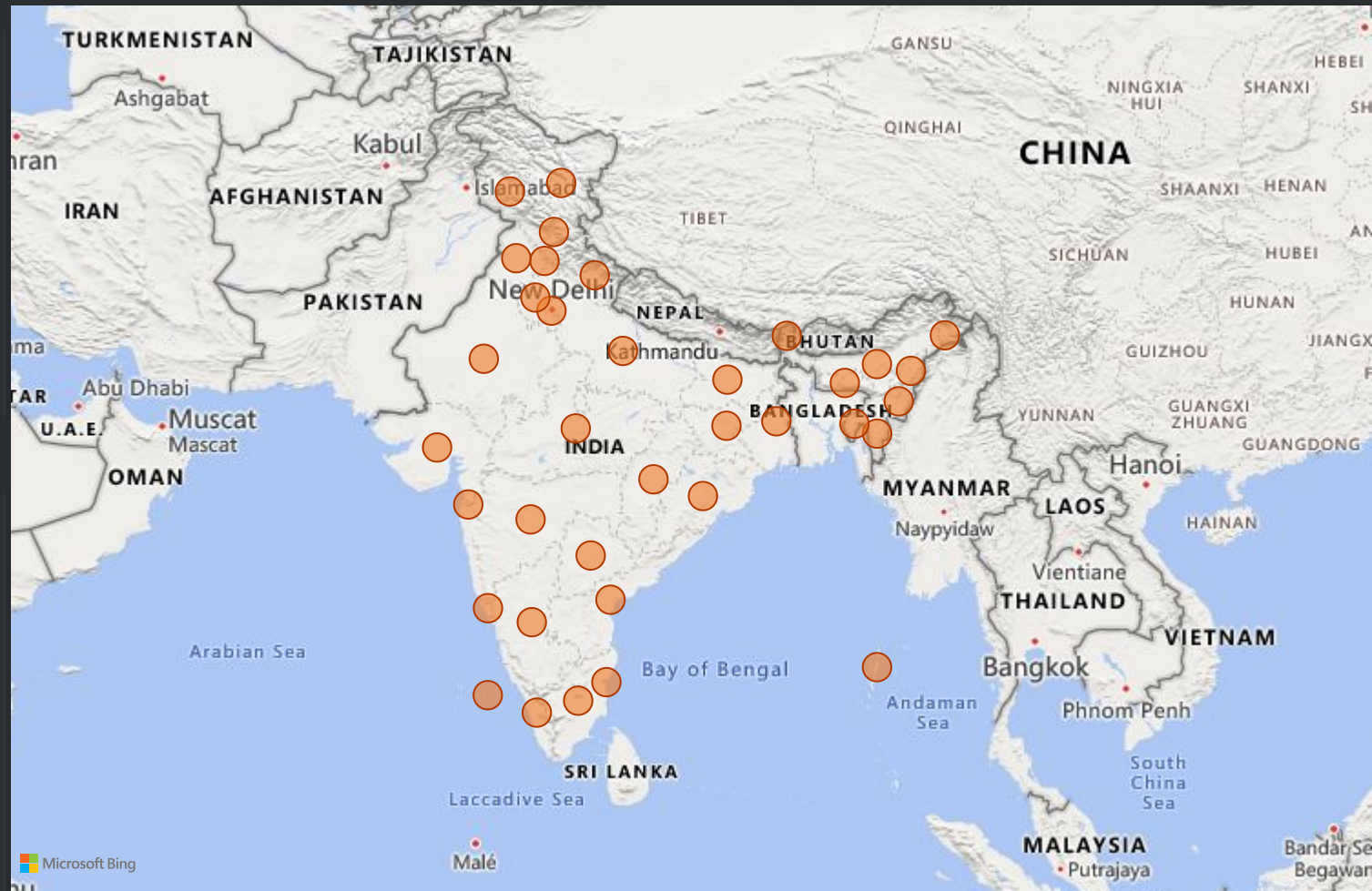
April, 2020



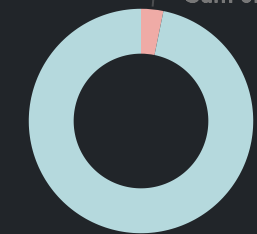
HELP



INFO



POSITIVE VS NEGATIVE



Sum of Positive

Sum of Negati...

POSITIVE

282.96M

