



VIT[®]

Vellore Institute of Technology
(Deemed to be University under section 3 of the UGC Act, 1956)

WINTER SEMESTER 2021-22

DIGITAL ASSIGNMENT - 2

NAME :- RISHIKESH RANE

REG.NO :- 19BCE2253

SLOT :- L45+L46

Q.1]

Link :- <https://rishikeshrane18.github.io/IWP/index.html>

Index.html :-

```
<!DOCTYPE html>
<html lang="en">
<head>
  <meta charset="UTF-8">
  <meta http-equiv="X-UA-Compatible" content="IE=edge">
  <meta name="viewport" content="width=device-width, initial-scale=1.0">
  <title>HomePage</title>
</head>
<body>

  <header>
    <div class="navbar">
      <a href="index.html">HOME</a>
      <a href="Products.html">PRODUCTS</a>
      <a href="demo.html">DEMO</a>
      <a href="faq.html">FAQ</a>
    </div>
  </header>

  <hr>

  <div>
    
  </div>

  <hr>

  <div>
    <h1 style="text-align: center;">FACE-CARE</h1>
  </div>

  <div>
    <p style="text-align: center;">
      At FACE-CARE, we live to spread a little love and goodness every day.
      <br> We believe that goodness isn't a superpower, nor a special gift, it's inside all of us
      and it shows in the little choices we make.
      <br> Our mission is to bring you the best of nature through our purest and most nurturing
      products that are made without any toxins or harmful chemicals.
      <br> For us goodness also means being good to the earth. Which is why we recycle more
      plastic than we use and we're PETA Certified - which means we never test on animals.
    </p>
  </div>
```

```

<div>
  <h2 style="text-align: center;">What We Offer For You !</h2>

  <OL TYPE = "i">
    <LI> FaceWash</LI>
    <LI> FaceCream</LI>
    <LI> FaceMask</LI>
    <LI> FaceScrub</LI>
  </OL>

</div>

<hr>
<footer>
  <h6 style="text-align: center;">Made with ♥ by 19BCE2253, rishikesh rane</h3>
</footer>

</body>
</html>

```

Style.Css :-

```

.navbar{
  background-color: black;
  text-align: center;
  padding: 20px;
  opacity: 80%;
  border-radius: 4px;
}

a{
  color: wheat;
  padding: 20px;
  text-decoration: none;
  background-color: black;
  font-size: x-large;
}

*{
  background-color: plum;
  font-family: 'Franklin Gothic Medium', 'Arial Narrow', Arial, sans-serif;
}

.ficare{
  font-size: large;
  color: whitesmoke;
}

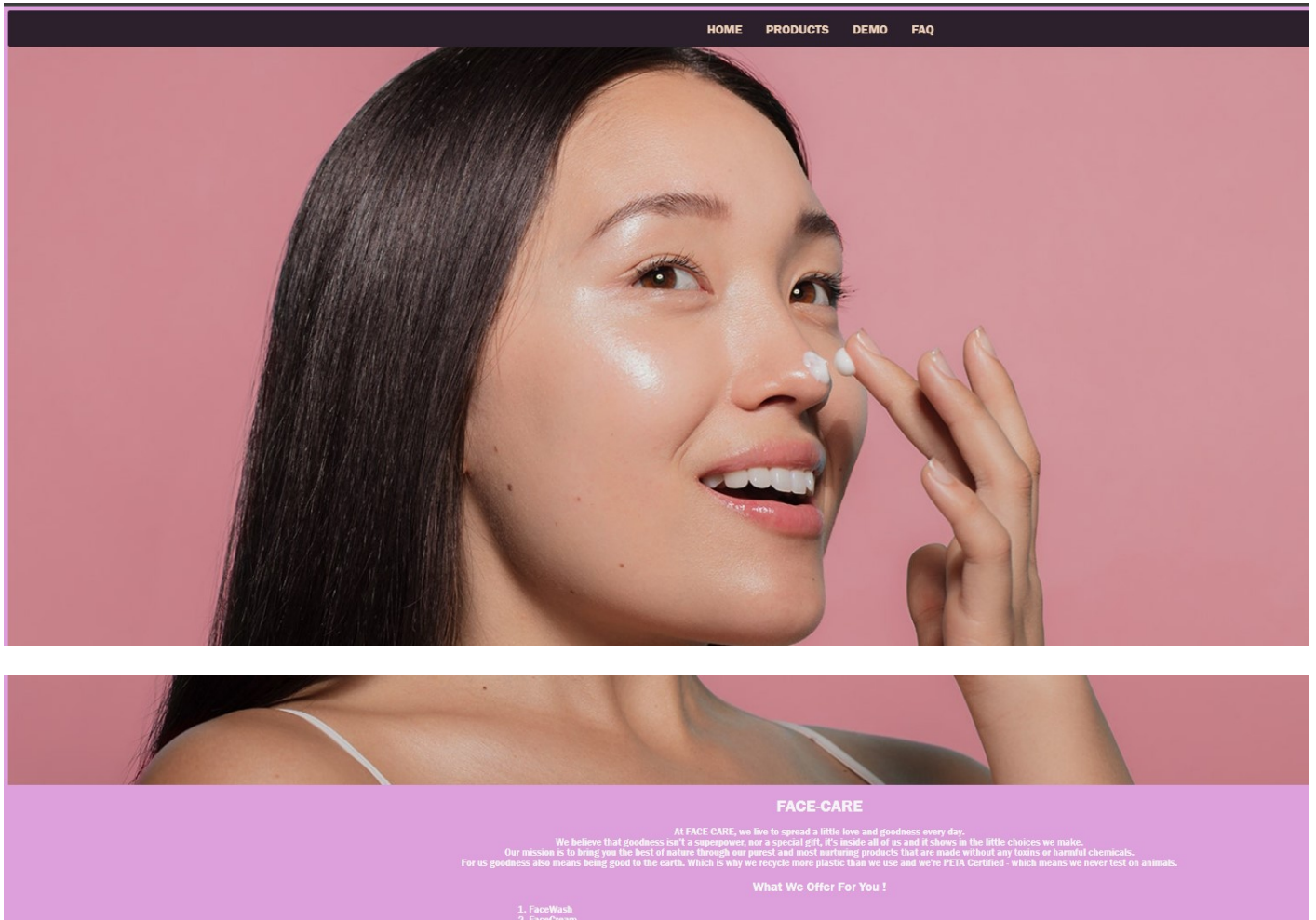
.li{
  margin-left: 930px;

  font-size: large;
}

```

```
color: whitesmoke;
}
```

Screenshot :-



Products.html :-

```
<!DOCTYPE html>
<html lang="en">
<head>
  <meta charset="UTF-8">
  <meta http-equiv="X-UA-Compatible" content="IE=edge">
  <meta name="viewport" content="width=device-width, initial-scale=1.0">
  <link rel="stylesheet" href="product.css">
  <title>Product</title>
</head>
<body >
  <div class="navbar">
    <a href="index.html">HOME</a>
    <a href="Products.html">PRODUCTS</a>
    <a href="demo.html">DEMO</a>
    <a href="faq.html">FAQ</a>
```

```

</div>

<hr>

<div class="table">

    <table border="1px">
        <tr>
            <td></td>
            <td>FaceMask</td>
            <td>stick to the fact that not every skin type is equal, so shop the right kind of face cleanser
with your skin type in mind.
                <br> If your skin is prone to breakouts, look for a mild face wash that is non-comedogenic,
oil-free, and yet keeps your skin hydrated.
            </td>
        </tr>
        <tr>
            <td></td>
            <td>FaceWash</td>
            <td>A face cleanser is the first step to happy and calm skin.
                <br>It takes a lot of time and attention to pick the right one for different skin types, and doing
it right could make a difference between flawless and acne-prone skin.</td>
            </tr>
        <tr>
            <td></td>
            <td>FaceCream</td>
            <td>The 6-in-1 anti-aging cream for men that fights eye bags, dark spots and wrinkles .</td>
            </tr>
        <tr>
            <td></td>
            <td>SunCream</td>
            <td>Protect 5 layers of skin from Harmful sunlight .</td>
            </tr>
        <tr>
            <td></td>
            <td>FaceScrub</td>
            <td>Creates Glow on your face after every use , Keep it on your face for 15 mins once in a week
.</td>
            </tr>
        </table>

    </div>

<hr>
<footer>
    <h3 style="text-align: center;">Made with ♥ by 19BCE2253, rishikesh rane</h3>
</footer>
</body>
</html>

```

Products.css :-

```

*{
    background-color: plum;
    font-family: 'Franklin Gothic Medium', 'Arial Narrow', Arial, sans-serif;
}

.navbar{
    background-color: black;

```

```

text-align: center;
padding: 20px;
opacity: 80%;
border-radius: 4px;
}

a{



    color: wheat;
    padding: 20px;
    text-decoration: none;
    background-color: black;
    font-size: x-large;

}

table{
    margin-left: 250px;
    margin-right: 00px;
    text-align: center;
    border-radius: 10px;
}

```

Screenshot :-

HOME PRODUCTS DEMO FAQ			
		FaceMask	<p>stick to the fact that not every skin type is equal, so shop the right kind of face cleanser with your skin type in mind.</p> <p>If your skin is prone to breakouts, look for a mild face wash that is non-comedogenic, oil-free, and yet keeps your skin hydrated.</p>
		FaceWash	<p>A face cleanser is the first step to happy and calm skin.</p> <p>It takes a lot of time and attention to pick the right one for different skin types, and doing it right could make a difference between flawless and</p>

		SunCream	Protect 5 layers of skin from Harmful sunlight .
		FaceScrub	Creates Glow on your face after every use , Keep it on your face for 15 mins once in a week .

Demo.html :-

```
<!DOCTYPE html>
<html lang="en">
<head>
  <meta charset="UTF-8">
  <meta http-equiv="X-UA-Compatible" content="IE=edge">
  <meta name="viewport" content="width=device-width, initial-scale=1.0">
  <link rel="stylesheet" href="demo.css">
  <title>Demo</title>
</head>
<body>
  <div class="navbar">
    <a href="index.html">HOME</a>
    <a href="Products.html">PRODUCTS</a>
    <a href="demo.html">DEMO</a>
    <a href="faq.html">FAQ</a>
  </div>

  <hr>

  <div class="form">
    <form>
      <label for="fname">Full Name:</label><br>
      <input type="text" id="name" name="name" value="rishikesh"><br>

      <label for="address">Address :</label><br>
      <input type="text" id="address" name="address" value="M.R.COLONY"><br>

      <label for="age">Age :</label><br>
      <input type="number" id="number" name="number" value="21"><br>

      <label for="gender">Gender :</label><br>
      <form>

        <input type="radio" id="html" name="fav_language" value="HTML">
        <label for="html">Male</label><br>
        <input type="radio" id="css" name="fav_language" value="CSS">
        <label for="css">Female</label><br>
        <input type="radio" id="javascript" name="fav_language" value="JavaScript">
        <label for="javascript">Others</label>
      </form>

      <label for="age">Product : </label><br>
      <form>

        <input type="radio" id="html" name="fav_language" value="HTML">
```

```

        <label for="html">FaceWash</label><br>
        <input type="radio" id="css" name="fav_language" value="CSS">
        <label for="css">FaceMask</label><br>
        <input type="radio" id="javascript" name="fav_language" value="JavaScript">
        <label for="javascript">FaceCream</label><br>
        <input type="radio" id="javascript" name="fav_language" value="JavaScript">
        <label for="javascript">SunCream</label><br>
        <input type="radio" id="javascript" name="fav_language" value="JavaScript">
        <label for="javascript">FaceScrub</label><br>
    </form>

    <label for="color">Product Color :</label><br>
    <input type="text" id="product" name="product" value="Red"><br>

    <label for="birthday">Date of Demo:</label><br>
    <input type="date" id="date" name="date"><br>

    <label for="appt">time for demo:</label><br>
    <input type="time" id="appt" name="appt"><br>

    <input type="submit" value="Submit">
    <input type="reset" value="Reset"><br>

</form>

</div>

<hr>
<footer>
    <h3 style="text-align: center;">Made with ♥ by 19BCE2253, rishikesh rane</h3>
</footer>
</body>
</html>

```

Demo.css :-

```

body{
    background-color: plum;
    color:black;
    font-family: 'Franklin Gothic Medium', 'Arial Narrow', Arial, sans-serif;
    font-size: x-large;
}

*{
    margin-bottom: 10px;
}

.navbar{
    background-color: black;
    text-align: center;
    padding: 20px;
    opacity: 80%;
    border-radius: 4px;
}

a{
    color: wheat;
    padding: 20px;
    text-decoration: none;
    background-color: black;
}

```



```
font-size: x-large;

}

.form{
    text-align: center;
    padding: 100px;
}
```

ScreenShot :-

[HOME](#)
[PRODUCTS](#)
[DEMO](#)
[FAQ](#)

Full Name:

Address :

Age :

Gender :

- ☒ Male
- ☐ Female
- ☐ Others

Product :

- ☒ FaceWash
- ☐ FaceMask
- ☐ FaceCream
- ☐ SunCream
- ☐ FaceScrub

Product Color :

Date of Demo:

time for demo:

FAQ.html

```
<!DOCTYPE html>
<html lang="en">
<head>
    <meta charset="UTF-8">
    <meta http-equiv="X-UA-Compatible" content="IE=edge">
    <meta name="viewport" content="width=device-width, initial-scale=1.0">
    <link rel="stylesheet" href="faq.css">

    <title>FAQ</title>

</head>
<body>
    <div class="navbar">
        <a href="index.html">HOME</a>
        <a href="Products.html">PRODUCTS</a>
        <a href="demo.html">DEMO</a>
        <a href="faq.html">FAQ</a>
    </div>

    <hr>
```

```

<h1 style="text-align: center;">FAQ</h1>

<div class = "question">

  <div>
    <details id="1">
      <summary>
        Which is best facewash ?
      </summary>
      <div class="faq__content">
        <p>
          Our ubtan facewash is the best one and more over its our bestseller , If you are young then try our charcoal one.
        </p>
      </div>
    </details>
  </div>

  <div>
    <details>
      <summary>
        what's concept behind face-mask ?
      </summary>
      <div class="faq__content">
        <p>
          It mositures your skin and keep it smooth for long , apply it before going to the bed .
        </p>
      </div>
    </details>
  </div>

  <div>
    <details>
      <summary>
        what face scrubs do ?
      </summary>
      <div class="faq__content">
        <p>
          It enhance your screen glow after every use , our suggestion is to use it once in a week for good result .
        </p>
      </div>
    </details>
  </div>

  <div>
    <details>
      <summary>
        which is the best suncream for you?
      </summary>
      <div class="faq__content">
        <p>so if you want to use sun cream for general use then go with normal sun cream lotion.
          <br> if you are sport player then use spf 60 sun cream .
        </p>
      </div>
    </details>
  </div>

```

```

<div>
  <details>
    <summary>
      what facecream do ?
    </summary>
    <div class="faq__content">
      <p>It reduces oilness on your face and increase glow of your face .</p>
    </div>
  </details>
</div>
</div>

<hr>
<footer>
  <h3 style="text-align: center;">Made with ♥ by 19BCE2253, rishikesh rane</h3>
</footer>
</body>
</html>

```

FAQ.css :-

```

.navbar{
  background-color: black;
  text-align: center;
  padding: 20px;
  cursor: move;
  opacity: 80%;
  border-radius: 4px;
}

a{
  color: wheat;
  padding: 20px;
  text-decoration: none;
  background-color: black;
}

*{
  background-color:plum;
  font-family: 'Franklin Gothic Medium', 'Arial Narrow', Arial, sans-serif;
  font-size: x-large;
}

/* Style the button that is used to open and close the collapsible content */
.collapsible {
  background-color: #eee;
  color: #444;
  cursor: pointer;
  padding: 18px;
  width: 100%;
  border: none;
  text-align: left;
  outline: none;
  font-size: 15px;
}

/* Add a background color to the button if it is clicked on (add the .active class with JS), and when you move
the mouse over it (hover) */

```

```

.active, .collapsible:hover {
  background-color: #ccc;
}

/* Style the collapsible content. Note: hidden by default */
.content {
  padding: 0 18px;
  display: none;
  overflow: hidden;
  background-color: #f1f1f1;
}

.faq{
  margin: 20px;
}

```

Screenshot :-

