

# BANK LOAN REPORT | SUMMARY



Summary

Overview

Details

STATE

All

GRADE

All

PURPOS

All

Total Loan Applications

38.6K

MTD

4.3K

MoM

6.9%

Total Funded Amount

\$435.8M

MTD

\$54.0M

MoM

13.0%

Total Amount Received

473.1M

MTD

\$58.1M

MoM

15.8%

Average Interest Rate

12.0%

MTD

12.4%

MoM

3.5%

Average Debt To Interest

13.3%

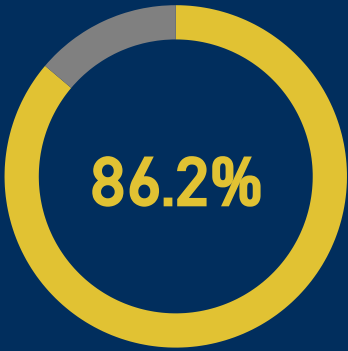
MTD

13.7%

MoM

2.7%

GOOD LOAN ISSUED



Good Loan Applications

33.2K

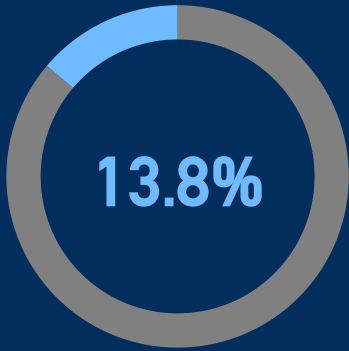
Good Loan Funded Amount

\$370.2M

Good Loan Received Amount

\$435.8M

BAD LOAN ISSUED



Bad Loan Applications

5.3K

Bad Loan Funded Amount

\$65.5M

Bad Loan Received Amount

\$37.3M

## LOAN STATUS

Loan Status	Total Loan Applications	Total Funded Amount	Total Amount Received	MTD Funded Amount	MTD Total Amount Received	Avg Interest Rate	Average DTI
Fully Paid	32145	\$351,358,350	411,586,256	\$41,302,025	\$47,815,851	11.641%	13.17%
Charged Off	5333	\$65,532,225	37,284,763	\$8,732,775	\$5,324,211	13.879%	14.00%
Current	1098	\$18,866,500	24,199,914	\$3,946,625	\$4,934,318	15.099%	14.72%
Grand Total	38576	\$435,757,075	473,070,933	\$53,981,425	\$58,074,380	12.049%	13.33%



# BANK LOAN REPORT | OVERVIEW

Summary

Overview

Details

SELECT MEASURE

Total Loan Applications

STATE

All

GRADE

All

Good Vs Bad Loan

All

Total Loan Applications

38.6K

MTD

4.3K

MoM

6.9%

Total Funded Amount

\$435.8M

MTD

\$54.0M

MoM

13.0%

Total Amount Received

473.1M

MTD

\$58.1M

MoM

15.8%

Average Interest Rate

12.0%

MTD

12.4%

MoM

3.5%

Average Debt To Interest

13.3%

MTD

13.7%

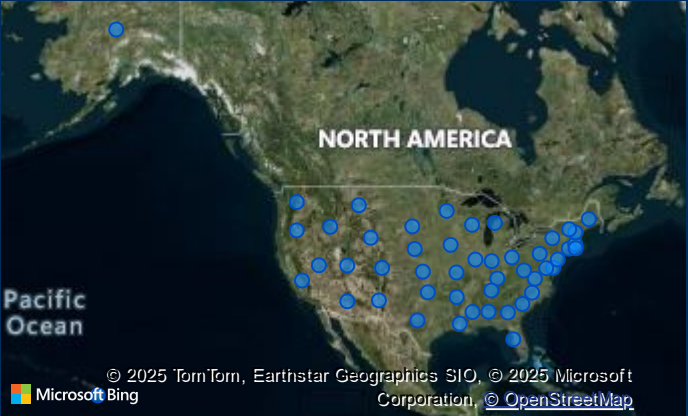
MoM

2.7%

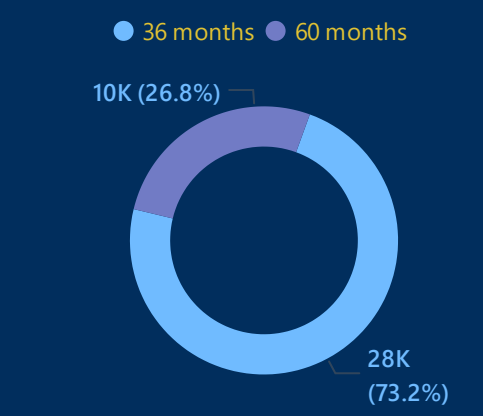
Total Loan Applications by Month



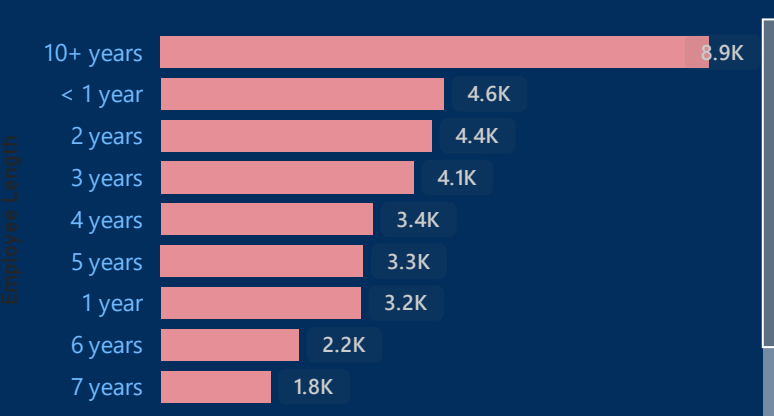
State



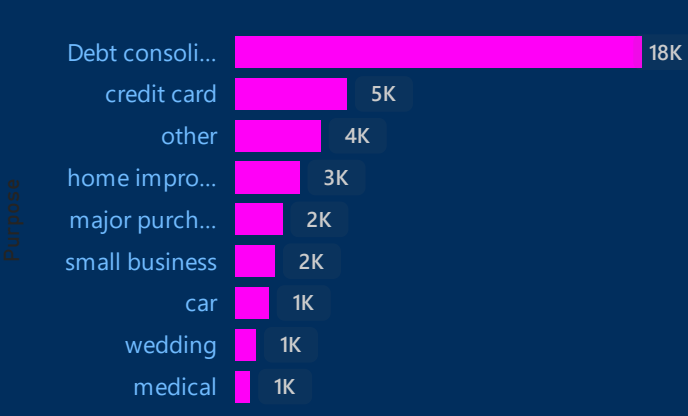
Total Loan Applications by term



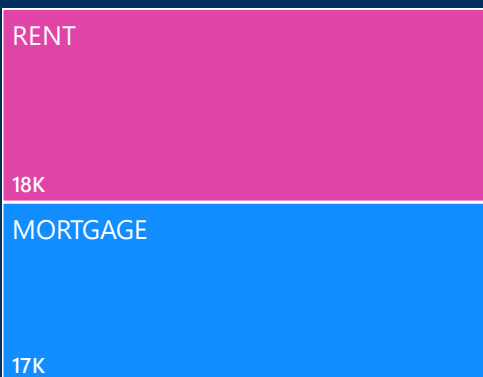
Total Loan Applications by Employee Length



Total Loan Applications by Purpose



Total Loan Applications by Home Ownership





# BANK LOAN REPORT | DETAILS

Summary

Overview

Details

STATE

All

GRADE

All

Good Vs Bad Loan

All

Total Loan Applications

38.6K

MTD

4.3K

MoM

6.9%

Total Funded Amount

\$435.8M

MTD

\$54.0M

MoM

13.0%

Total Amount Received

473.1M

MTD

\$58.1M

MoM

15.8%

Average Interest Rate

12.0%

MTD

12.4%

MoM

3.5%

Average Debt To Interest

13.3%

MTD

13.7%

MoM

2.7%

id	Purpose	Home Ownership	Grade	Sub Grade	issue_date	Funded Amount	Int Rrate	Installment	Amount Received
54734	Debt consolidation	RENT	B	B4	8/9/2021 12:00:00 AM	\$25,000	0.12	829.10	29,330
55742	credit card	RENT	B	B5	5/8/2021 12:00:00 AM	\$7,000	0.11	228.22	8,216
57245	Debt consolidation	OWN	C	C2	3/10/2021 12:00:00 AM	\$1,200	0.13	40.50	1,458
57416	Debt consolidation	RENT	C	C3	11/9/2021 12:00:00 AM	\$10,800	0.14	366.86	13,208
58915	Debt consolidation	RENT	B	B3	4/8/2021 12:00:00 AM	\$7,500	0.10	162.34	5,844
59006	credit card	MORTGAGE	C	C5	9/9/2021 12:00:00 AM	\$3,000	0.14	102.92	3,705
61390	credit card	MORTGAGE	A	A5	2/10/2021 12:00:00 AM	\$4,000	0.08	125.13	4,452
61419	Debt consolidation	RENT	D	D2	2/10/2021 12:00:00 AM	\$5,600	0.15	194.02	6,475
62102	Debt consolidation	RENT	B	B1	4/10/2021 12:00:00 AM	\$3,200	0.10	103.08	3,414
65426	car	MORTGAGE	B	B1	8/9/2021 12:00:00 AM	\$4,000	0.11	131.22	2,755
65640	home improvement	MORTGAGE	C	C2	5/8/2021 12:00:00 AM	\$5,000	0.11	87.19	3,154
66431	Debt consolidation	RENT	B	B5	2/9/2021 12:00:00 AM	\$2,525	0.12	84.12	3,028
66749	Debt consolidation	MORTGAGE	C	C4	12/8/2021 12:00:00 AM	\$10,625	0.13	360.43	12,975
66943	Debt consolidation	RENT	B	B4	8/10/2021 12:00:00 AM	\$2,800	0.11	61.57	3,144
66964	Debt consolidation	MORTGAGE	D	D3	6/8/2021 12:00:00 AM	\$7,500	0.13	253.58	9,129
67503	Debt consolidation	MORTGAGE	A	A4	10/9/2021 12:00:00 AM	\$10,000	0.09	316.11	11,280
68163	small business	MORTGAGE	A	A3	2/10/2021 12:00:00 AM	\$3,000	0.07	92.82	3,342
68281	Debt consolidation	RENT	A	A5	2/8/2021 12:00:00 AM	\$5,625	0.08	200.54	7,540