



# Maven Restaurant Challenge

Build an executive KPI dashboard with the following features: dynamic filtering, high-level trending metrics, restaurant ratings, customer preference for the dish, and geographic distribution. Users may drill deeper into the data with each dynamically clickable visual.


## Key Insights inside the dashboard

**Who?** – who were the key demographic to target in terms of age and smoking/drinking habits?

**Where?** – which city or location had the highest ratio of consumers to restaurants?

**What?** – what kind of cuisine should a restaurant serve based on popularity and levels of current availability?

## Restaurant in the Cities





RESTAURANT

# MAVEN RESTAURANT DEMOGRAPHICS

Total Restaurant

130

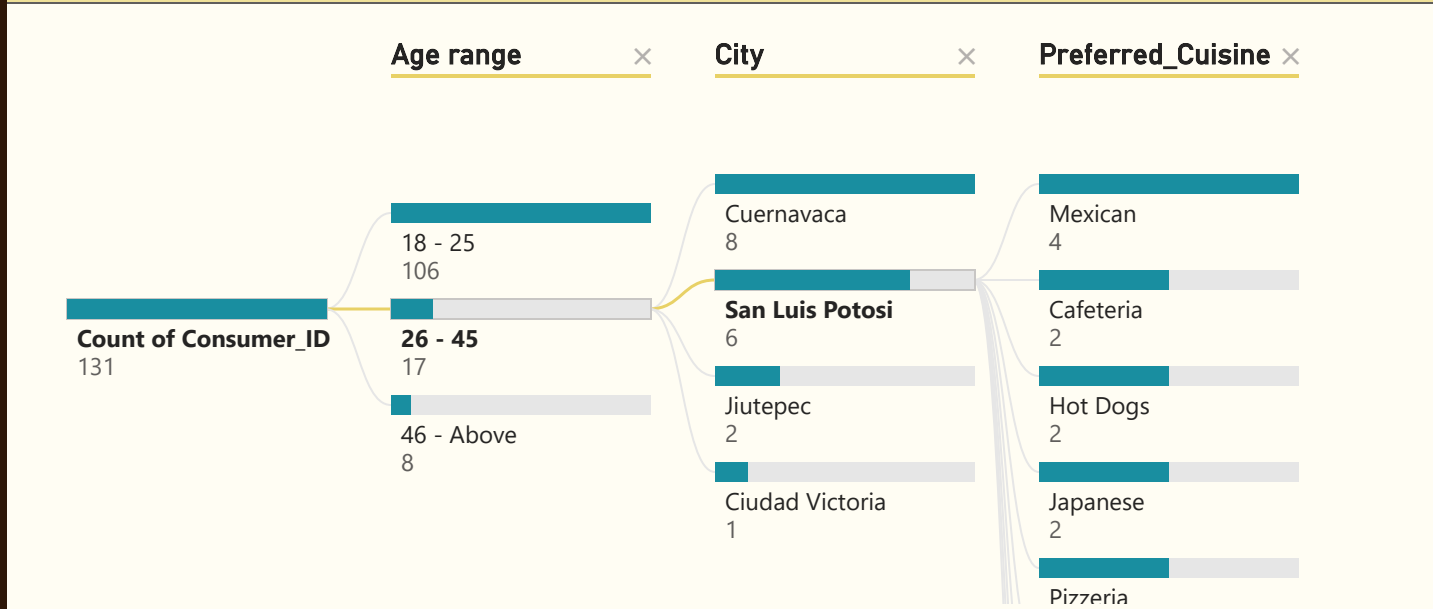
Total Consumer

138

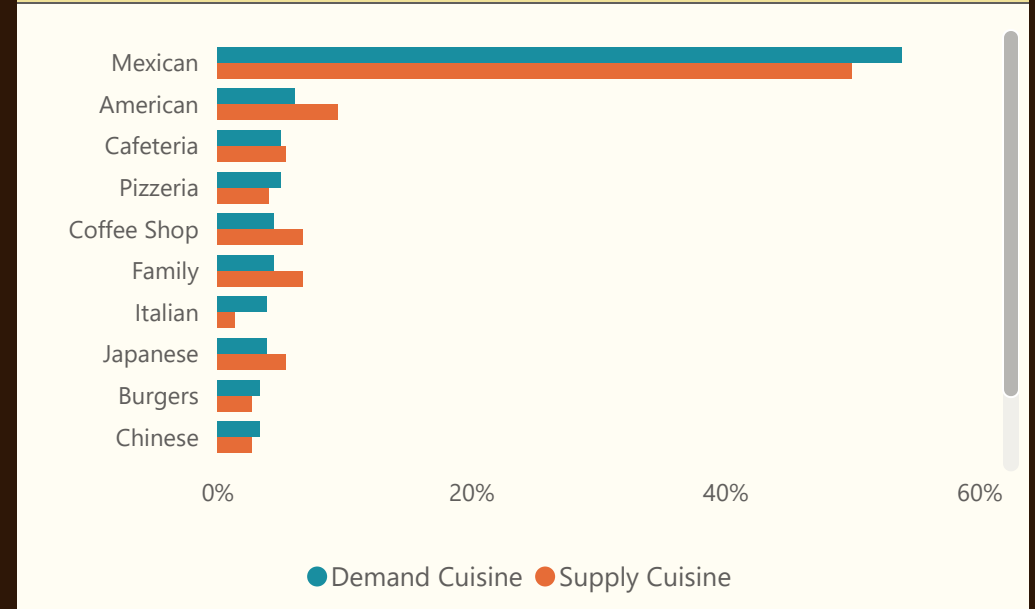
Total Cuisine

23

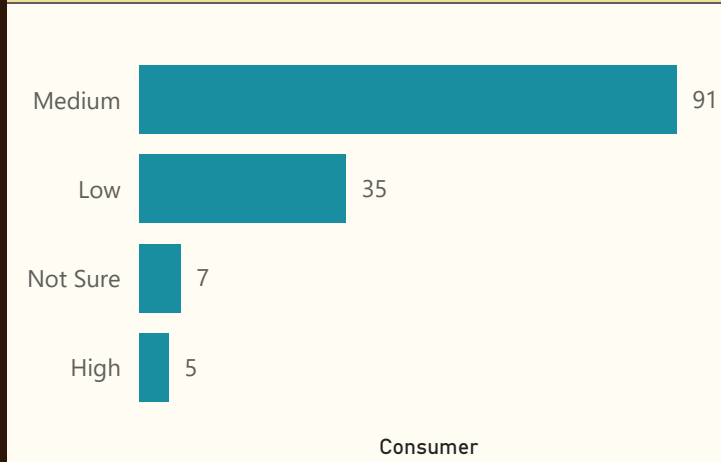
## Customer Details



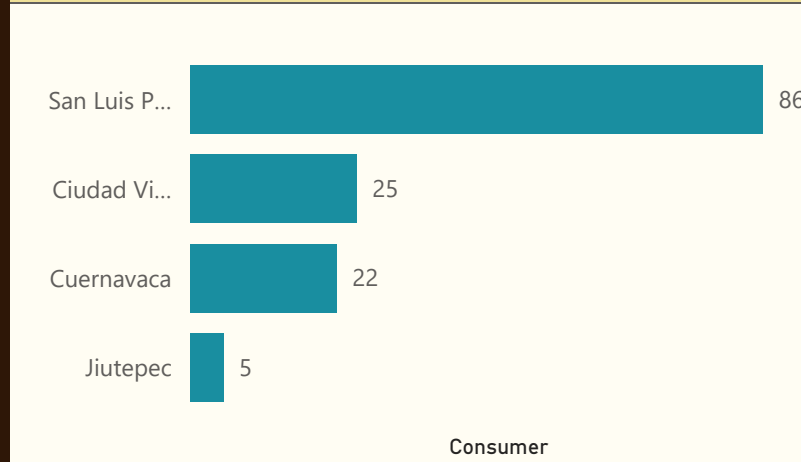
## Demand and Supply Cuisine



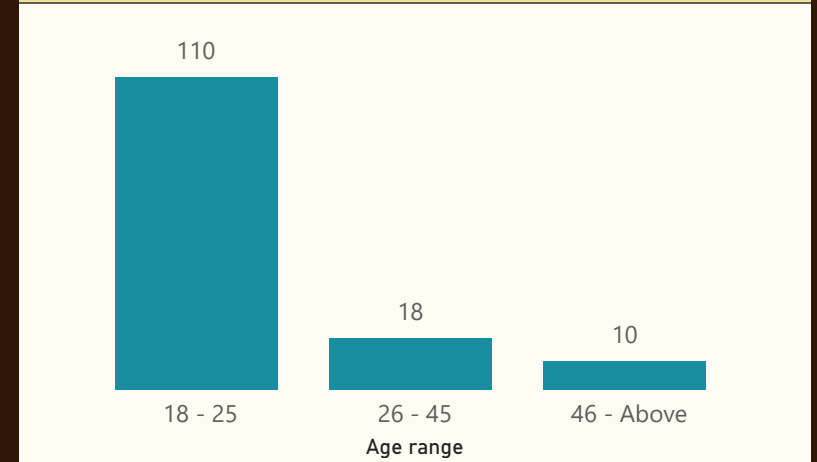
## Budget



## Consumers by City



## Consumer Age







# RESTAURANT DEMOGRAPHICS

Avg. Service Rating

1.09

Avg. Food Rating

1.21

Avg. Overall Rating

1.18

## Restaurant Ratings (0-2)

Restaurant Name	Food Ratings	Service Ratings	Overall Ratings
Abondance Restaurante Bar	0.50	0.75	0.50
Arrachela Grill	1.33	1.00	1.00
Cabana Huasteca	1.46	1.31	1.46
Cafe Ambar	1.00	1.00	0.75
Cafe Chaires	1.00	0.93	1.00
Cafe Punta Del Cielo	1.50	1.83	1.83
Cafeteria Cenidet	1.17	1.00	1.00
Cafeteria Y Restaurant El Pacifico	1.07	1.07	1.18
Carl's Jr	1.57	1.43	1.43

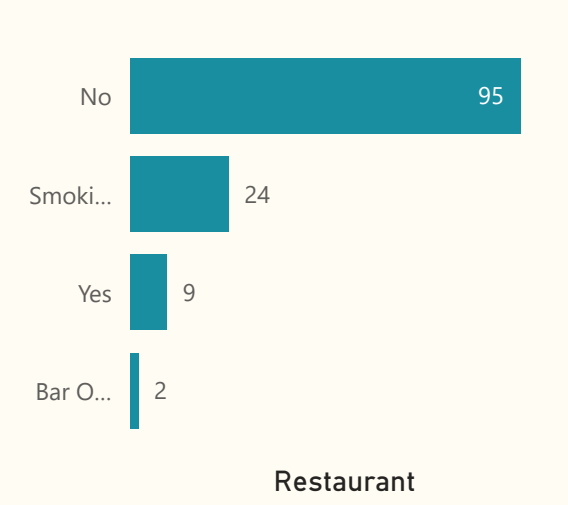
## Total Orders

Restaurant Name	Total Orders
Vips	24
Unicol's Pizza	14
Tortas Y Hamburguesas El Gordo	5
Tortas Locas Hipocampo	36
Tortas Hawaii	3
Taqueria El Amigo	8
Tacos Los Volcanes	6
Tacos El Guero	3
Total	116

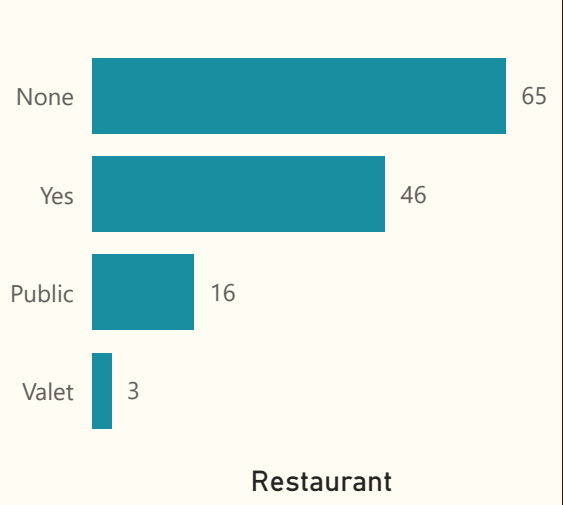
## Cuisine and Total Orders

Cuisine	Total Orders
American	5
Armenian	1
Bakery	1
Bar	13
Breakfast	1
Brewery	6
Burgers	5
Cafeteria	9
Chinese	3
Total	112

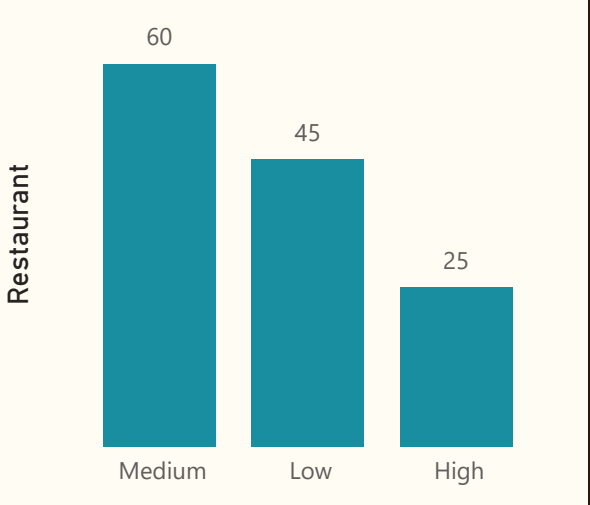
## Smoking Allowance



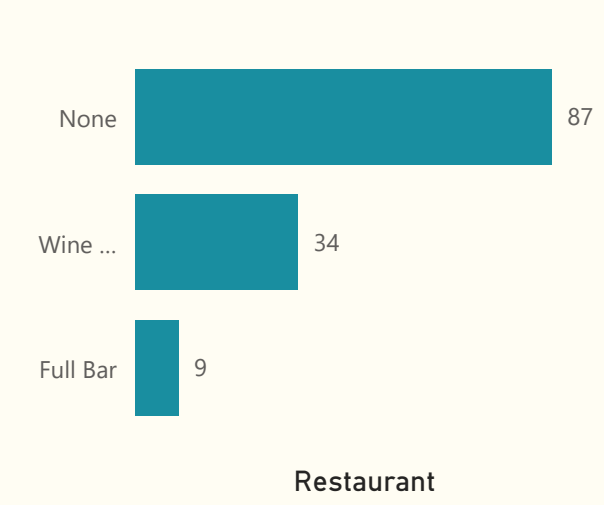
## Parking Facilities



## Price



## Alcohol Availability





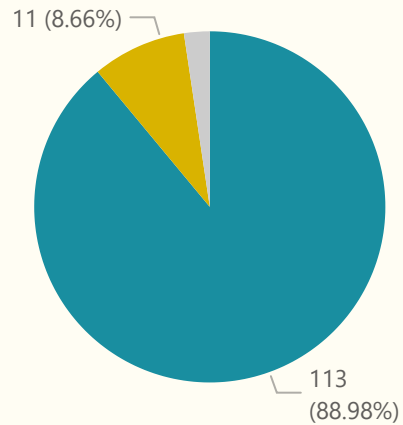
# CONSUMER DEMOGRAPHICS

City

All

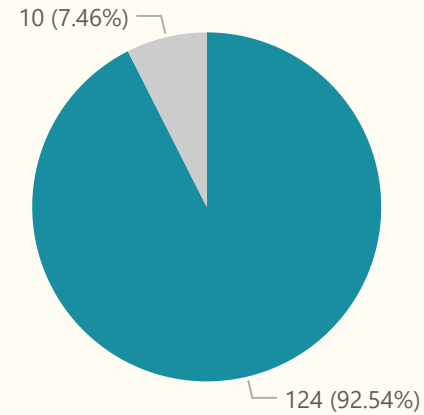
State by Cities (Consumer)

## Children/Dependent/Independent



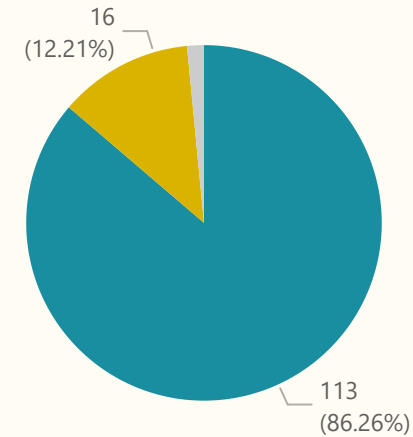
● Independent ● Kids ● Dependent

## Marital Status



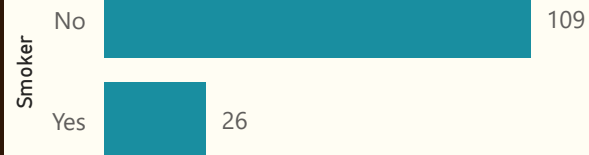
● Single ● Married

## Occupation



● Student ● Employed ● Unemployed

## Smoking habit



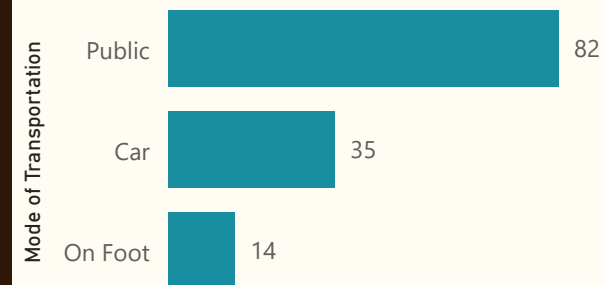
Consumer

## Drinking Level



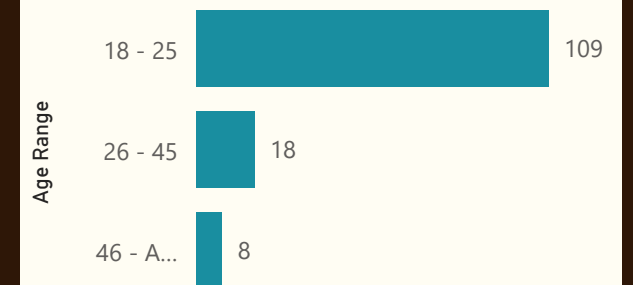
Consumer

## Mode of Transportation



Consumer

## Age range



Consumer