

Food and Beverages Sales Analysis

Product Category

Drink

Food

Channel

Distributor

Online

Retail

Quarter

Qtr 1

Qtr 3

Qtr 2

Qtr 4

17.91M

Revenue

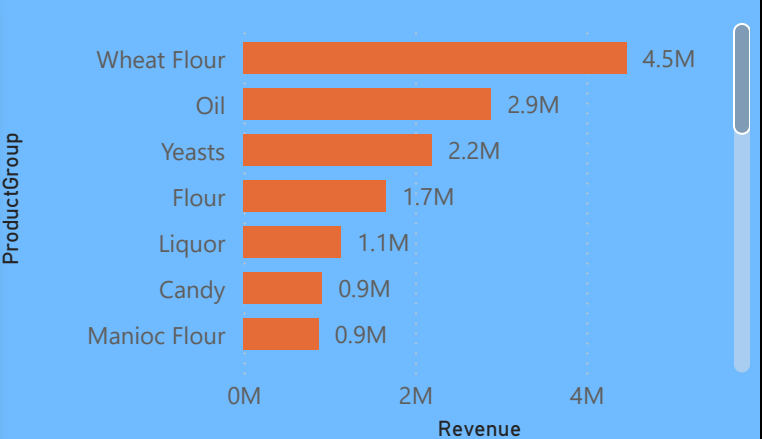
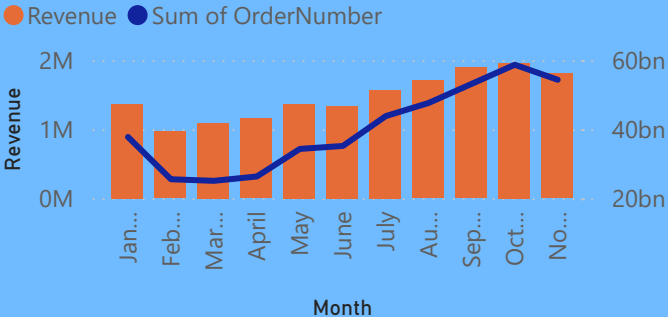
68.86

Average Ticket Price in \$

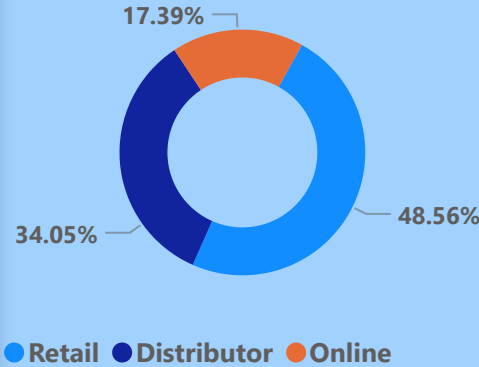
17.91M

Sum of Sales Amount

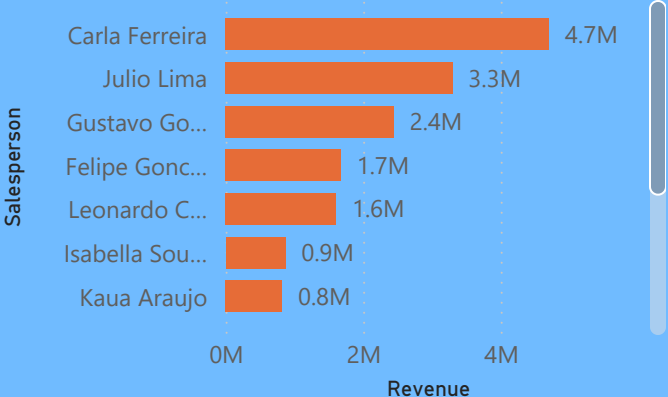
Revenue and Sum of OrderNumber by Month



Revenue by Channel



Revenue by Salesperson



Salesperson	Count of Order Number	ATP	Revenue
Carla Ferreira	60642	77.63	47,07,402.55
Julio Lima	51765	63.78	33,01,482.32
Gustavo Gomes	33265	73.56	24,47,136.24
Felipe Goncalves	31508	53.20	16,76,337.10
Leonardo Cardoso	22571	71.23	16,07,711.70
Julia Silva	15012	43.44	6,52,072.53
Mateus Costa	12922	60.77	7,85,240.57
Gustavo Barros	12098	54.90	6,64,172.30
Isabella Sousa	7033	123.75	8,70,301.84

Revenue by Product Category

