

Filter by city

All

Filter by room class

All

May 22

Jun 22

Jul 22

W 19

W 20

W 21

W 22

W 23

Revenue

581.93M

Revpar

7,426

DSRN

2,528

Occupancy%

58.55%

ADR

12.68K

Realisation%

69.82%

day\_ty  
pe

Weekd  
ay

Week  
end

Total

RevPAR

Occupancy %

ADR

Realisation %

7,178.01

56.63%

12,676.03

69.76%

8,137.49

64.07%

12,701.44

69.99%


7,425.62

58.55%

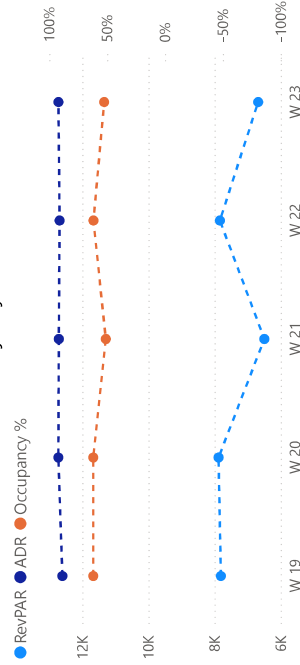
12,683.20

69.82%

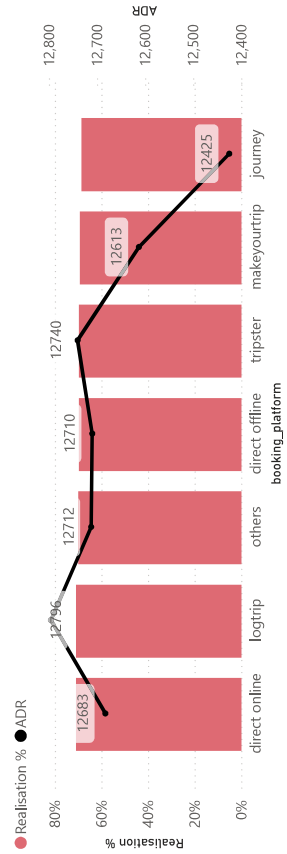
%Revenue by category



Trends By Key Metric



Realisation % and ADR by booking\_platform



Property by key metric

property_id	Revenue	RevPAR	Occupancy %	ADR	DSRN	DURN	Realisation %	Cancellation %	Average Rating	DBRN
19563	23M	6,833	53.93%	12,670	110	41	68.73%	25.56%	2.99	59
19562	28M	9,492	66.73%	14,223	96	45	70.80%	23.72%	4.31	64
19561	25M	6,905	54.12%	12,758	117	44	69.59%	24.86%	3.06	63
19560	28M	9,194	66.80%	13,764	99	47	70.49%	24.98%	4.32	66
19559	20M	6,875	54.43%	12,631	95	36	68.81%	25.64%	3.09	52
19558	19M	5,648	45.13%	12,515	107	34	70.07%	23.85%	2.39	48
18563	15M	5,133	53.87%	9,527	97	37	70.19%	25.31%	3.15	52
18562	23M	6,265	66.70%	9,392	121	55	68.07%	26.10%	4.27	81
18561	19M	5,781	66.48%	8,696	107	50	70.39%	23.90%	4.23	71
18560	21M	6,145	67.30%	9,131	109	52	70.62%	24.80%	4.24	73
18559	17M	4,162	45.49%	9,149	128	41	70.64%	24.16%	2.38	58
18558	16M	5,624	54.31%	10,357	91	34	68.86%	25.65%	3.03	49
17564	22M	7,441	44.86%	16,587	97	31	71.09%	24.09%	2.34	44
Total	582M	7,426	58.55%	12,683	2,528	1,033	69.82%	24.95%	3.63	1,480