


Final Practicum User Experience Project Documentation

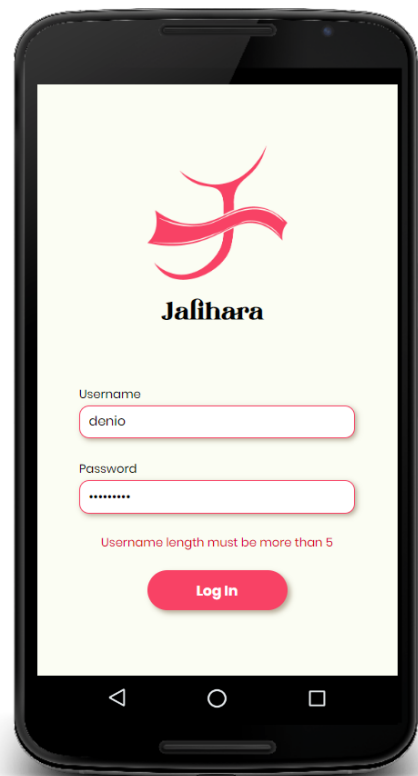
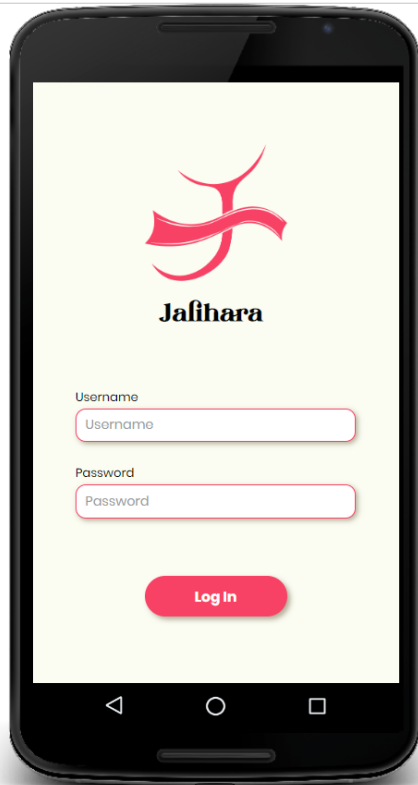
Members:

-Ardo Damarjati 2502040455
-I Putu Denio P. R. 2502040493
-Nicole Felice 2502040562
-Riskya Putra S. 2502041294

Axure

No	Prototype	Description
1		<p>Landing Page Description: This page is the first page seen by the user when the user enters the application.</p> <p>Components: -Logo Image (Image) -Login button (Button)</p>

2



Log In Page

Description:

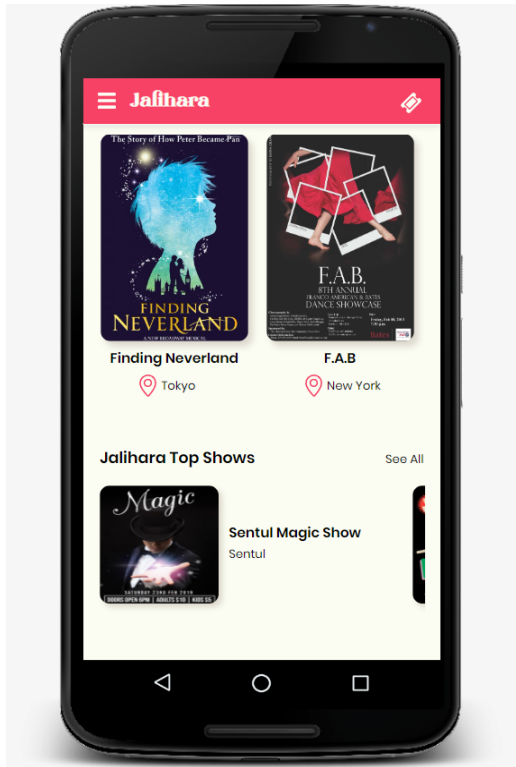
This page is the page where the user enters credentials to enter the application.

Components:

- Logo Image (Image)
- Text input (Text field)
- Login Button (Button)
- Input Validation (Conditional logic)

3.

z



Home Page

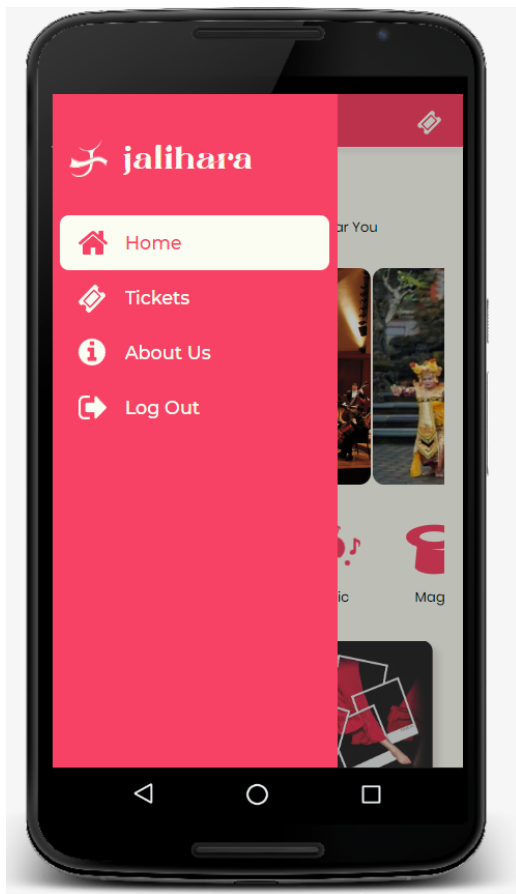
Description:

This page is the main page of the application, where users can see banners, categories, and some products.

Components:

- Banner Image (Image)
- Carousel (Dynamic panel)
- Mobile Scroll interaction (Dynamic panel)
- Show Image (Image)

4.



Side Bar

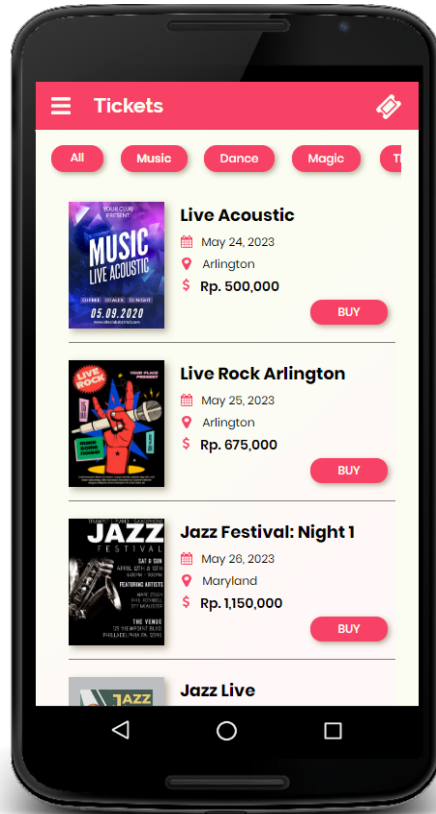
Description:

This part is the main navigation tool for users to move to the other pages.

Components:

- Logo Image (Image)
- Navigation control
- Style Effect (Right swing)

5.



Ticket Catalog

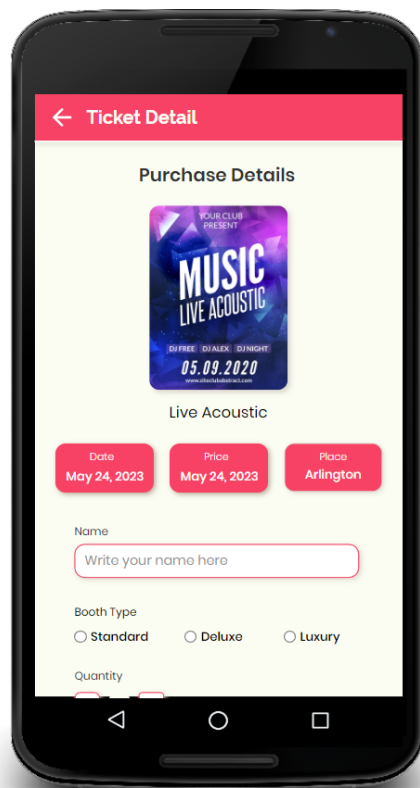
Description:

This part is the part where users can see incoming art shows with available tickets. This part uses filters to help users find the specific type of show.

Components:

- Show Image (Image)
- Mobile Scroll interaction (Dynamic panel)
- Buy Button (Button)

6.



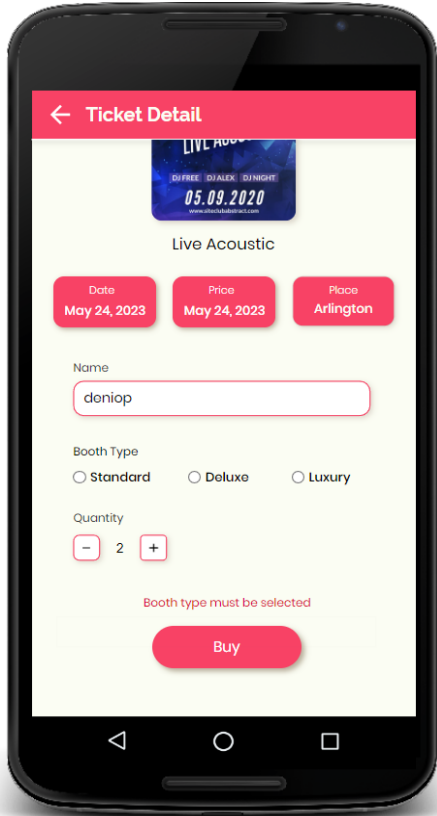
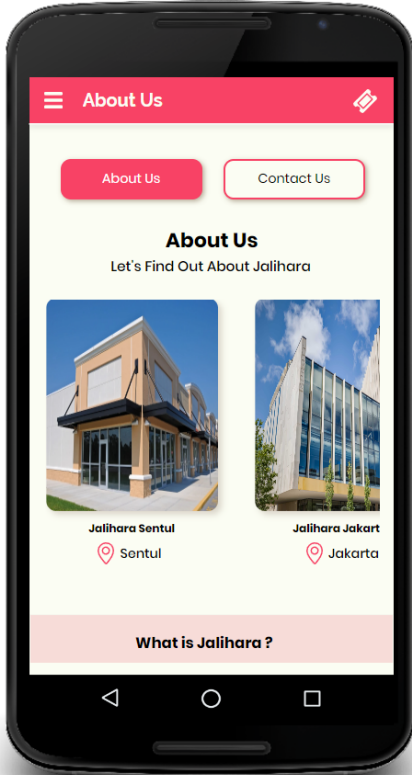
Ticket Detail

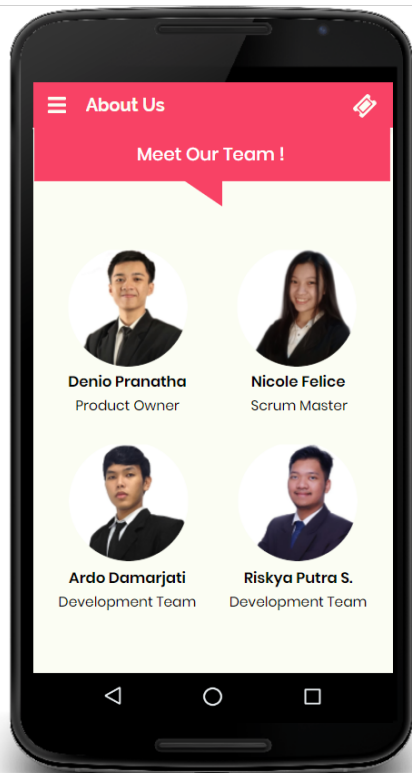
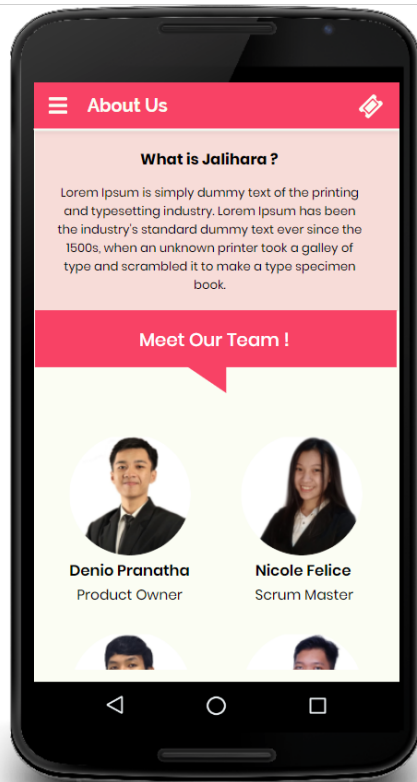
Description:

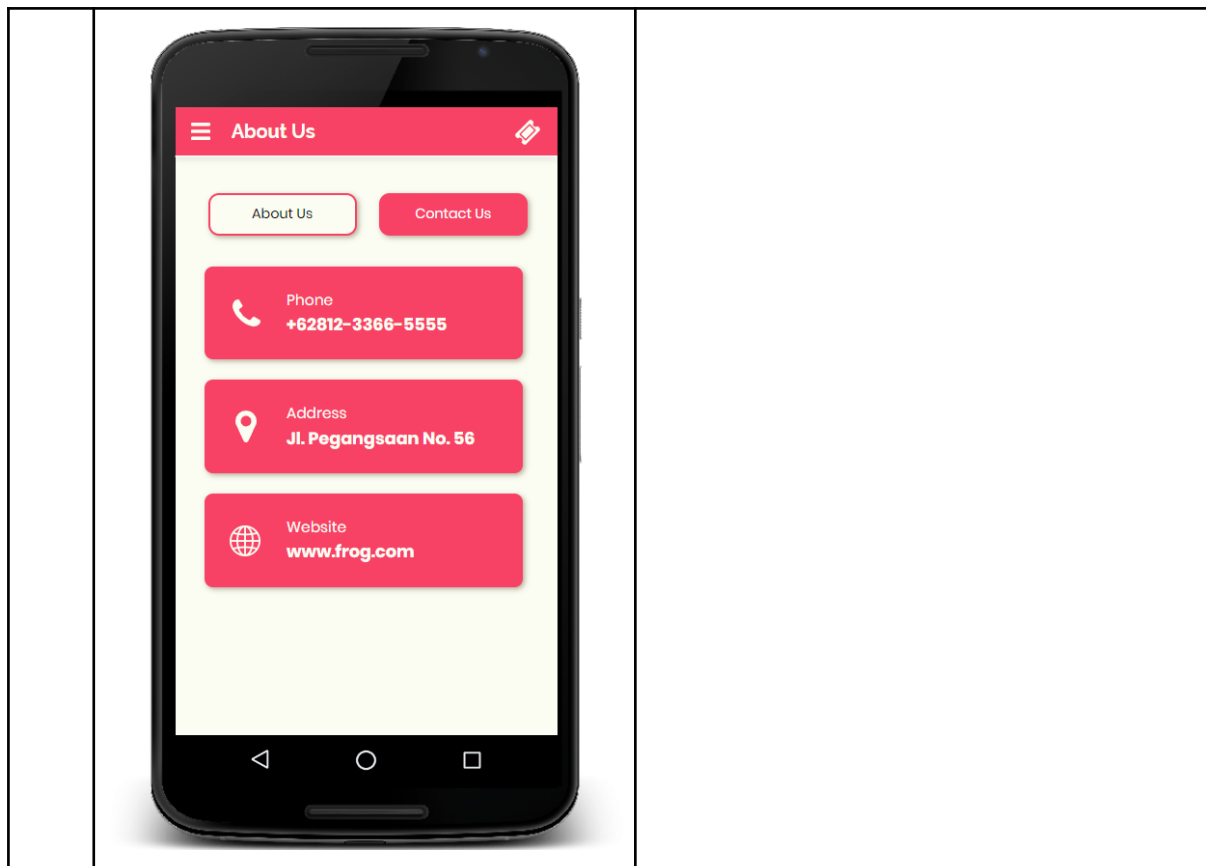
In this part, users can see more details about the selected art show and make a ticket order.

Components:


- Show Image (Image)
- Mobile Scroll interaction (Dynamic panel)
- Text input (Text field)
- Choice input (Radio button)
- Input Validation (Conditional logic)
- Buy Button (Button)

		
7.		<p>About Us Description: This page explains Jalihara's store location, description and developer. The Contact us section gives further description about how to contact Jalihara.</p> <p>Components: -Store Image (Image) -Developer Image (Image) -Mobile scroll interaction (Dynamic panel) -Tab control (Dynamic panel)</p>





Android Studio

No	Prototype	Description
1		<p>Landing Page Description: This page is the first page seen by the user when the user enters the application.</p> <p>Components: -Image</p> <p>Technology : -</p>



Log In Page

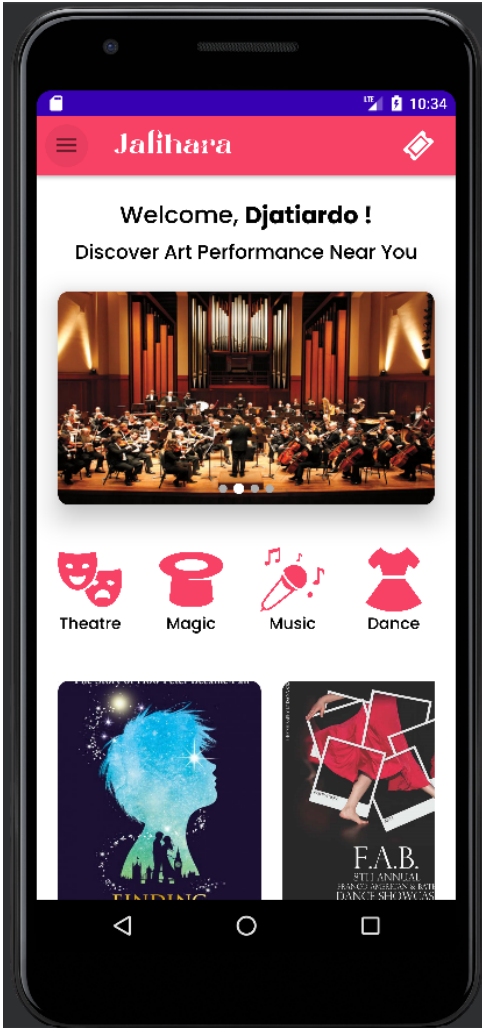
Description:

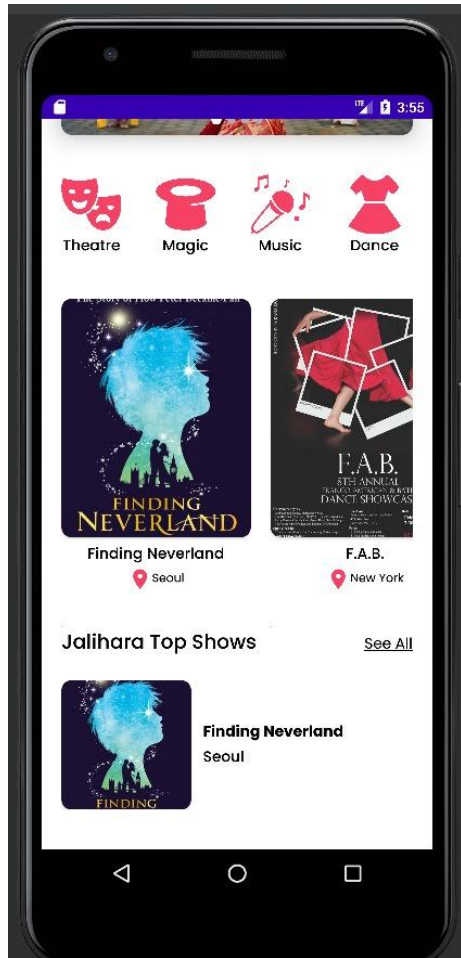
This page is the page where the user enters credentials to enter the application.

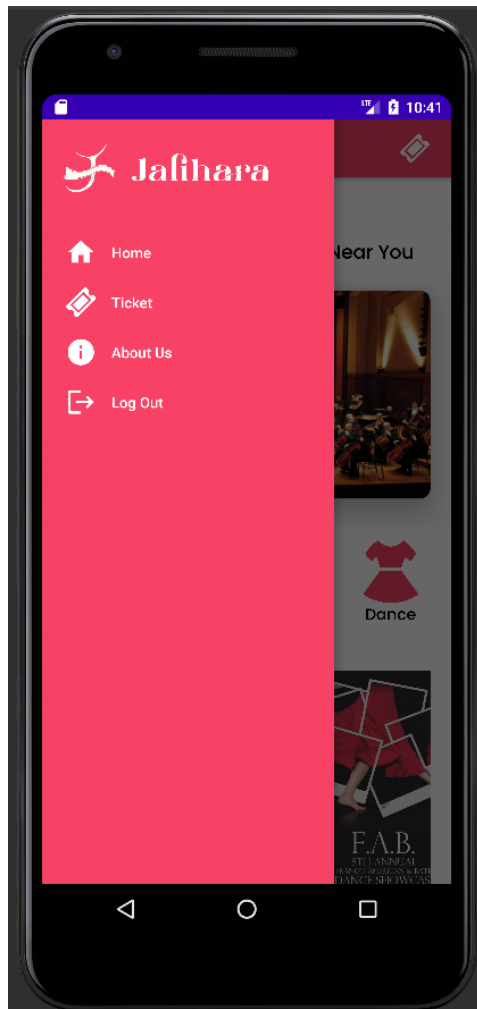
Components:

- Image
- Text input (Text field)
- Login Button (Button)
- Input Validation (Conditional logic)

Technology : -

		<p>Home Page</p> <p>Description: This page is the main page of the application, where users can see banners, categories, and some products.</p> <p>Components:</p> <ul style="list-style-type: none"> -Banner Image (Image) -Carousel (Dynamic panel) -Mobile Scroll interaction (Dynamic panel) -Show Image (Image) <p>Technology :</p> <ul style="list-style-type: none"> - Banner (Github Dependencies) - Carousel (Recycler View) - Image Radius (card view)





Side Bar

Description:

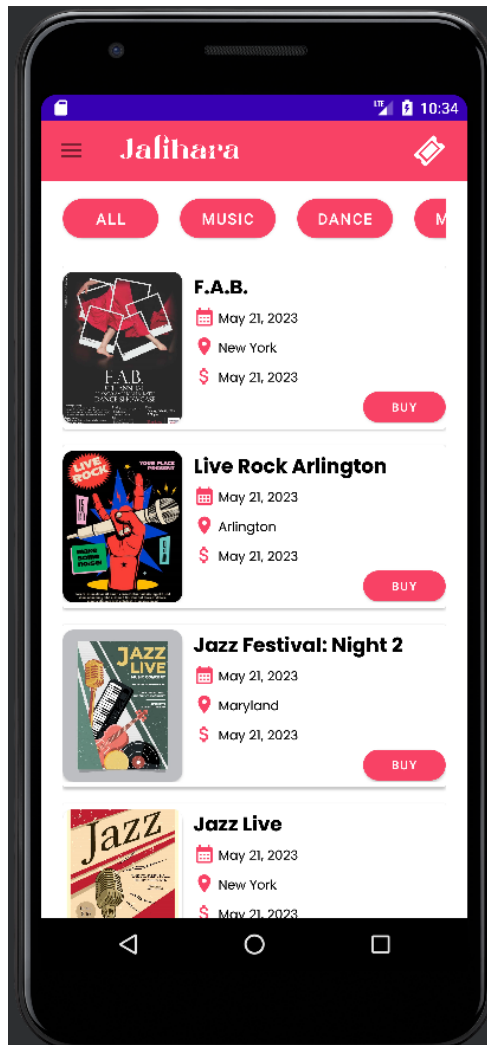
This part is the main navigation tool for users to move to the other pages.

Components:

- Logo Image (Image)
- Navigation control
- Style Effect (Right swing)

Technology :

- Side Bar (Navigation Drawer)



Ticket Catalog

Description:

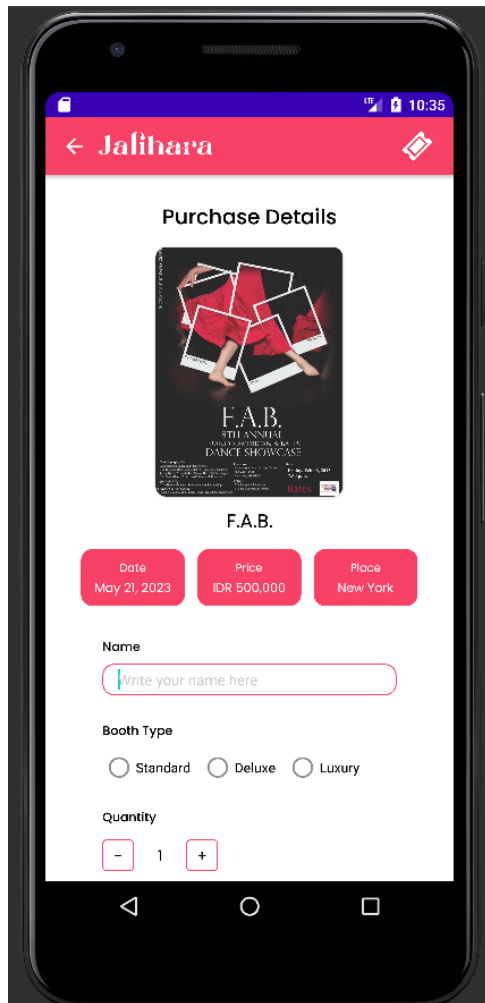
This part is the part where users can see incoming art shows with available tickets. This part uses filters to help users find the specific type of show.

Components:

- Show Image (Image)
- Mobile Scroll interaction (Dynamic panel)
- Buy Button (Button)

Technology :

- Show Data (Recycler View)



Ticket Detail

Description:

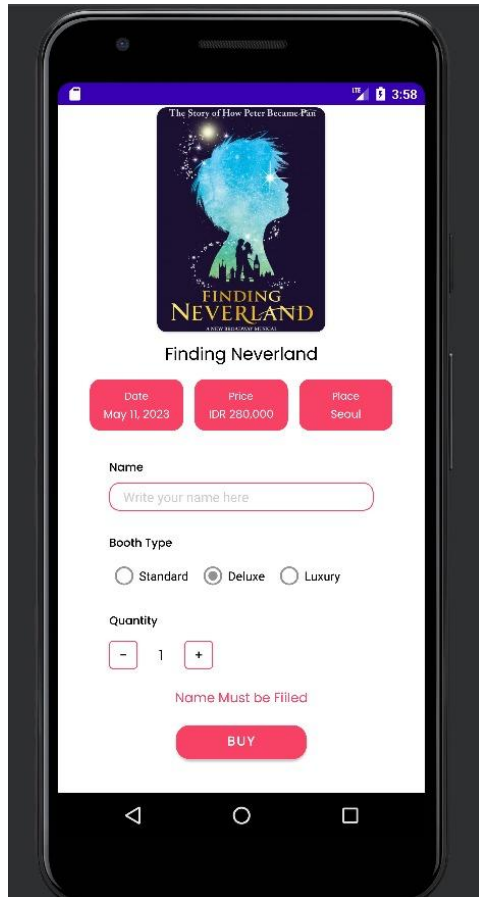
In this part, users can see more details about the selected art show and make a ticket order.

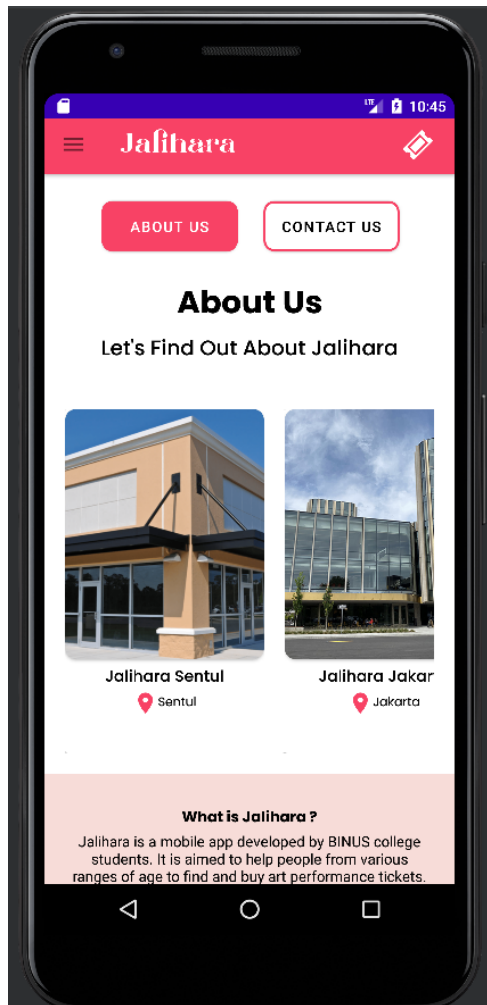
Components:

- Show Image (Image)
- Mobile Scroll interaction (Dynamic panel)
- Text input (Text field)
- Choice input (Radio button)
- Input Validation (Conditional logic)
- Buy Button (Button)

Technology :

- Image Radius (card view)





About Us

Description:

This page explains Jalihara's store location, description and developer. The Contact us section gives further description about how to contact Jalihara.

Components:

- Store Image (Image)
- Developer Image (Image)
- Mobile scroll interaction (Dynamic panel)
- Tab control (Dynamic panel)

Technology :

- Tab Control (Fragment Layout)

