



EAD Laboratory



RUNNING MODUL

Object-Oriented Programming Practicum

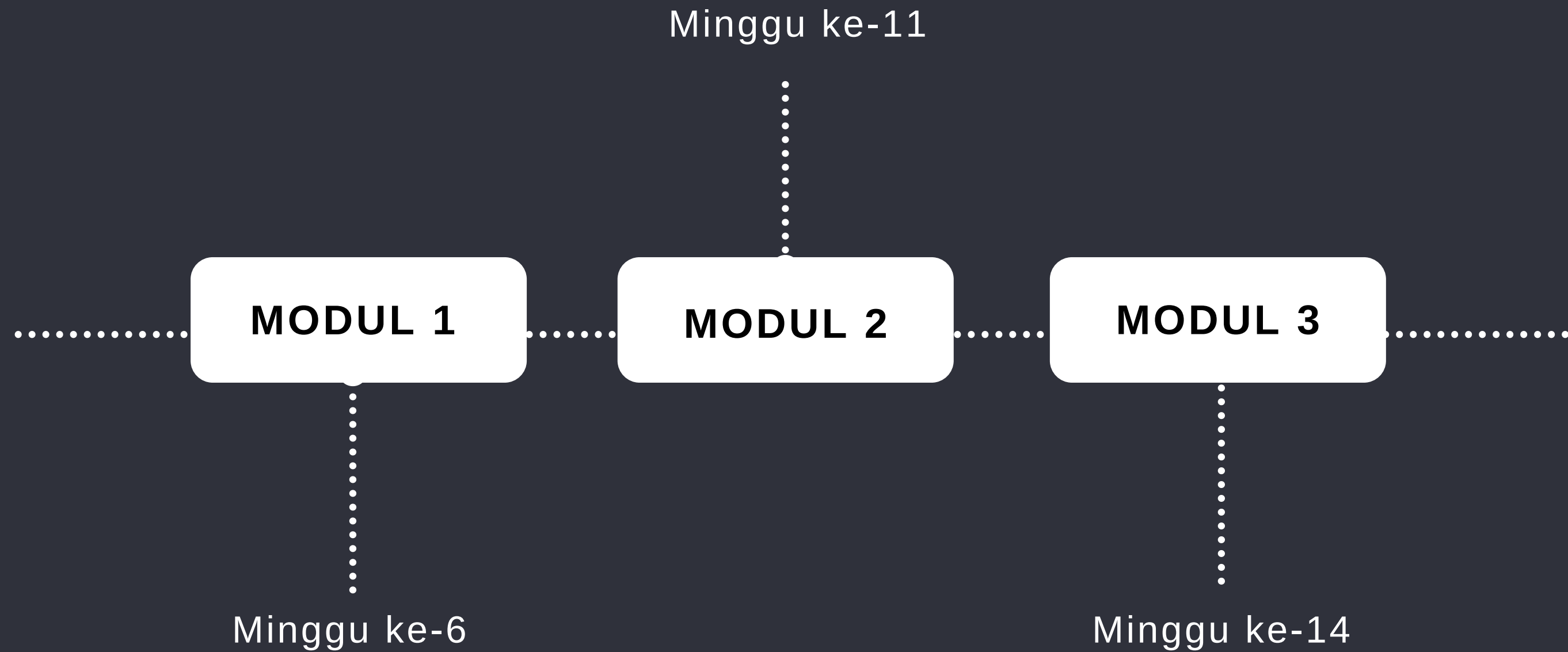


TIMELINE PRA-PRAKTIKUM

- Jadwal dan Rundown Praktikum
- Ruangn Praktikum
- Tools Praktikum
- Peraturan Praktikum
- Kontak Asisten
- Kontak Laboran
- Enroll LMS



Jadwal Praktikum

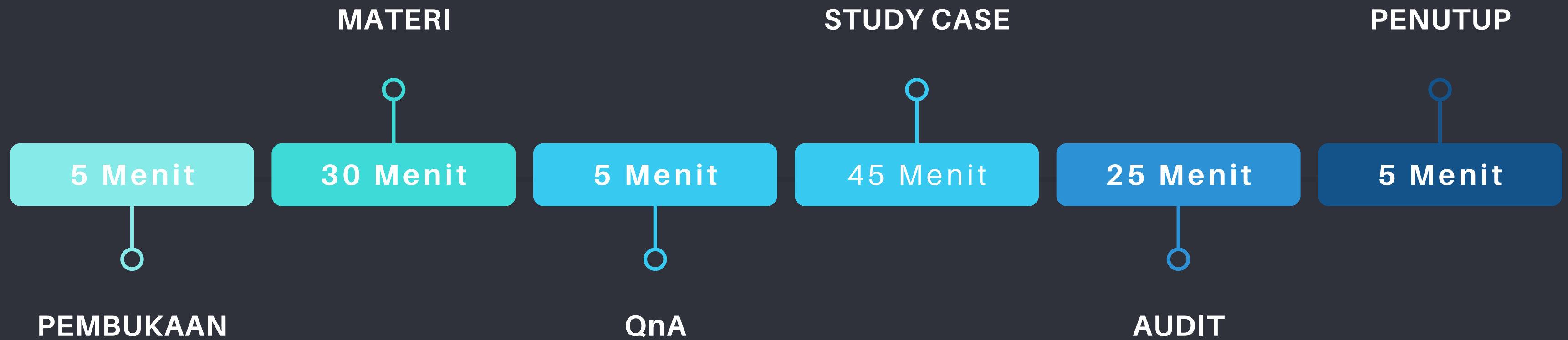


Jadwal Praktikum

JADWAL PRAKTIKUM OOP										
Jam	Senin	Senin	Selasa	Rabu	Rabu	Jumat	Jumat	Sabtu	Sabtu	Sabtu
06.30 - 07.30						SI-45-01		SI-45-04*		
07.30 - 08.30	SI-45-05									
08.30 - 09.30										
09.30 - 10.30										SI-45-07*
10.30 - 11.30		SI-45-06*								
11.30 - 12.30										
12.30 - 13.30									SI-45-INT*	
13.30 - 14.30										
14.30 - 15.30			SI-45-02	SI-45-08						
15.30 - 16.30					SI-45-09		SI-45-03			
16.30 - 17.30										
17.30 - 18.30										
18.30 - 19.30										

* = Pindah jadwal

Rundown Praktikum



Ruangan Praktikum

Integra R1, R2, R3 TULT LT.8

ps: ruangan bisa berubah sewaktu-waktu!



Tools Praktikum

01 J A V A




02 V S C O D E



03 G I T H U B



04 G I T



Peraturan Praktikum

1. Setiap peserta praktikum harus datang tepat waktu sesuai dengan jadwal. Toleransi keterlambatan hadir 10 menit. Jika melebihi batas waktu tersebut dan tidak dapat memberikan bukti alasan keterlambatan maka praktikan tidak diperkenankan mengikuti praktikum.
2. Perizinan Praktikum:
 - Izin berkaitan dengan Sakit atau Kemalangan maka praktikan dapat memberikan surat perizinan kepada pihak Komisi Disiplin maksimal 3 hari setelah jadwal (shift) praktikum,
 - Izin lomba atau penugasan institusi tidak berlaku apabila tidak terdapat bukti dispensasi dari Igracias. NB : screenshot dispensasi dari igracias wajib dilampirkan.



Peraturan Praktikum

3. Seragam Praktikum :

- a. Mahasiswa wajib menggunakan celana bahan hitam (bukan chino atau jeans) pada saat praktikum.
- b. Mahasiswi wajib menggunakan rok hitam/biru gelap panjang tidak ketat pada saat praktikum.
- c. Dresscode praktikum (Mengikuti Peraturan Telkom)
 - Senin : Menggunakan kemeja merah telkom atau kemeja putih polos
 - Selasa s/d Rabu : Menggunakan kemeja putih polos
 - Kamis s/d Sabtu : Menggunakan kemeja formal berkerah (bukan kerah sanghai dan bukan polo)
- d. Membuka sepatu saat memasuki ruangan lab.



Peraturan Praktikum

4. Peraturan Pengerjaan

- Studi Kasus dikerjakan secara individu.
- Jawaban tidak boleh sama dengan setiap individu.
- Hasil pengerjaan di push ke repository github tiap individu
- Submit hasil pengerjaan berupa file format PDF dan link github ke LMS tiap individu
- Format Pengumpulan Hasil Pengerjaan

- Format nama repository

OOP_KODEASISTEN_NAMAPENDEK_NIM_MODULX

Contoh :

OOP_ADIS_ADHISTY_1202204087_MODUL1

- Format nama file PDF :

OOP_KODEASISTEN_NAMAPENDEK_NIM_SSMODULX

Contoh :

OOP_ADIS_ADHISTY_1202204087_SSMODUL1



Peraturan Praktikum

- f. Salah penamaan pada file pengerjaan nilai modul akan dipotong sebesar 10%.
- g. Terlambat mengumpulkan file pengerjaan nilai modul akan dipotong sebesar 20%.
- h. Segala alat komunikasi dikumpulkan di loker yang tersedia dalam ruangan.
- i. Jika ada perangkat praktikum yang bermasalah dapat menghubungi asprak yang bertugas.
- j. Segala bentuk kecurangan dan plagiarism akan di proses ke komisi disiplin dan nilai akhir modul menjadi 0.



Plottingan Praktikan

bit.ly/PRAKTIKANOOP2022



Kontak Asisten

bit.ly/ASPRAKOOOP2022



Kontak Laboran

Mas Gredy
0812 1894 6452



Enroll LMS

The screenshot displays the CELOE LMS interface. The top navigation bar is dark red with the CELOE logo on the left, a menu icon, and links for 'Recent', 'Blog', and 'English (en)'. On the right, there is a search icon, a notification bell with a '3' badge, and the user's name 'SALSABILA ZAHRANI AMRIL' next to a profile picture. The left sidebar is dark grey and contains links for 'Dashboard', 'Site home', 'Calendar', 'Private files', and 'My courses'. A red arrow points from the text 'Klik "Course Archive Page"' to a small icon in the 'My courses' section. The main content area is white and features a section titled 'Latest announcements' with a list of recent posts, including dates, times, and authors like 'Admin CELOE' and 'MUHAMMAD BAMBANG HIDAYANTO'. A 'Timeline' section is partially visible at the bottom.

celoe

Recent Blog English (en)

SALSABILA ZAHRANI AMRIL

Dashboard

Site home

Calendar

Private files

My courses

Klik "Course Archive Page"

Latest announcements

26 Sep, 11:39
Admin CELOE
SELF ENROLLMENT LMS MAHASISWA VIA IGRACIAS

4 Aug, 09:51
Admin CELOE
Pengumuman Retensi Penghapusan Mata Kuliah Semester Ganjil 2020/2021 di LMS

10 Jul, 21:04
MUHAMMAD BAMBANG HIDAYANTO
Maintenance Pasca Ujian Akhir Semester (UAS) Semester Genap 2021/2022

8 Jul, 16:33
Admin CELOE
Panduan Mengaktifkan Autentikasi Multifaktor Office 365 Menggunakan SMS

23 Jun, 10:36
Admin CELOE
Maintenance LMS

Older topics ...

Timeline

Enroll LMS

The screenshot displays the CeLOE Learning Management System (LMS) interface. On the left is a dark sidebar with navigation links: Dashboard, Site home, Calendar, Private files, and My courses. The main content area has a red header with the CeLOE logo, navigation links (Recent, Blog, English (en)), a search icon, a notification bell with 3 alerts, and the user name SALSABILA ZAHRANI AMRIL. Below the header, a instruction reads: "Masukan nama course 'praktikum pemrograman orientasi objek'". The page title is "CeLOE - Learning Management System (LMS)" with a breadcrumb "Dashboard / Courses". There are filters for "All categories" and "Sort (none)". A search bar contains the text "PRAKTIKUM PEMROGRAMAN" with a search icon. Below the search bar, a dropdown menu shows "PRAKTIKUM PEMROGRAMAN ORIENTASI OBJEK". A note "Pilih tab 'course'" points to the "Courses" tab in the "My Courses" section. The main area shows four course cards with dates: 01 APR 2021, 26 SEP 2022, 26 SEP 2022, and 26 SEP 2022. Each card has a profile picture of a user.

celoe

Recent Blog English (en)

SALSABILA ZAHRANI AMRIL

Masukan nama course "praktikum pemrograman orientasi objek"

CeLOE - Learning Management System (LMS)

Dashboard / Courses

All categories Sort (none)

PRAKTIKUM PEMROGRAMAN

PRAKTIKUM PEMROGRAMAN ORIENTASI OBJEK

Pilih tab "course"

My Courses Courses

01 APR 2021

26 SEP 2022

26 SEP 2022

26 SEP 2022

Enroll LMS

The screenshot displays the Celoë LMS interface. On the left is a dark sidebar with navigation links: Dashboard, Site home, Calendar, Private files, and My courses. The main header is red and contains the Celoë logo, a menu icon, and links for Recent, Blog, and English (en). On the right of the header are search, notification, and user profile icons for SALSABILA ZAHRANI AMRIL. Below the header, there are filters for 'All categories' and 'Sort (none)', and a search bar containing 'PRAKTIKUM PEMROGRAMA'. The 'Courses' tab is selected, showing a course card for '2223/1 PRAKTIKUM PEMROGRAMAN BERORIENTASI'. The card features a pink diamond-patterned background, a date badge for '26 SEP 2022', and a user profile icon. A handwritten note 'Setelah muncul lalu klik' with an arrow points to the course card. A red back arrow is visible on the right edge of the course card area.

celoe

Recent Blog English (en)

All categories Sort (none) PRAKTIKUM PEMROGRAMA

My Courses Courses

26 SEP 2022

Setelah muncul lalu klik

2223/1
PRAKTIKUM
PEMROGRAMAN
BERORIENTASI

Enroll LMS

The screenshot displays the Celoë LMS interface. The top navigation bar is red and contains the Celoë logo, a menu icon, and links for 'Recent', 'Blog', and 'English (en)'. The user's name 'SALSABILA ZAHRANI AMRIL' is visible in the top right corner. The left sidebar is dark grey and lists navigation options: 'PRAK-231-ISI2A3-SI', 'Dashboard', 'Site home', 'Calendar', 'Private files', and 'My courses'. The main content area is white and features two sections: 'Asisten' and 'Student'. The 'Student' section is highlighted with a grey header and contains an 'Enrolment key' field with a masked key '*****'. A red 'Enrol me' button is positioned below the key field. Handwritten annotations in black ink include 'Masukkan enrollment key' with a curved arrow pointing to the key field, and 'Klik enroll me' with a curved arrow pointing to the 'Enrol me' button. On the right side of the page, there are three red circular buttons: a back arrow, an up arrow, and a share icon.

Enroll LMS

The screenshot displays the CELOE LMS interface. The top navigation bar is red and contains the CELOE logo, a menu icon, and links for 'Recent', 'Blog', and 'English (en)'. On the right side of the header, there is a search icon, a notification bell with a '3' badge, and the user's name 'SALSABILA ZAHRANI AMRIL' next to a profile picture. The left sidebar is dark grey and lists navigation options: 'PRAK-231-ISI2A3-SI', 'Participants', 'Badges', 'Competencies', 'Grades', 'General', 'Topic 1', and 'Topic 2'. The main content area has a white background. At the top, it shows the course title 'PRAKTIKUM PEMROGRAMAN BERORIENTASI OBJEK SI-45' and a breadcrumb trail: 'Dashboard / My courses / LABORATORIUM / FRI / SI SISTEM INFORMASI / 2223/1 / PRAK-231-ISI2A3-SI'. A green success message banner states 'Kamu telah berhasil enroll course' and 'You are enrolled in the course.', with a hand-drawn arrow pointing to the text. Below the banner is a grey 'Announcements' section. Further down, there are three topic cards labeled 'Topic 1', 'Topic 2', and 'Topic 3'. A red circular button with a share icon is located in the bottom right corner of the main content area.

celoe

Recent ▾ Blog ▾ English (en) ▾

SALSABILA ZAHRANI AMRIL

PRAK-231-ISI2A3-SI

Participants

Badges

Competencies

Grades

General

Topic 1

Topic 2

PRAKTIKUM PEMROGRAMAN BERORIENTASI OBJEK SI-45

Dashboard / My courses / LABORATORIUM / FRI / SI SISTEM INFORMASI / 2223/1 / PRAK-231-ISI2A3-SI

Kamu telah berhasil enroll course

You are enrolled in the course.

Announcements

Topic 1

Topic 2

Topic 3

Enroll Key LMS



Diberikan hari Kamis, 13
Oktober 2022 12.00 WIB

Waktu Enroll LMS



Kamis, 13 Oktober 2022 12.00 WIB
sampai
Jum'at, 14 Oktober 2022 12.00 WIB

GRUP PRAKTIKAN-ASPRAK

Deadline Pembuatan Grup Praktikum

8 Oktober 2022

12.00 WIB

FORMAT: KODE ASISTEN-KELAS



SANKSI

- Keterlambatan dalam enroll, nilai modul 1 menjadi nol. Dan dapat enroll kembali pada modul 2
- Keterlambatan pembuatan grup, nilai satu grup dikurangi sesuai ketentuan.



Any Question?



Thank You!

EAD Laboratory 2022

