
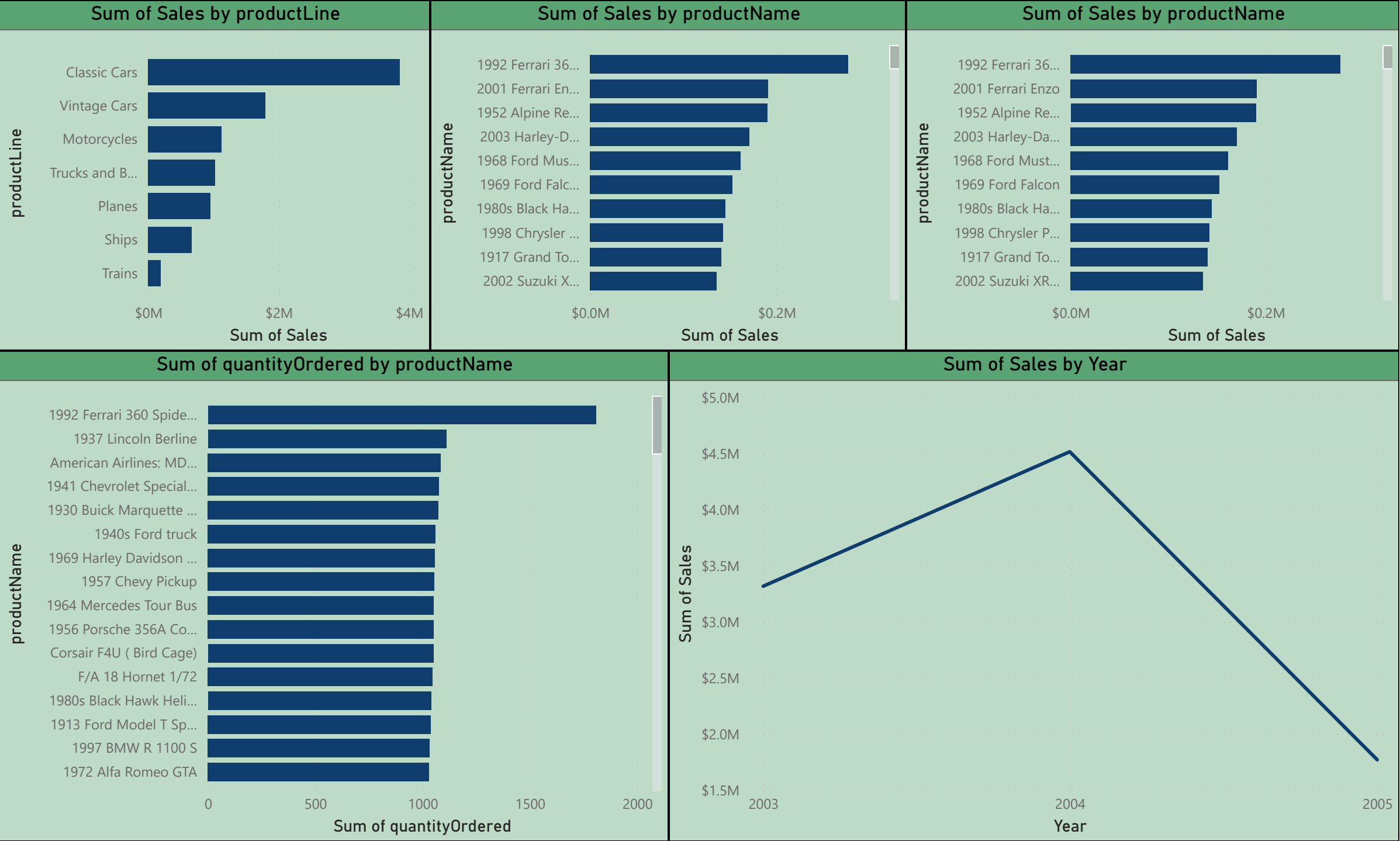


## Sum of Sales by productName





Sum of quantityOrdered by productName

productName

1992 Ferrari 360 Spide...	1800
1937 Lincoln Berline	1100
American Airlines: MD...	1050
1941 Chevrolet Special...	1050
1930 Buick Marquette ...	1050
1940s Ford truck	1050
1969 Harley Davidson ...	1050
1957 Chevy Pickup	1050
1964 Mercedes Tour Bus	1050
1956 Porsche 356A Co...	1050
Corsair F4U ( Bird Cage)	1050
F/A 18 Hornet 1/72	1050
1980s Black Hawk Heli...	1050
1913 Ford Model T Sp...	1050
1997 BMW R 1100 S	1050
1972 Alfa Romeo GTA	1050

Sum of quantityOrdered

Sum of Sales by Year

Sum of Sales

Year

2003	\$3.3M
2004	\$4.5M
2005	\$1.8M

Key influencers    Top segments



What influences Sales to 

Increase

 ?

When...  
.....the average of Sales increases by

productDescription is  
Turnable front wheels;  
steering function; detailed  
interior; detailed engine;  
opening hood; opening  
trunk; opening doors; and  
detailed chassis.

\$3.05K

productDescription is  
Model features, official  
Harley Davidson logos and  
insignias, detachable rear  
wheelie bar, heavy diecast  
metal with resin parts,  
authentic multi-color  
tampon-printed graphics,  
separate engine drive belts,  
free-turning front fork,  
rotating tires and rear  
racing slick, certificate of  
authenticity, detailed

\$2.92K



Ask a question about your data



Try one of these to get started

top statuses by sales 2003

top statuses by sales 2004

Show all suggestions

productLine



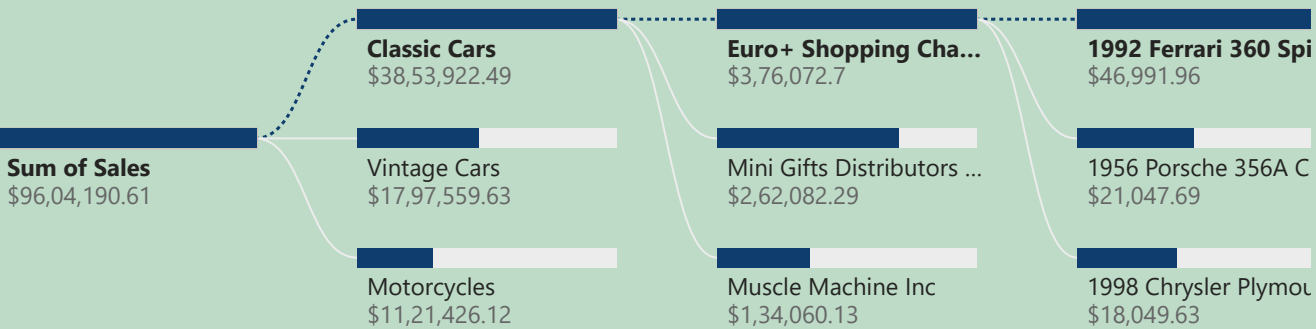
Classic Cars

customerName



Euro+ Shopping Chan...

productName



Sum of Sales by orderDate

