

TRIP ANALYSIS

Sum of passenger_count

146K

Sum of trip_distance

348.93K

Count of PULocationID

103.72...

Sum of Surge Fee

205.38K

Pickup Time

All

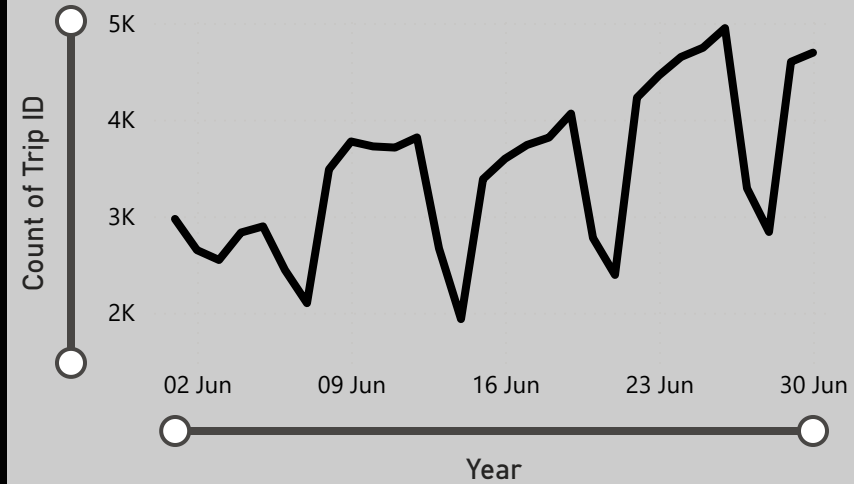
Year, Quarter...

All

City

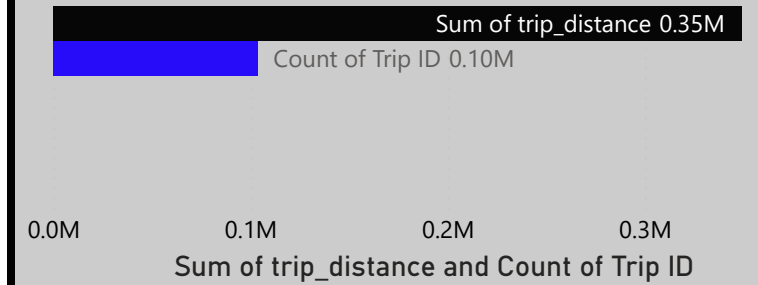
All

Count of Trip ID by Year, Month and Day

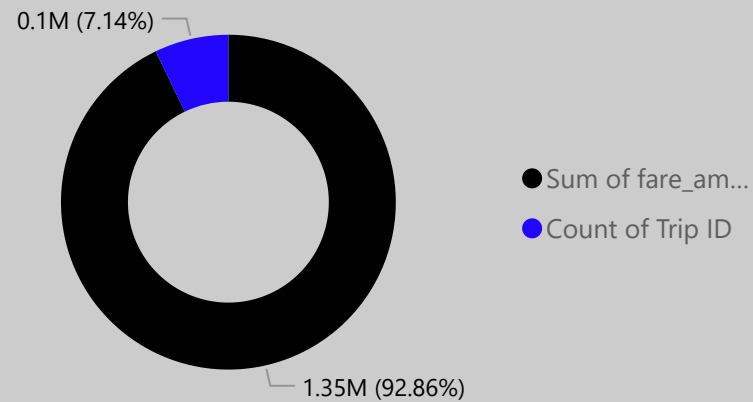


Sum of trip_distance and Count of Trip ID

● Sum of trip_distance ● Count of Trip ID



Sum of fare_amount and Count of Trip ID



Count of Trip ID and Sum of trip_distance

● Count of Trip ID ● Sum of trip_distance

