



HR HC ANALYSIS DASHBOARD



1000

Male%

48.5%

Female%

51.5%

Hire Date

30-04-1993

25-12-2022

Department

- ☐ Accounting
- ☐ Engineering
- ☐ Finance
- ☐ Human Resources

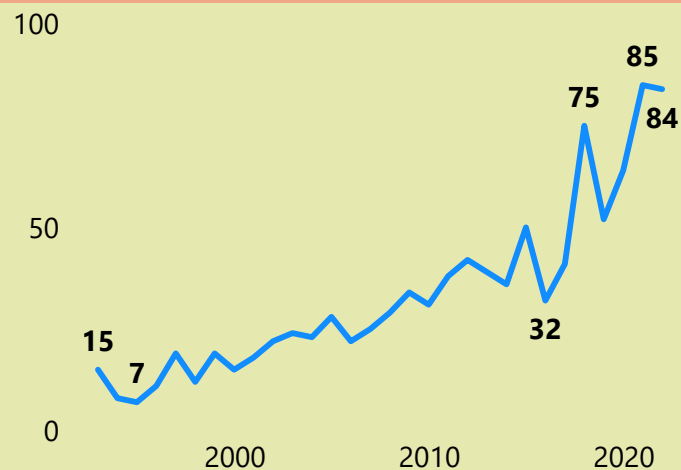
Country

- ☐ Brazil
- ☐ China
- ☐ United States

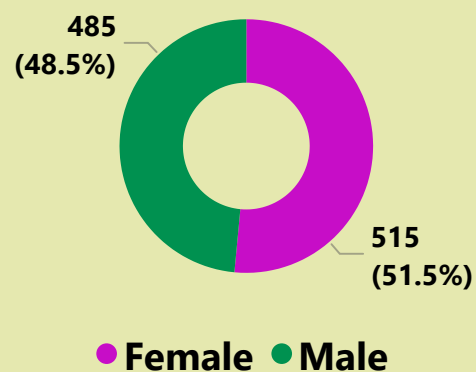
Job Title

- ☐ Account Representative
- ☐ Analyst
- ☐ Analyst II

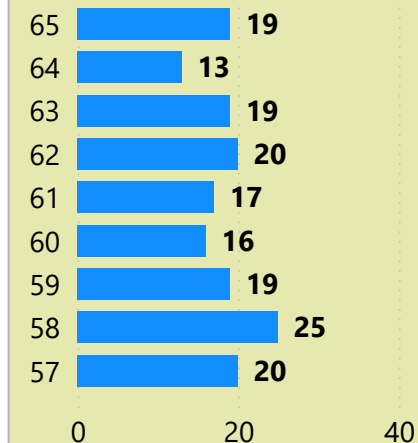
Employee Head Count Volume Trend



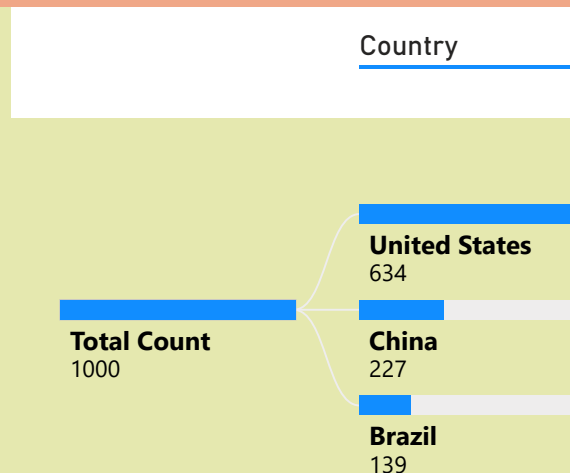
Employee Headcount by Gender



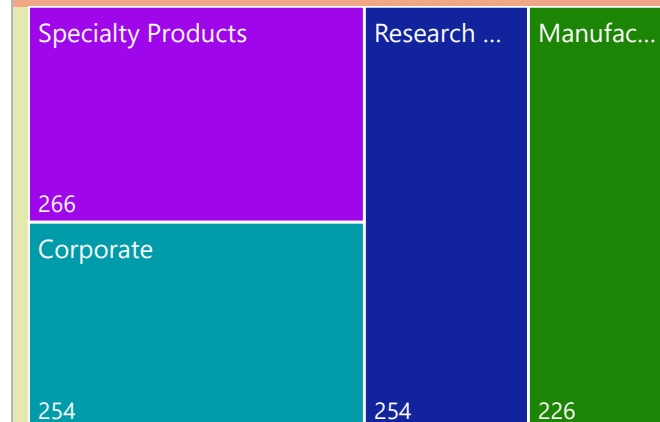
Employee Headcount by Age Group



Employee Head Count by Country



Employee Head Count by Business Unit



Employee Head Count by Job Title

