

OUTPUT FILE:

ADDING FIRST DEAL:

Deals Management Finance Department

Add New Deal

Client Name

Project Name

Project Manager

Project Cost

[Save](#) [Go to Finance Department](#)

Deal Id	Client Name	Project Name	Project Manager	Project Cost	DELETE
---------	-------------	--------------	-----------------	--------------	--------

Deals Management Finance Department

Add New Deal


Client Name

Project Name

Project Manager

Project Cost

[Save](#) [Go to Finance Department](#)

Deal Id	Client Name	Project Name	Project Manager	Project Cost	DELETE
0	Ritik Asthana	Budget Control	Shweta Tiwari	1234.6	

ADDING SECOND DEAL:

Deals

127.0.0.1:49838/index.html

Deals Management Finance Department

Add New Deal

Client Name

Preeti Singh

Project Name

Vaccine System

Project Manager


Bob Jonson

Project Cost

1257.3

Save

Go to Finance Department

Deal Id	Client Name	Project Name	Project Manager	Project Cost	DELETE
0	Ritik Asthana	Budget Control	Shweta Tiwari	1234.6	

Add New Deal

Client Name

Project Name

Project Manager

Project Cost

Save

Go to Finance Department

Deal Id	Client Name	Project Name	Project Manager	Project Cost	DELETE
0	Ritik Asthana	Budget Control	Shweta Tiwari	1234.6	
1	Preeti Singh	Vaccine System	Bob Jonson	1257.3	

ADDING THIRD DEAL

Deals

127.0.0.1:49838/index.html

Deals Management Finance Department

Add New Deal

Client Name

Rajat Singh

Project Name

SQL system

Project Manager

Monika Tiwari

Project Cost

6531.0

Save

Go to Finance Department

Deal Id	Client Name	Project Name	Project Manager	Project Cost	DELETE
0	Ritik Asthana	Budget Control	Shweta Tiwari	1234.6	
1	Preeti Singh	Vaccine System	Bob Jonson	1257.3	

Add New Deal

Client Name

Project Name

Project Manager

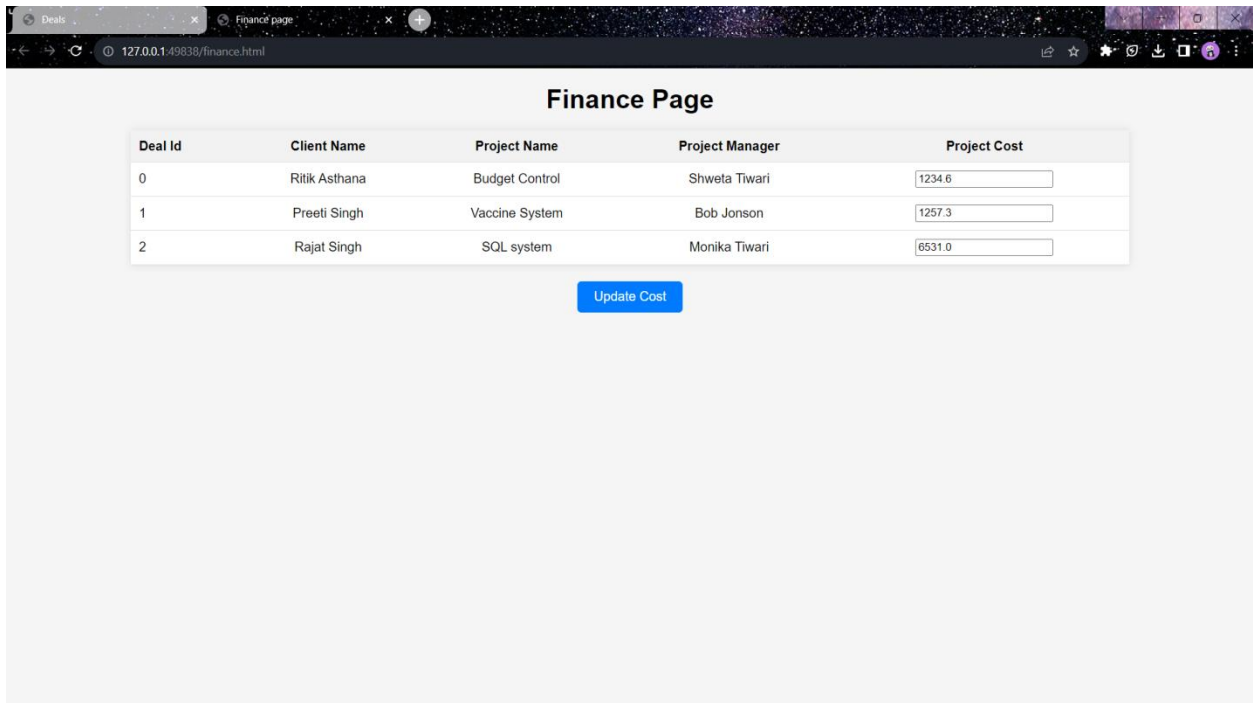
Project Cost

Save

Go to Finance Department

Deal Id	Client Name	Project Name	Project Manager	Project Cost	DELETE
0	Ritik Asthana	Budget Control	Shweta Tiwari	1234.6	
1	Preeti Singh	Vaccine System	Bob Jonson	1257.3	
2	Rajat Singh	SQL system	Monika Tiwari	6531.0	

When click on GOTO FINANCE DEPARTMENT BUTTON

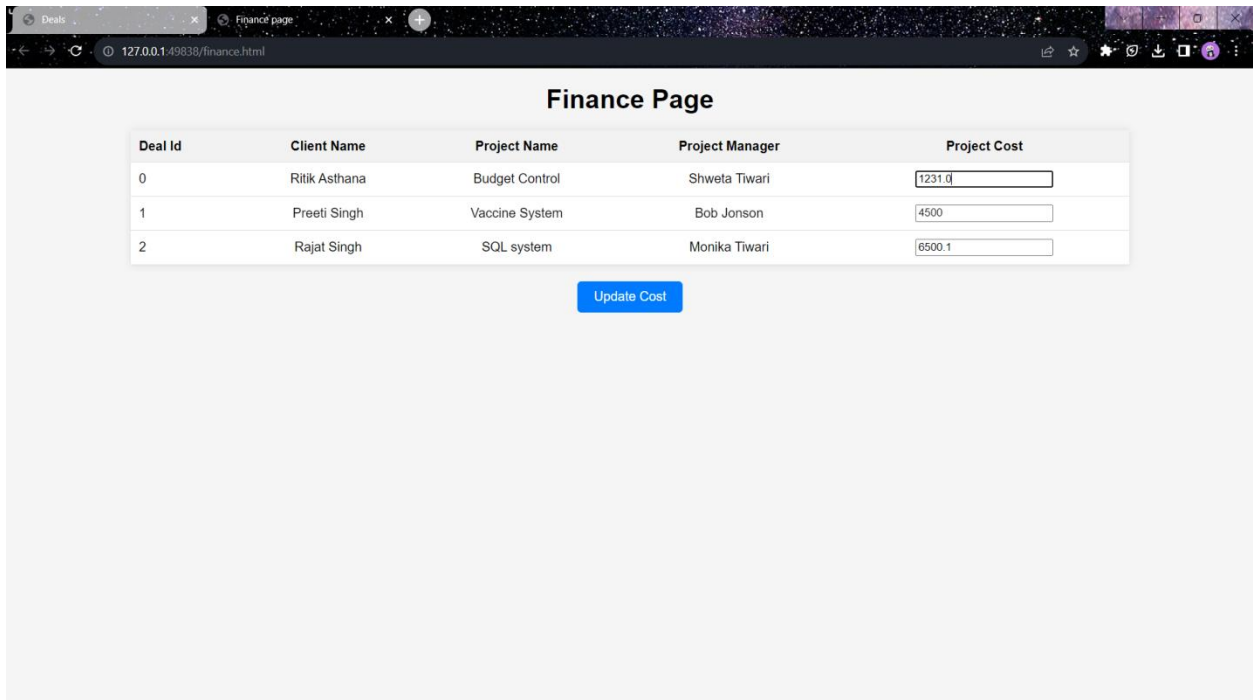


The screenshot shows a web browser window with the address bar displaying "127.0.0.1:49838/finance.html". The page title is "Finance Page". Below the title is a table with the following columns: Deal Id, Client Name, Project Name, Project Manager, and Project Cost. The table contains three rows of data. Below the table is a blue button labeled "Update Cost".

Deal Id	Client Name	Project Name	Project Manager	Project Cost
0	Ritik Asthana	Budget Control	Shweta Tiwari	1234.6
1	Preeti Singh	Vaccine System	Bob Jonson	1257.3
2	Rajat Singh	SQL system	Monika Tiwari	6531.0

Update Cost

UPDATING COST:



The screenshot shows the same web browser window as before, but the "Project Cost" column now has input fields for each row, indicating that the costs are being updated. The values in the input fields are 1231.0, 4500, and 6500.1. The "Update Cost" button remains below the table.

Deal Id	Client Name	Project Name	Project Manager	Project Cost
0	Ritik Asthana	Budget Control	Shweta Tiwari	1231.0
1	Preeti Singh	Vaccine System	Bob Jonson	4500
2	Rajat Singh	SQL system	Monika Tiwari	6500.1

Update Cost

Cost updated successfully:

The screenshot shows a web browser window with two tabs: 'Deals' and 'Finance page'. The address bar shows '127.0.0.1:49838/finance.html'. A modal dialog box is open in the center, displaying the message '127.0.0.1:49838 says cost updated' and an 'OK' button. Below the dialog is a table with the following data:

Deal Id	Client Name			Project Cost
0	Ritik Asthana	Budget Control	Shweta Tiwari	<input type="text" value="1231.0"/>
1	Preeti Singh	Vaccine System	Bob Jonson	<input type="text" value="4500"/>
2	Rajat Singh	SQL system	Monika Tiwari	<input type="text" value="6500.1"/>

Below the table is a blue button labeled 'Update Cost'.

Deletion of third deal:

The screenshot shows a web browser window with two tabs: 'Deals' and 'Finance page'. The address bar shows '127.0.0.1:49838/index.html?'. The main content area has a yellow background. At the top, there is a section titled 'Add New Deal' with a dark gray background. It contains four input fields labeled 'Client Name', 'Project Name', 'Project Manager', and 'Project Cost'. Below these fields are two buttons: 'Save' (blue) and 'Go to Finance Department' (red). Below the form is a table with the following data:

Deal Id	Client Name	Project Name	Project Manager	Project Cost	DELETE
0	Ritik Asthana	Budget Control	Shweta Tiwari	1231.0	
1	Preeti Singh	Vaccine System	Bob Jonson	4500	
2	Rajat Singh	SQL system	Monika Tiwari	6500.1	

Deals

Finance page

127.0.0.1:49838/index.html?

127.0.0.1:49838 says

Confirm deletion{"dealId":"2","client_name":"Rajat Singh","project_name":"SQL system","project_manager":"Monika Tiwari","project_cost":"6500.1"}

OKCancel

Add New Deal

Client Name

Project Name

Project Manager

Project Cost

SaveGo to Finance Department

Deal Id	Client Name	Project Name	Project Manager	Project Cost	DELETE
0	Ritik Asthana	Budget Control	Shweta Tiwari	1231.0	
1	Preeti Singh	Vaccine System	Bob Jonson	4500	
2	Rajat Singh	SQL system	Monika Tiwari	6500.1	

Deals

Finance page

127.0.0.1:49838/index.html?

Deals Management Finance Department

Add New Deal

Client Name

Project Name

Project Manager

Project Cost

SaveGo to Finance Department

Deal Id	Client Name	Project Name	Project Manager	Project Cost	DELETE
0	Ritik Asthana	Budget Control	Shweta Tiwari	1231.0	
1	Preeti Singh	Vaccine System	Bob Jonson	4500	