

Central

East

South

West

Superstore Sales Dashboard

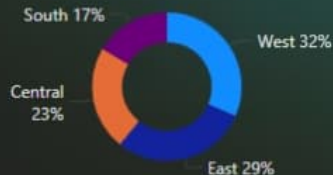
Sum of Sales by Segment



Sum of Sales by Payment Mode



Sum of Sales by Region



sales

1M

Avg Delivery days

10

Profit

160K

Quantity

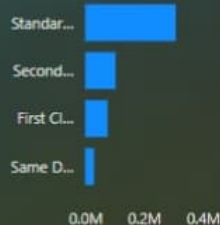
21K

Sales by Month

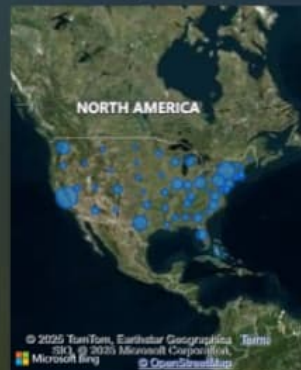
Year ● 2019 ● 2020



Sales by Ship Mode



Sum of Sales and Sum of Profit by State



Sales Profit by Month

Year ● 2019 ● 2020



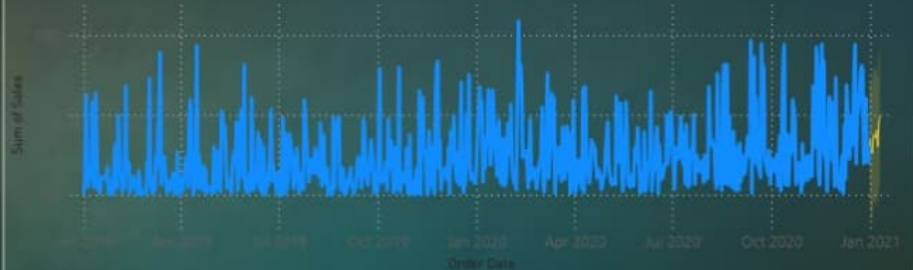
Sales by Sub-Category



Sales by Category



Forecasting of Sales by Order Date



Sum of Sales by State

